**Public Document Pack** 

#### To: Members of the Cabinet

## Notice of a Meeting of the Cabinet

Tuesday, 20 December 2011 at 2.00 pm

County Hall, Oxford, OX1 1ND

Joana Simons

Joanna Simons Chief Executive

December 2011

Contact Officer:

**Sue Whitehead** Tel: (01865) 810262; E-Mail: sue.whitehead@oxfordshire.gov.uk

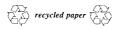
#### Councillors

Keith R. Mitchell CBE	-	Leader of the Council
David Robertson	-	Deputy Leader of the Council
Arash Fatemian	-	Cabinet Member for Adult Services
Louise Chapman	-	Cabinet Member for Children, Education & Families
Jim Couchman	-	Cabinet Member for Finance & Property
Lorraine Lindsay-Gale	-	Cabinet Member for Growth & Infrastructure
Kieron Mallon	-	Cabinet Member for Police & Policy Co-ordination
Mrs J. Heathcoat	-	Cabinet Member for Safer & Stronger Communities
Melinda Tilley	-	Cabinet Member for Schools Improvement
Rodney Rose	-	Cabinet Member for Transport

Membership

The Agenda is attached. Decisions taken at the meeting will become effective at the end of the working day on Friday 30 December 2011 unless called in by that date for review by the appropriate Scrutiny Committee. Copies of this Notice, Agenda and supporting papers are circulated to all Members of the County Council.

Date of next meeting: 17 January 2012



### **Declarations of Interest**

This note briefly summarises the position on interests which you must declare at the meeting. Please refer to the Members' Code of Conduct in Part 9.1 of the Constitution for a fuller description.

#### The duty to declare ...

You must always declare any "personal interest" in a matter under consideration, i.e. where the matter affects (either positively or negatively):

- (i) any of the financial and other interests which you are required to notify for inclusion in the statutory Register of Members' Interests; or
- (ii) your own well-being or financial position or that of any member of your family or any person with whom you have a close association more than it would affect other people in the County.

#### Whose interests are included ...

"Member of your family" in (ii) above includes spouses and partners and other relatives' spouses and partners, and extends to the employment and investment interests of relatives and friends and their involvement in other bodies of various descriptions. For a full list of what "relative" covers, please see the Code of Conduct.

#### When and what to declare ...

The best time to make any declaration is under the agenda item "Declarations of Interest". Under the Code you must declare not later than at the start of the item concerned or (if different) as soon as the interest "becomes apparent".

In making a declaration you must state the nature of the interest.

#### Taking part if you have an interest ...

Having made a declaration you may still take part in the debate and vote on the matter unless your personal interest is also a "prejudicial" interest.

#### "Prejudicial" interests ...

A prejudicial interest is one which a member of the public knowing the relevant facts would think so significant as to be likely to affect your judgment of the public interest.

#### What to do if your interest is prejudicial ...

If you have a prejudicial interest in any matter under consideration, you may remain in the room but only for the purpose of making representations, answering questions or giving evidence relating to the matter under consideration, provided that the public are also allowed to attend the meeting for the same purpose, whether under a statutory right or otherwise.

#### Exceptions ...

There are a few circumstances where you may regard yourself as not having a prejudicial interest or may participate even though you may have one. These, together with other rules about participation in the case of a prejudicial interest, are set out in paragraphs 10 - 12 of the Code.

#### Seeking Advice ...

It is your responsibility to decide whether any of these provisions apply to you in particular circumstances, but you may wish to seek the advice of the Monitoring Officer before the meeting.

If you have any special requirements (such as a large print version of these papers or special access facilities) please contact the officer named on the front page, but please give as much notice as possible before the meeting.

## AGENDA

### 1. Apologies for Absence

## 2. Declarations of Interest

- guidance note opposite

#### **3. Minutes** (Pages 1 - 6)

To confirm the minutes of the meetings held on 15 November and 12 December 2011 (CA3a (attached) and 3b(to be circulated separately)) and to receive any information from them.

#### 4. Questions from County Councillors

Any county councillor may, by giving notice to the Proper Officer by 9 am two working day before the meeting, ask a question on any matter in respect of the Cabinet's delegated powers.

The number of questions which may be asked by any councillor at any one meeting is limited to two (or one question with notice and a supplementary question at the meeting) and the time for questions will be limited to 30 minutes in total. As with questions at Council, any questions which remain unanswered at the end of this item will receive a written response.

Questions submitted prior to the agenda being despatched are shown below and will be the subject of a response from the appropriate Cabinet Member or such other councillor or officer as is determined by the Cabinet Member, and shall not be the subject of further debate at this meeting. Questions received after the despatch of the agenda, but before the deadline, will be shown on the Schedule of Addenda circulated at the meeting, together with any written response which is available at that time.

## 5. Petitions and Public Address (Pages 7 - 8)

### 6. 2011/12 Financial Monitoring & Business Strategy Delivery Report -October 2011 (Pages 9 - 56)

Cabinet Member: Finance & Property Forward Plan Ref: 2011/141 Contact: Kathy Wilcox, Principal Financial Manager Tel: (01865) 323981

Report by Assistant Chief Executive & Chief Finance Officer (CA6).

This report focuses on the delivery of the Directorate Business Strategies which were



agreed as part of the Service and Resource Planning Process for 2011/12 – 2015/16. These form part of the forecast position for each Directorate. Parts 1 and 2 include projections for revenue, reserves and balances as at the end of October 2011. The Capital monitoring is included at Part 3.

#### Cabinet is RECOMMENDED to:

- (a) note the report and approve the virements as set out in Annex 2a and agree the return to balances as set out in Annex 2e;
- (b) Agree the Children's Act loan write off as set out in paragraph 44;
- (c) Agree the creation of the Children, Education and Families reserves as set out in paragraphs 50 to 52;
- (d) Approve the change to the Capital Programme as set out in annex 9c.

# 7. Business Strategy and Service & Resource Planning Report for 2012/13 - 2016/17 - December 2011 (Pages 57 - 356)

Cabinet Member: Finance & Property Forward Plan Ref: 2011/142 Contact: Lorna Baxter, Assistant Head of Finance (Corporate Finance) Tel: (01865) 323971

Report by Assistant Chief Executive & Chief Finance Officer (CA7).

This is one in a series of reports on the Service and Resource Planning process for 2012/13 to 2016/17, providing councillors with information on budget issues for 2012/13 and the medium term. The report includes updated Directorate Business Strategies, along with a summary of the changes to the pressures and savings contained therein. It also provides an update on Government consultations and announcements; sets out the review of charges and provides a draft Capital Strategy, Corporate Asset Management Plan and Transport Asset Management Plan.

#### Cabinet is RECOMMENDED to:

- (a) note the report and that an addenda will be produced following the publication of the Draft Local Government Finance Settlement;
- (b) consider the revised Business Strategies (Annex 3) and the changes to the pressures and savings (Annex 2) in forming their budget proposals in January 2012;
- (c) consider, in forming their budget proposals, the implications in 2013/14 of accepting the Council Tax Freeze Grant in 2012/13;
- (d) agree that funding from the New Homes Bonus will be made available for capital as part of the Rolling Fund, noting that the allocation for 2012/13 is £1.068m;
- (e) in relation to the review of charges:
  - (1) Note those charges prescribed by legislation;
  - (2) Approve those charges where there is local discretion as set out in Annex 6 noting that some of those charges will commence before April 2012; and
- (f) agree the capital prioritisation assessment set out in Annex 8b.

#### 8. Director of Public Health Annual Report (Pages 357 - 394)

Cabinet Member: Leader Forward Plan Ref: 2011/204 Contact: Jonathan McWilliam, Director of Public Health Tel: (01865) 336708

Report by Director of Public Health (CA8).

## Cabinet requested to recommend the Council to receive the report and note its recommendations.

#### EXEMPT INFORMATION

It is **RECOMMENDED** that the public be excluded for the duration of item 9 (since it is likely that if they were present during that item there would be disclosure of exempt information as defined in Part I of Schedule 12A to the Local Government Act 1972 (as amended) and specified below in relation to that item and since it is considered that, in all the circumstances of the case, the public interest in maintaining the exemption outweighs the public interest in disclosing the information on the grounds set out in that item.

THE REPORT RELATING TO THE EXEMPT ITEM HAS NOT BEEN MADE PUBLIC AND SHOULD BE REGARDED AS STRICTLY PRIVATE TO MEMBERS AND OFFICERS ENTITLED TO RECEIVE IT.

# 9. Development in the Oxfordshire Care Partnership Agreement (Pages 395 - 426)

Cabinet Member: Adult Services Forward Plan Ref: 2010/216 Contact: Laurence Dowden, Service Manager, Major Projects Tel: (01865) 323685

Report by Director for Social & Community Services (CA9).

To seek approval to the principles for developing the Partnership Agreement with the Oxfordshire Care Partnership and specific service developments to achieve service and financial objectives of the Council and the Oxfordshire Care Partnership (OCP).

The information in this case is exempt in that it falls within the following prescribed categories:

3. Information relating to the financial or business affairs of any particular person (including the authority holding that information)

and it is considered that, in all the circumstances of the case, the public interest in maintaining the exemption outweighs the public interest in disclosing the information, in that otherwise commercially sensitive information would be disclosed to the detriment of the companies involved.

#### Cabinet is **RECOMMENDED** to

- (a) Note the negotiations underway to achieve savings via planned development of care homes, reduction in block beds, increased rental income, replacement of residential beds with extra care housing, retention of Lake House and Glebe House within the contract, providing continuing care beds through the OCP contract and further ad hoc block bed reductions;
- (b) Note that there will be a special meeting of that Scrutiny Committee in early January to enable them to consider the proposals;
- (c) Endorse the proposals for overall service redevelopments and the recommended changes to the OCP contract;
- (d) Agree to the sale of the freeholds of 5 Phase 1 new build sites proposal to OCP for a capital receipt in order to achieve flexible reduction of the block contract subject to conclusion of ongoing negotiations;
- (e) Delegate authority to the Director of Social and Community Service to sign off the changes to the OCP contract and the revised financial model with advice from the Chief Finance Officer and cabinet members for Finance and Property and Adult Services following a consultation with the Adult Services Scrutiny Committee in January 2012.

# **10. Hampshire and Oxfordshire County Council ICT Partnership** (Pages 427 - 430)

*Cabinet Member:* Deputy Leader *Forward Plan Ref:* 2011/184 *Contact:* Graham Shaw, Head of ICT Business Delivery Tel: 07939069084

Report by Director for Environment & Economy (CA10).

CT managers from Oxfordshire and Hampshire have explored opportunities for a closer tactical working relationship between the two ICT functions to mutual advantage. The conclusion is that a formal Partnership Agreement on ICT between the two ICT Services is being recommended to both Councils

The Partnership Agreement is allowed for under Section 101(5) Local Government Act 1972.

Under the agreement a Joint Board will be established to manage and develop the working relationship. The agreement is constituted as a framework allowing for further service operations to be added by mutual agreement.

The first service area under consideration is SAP Applications Support from Hampshire to Oxfordshire.

It is proposed that the Partnership Agreement will commence on 1 February 2012.

Oxfordshire's current contract for SAP Application Support expires in October 2012. SAP Support through the Partnership will commence at a mutually beneficial time and based on concluding a satisfactory agreement with the existing supplier.

Transferring support in this way will enable Oxfordshire to realise savings in excess of £1 Millions by 2015 and avoid a costly new procurement exercise.

Cabinet is asked to decide on whether this Partnership Agreement should proceed.

#### Cabinet is RECOMMENDED: to:

- (a) agree the establishment of a Joint ICT Partnership between the Oxfordshire County Council and Hampshire County Council ICT Services;
- (b) agree the first area of partnership collaboration to be the provision of SAP Support to Oxfordshire;
- (c) agree that the Cabinet portfolio holder for ICT has responsibility for approval of other potential areas of collaboration, that have material or significant impact,
- (d) delegate responsibility for agreement to the finalised Partnership agreement to the Cabinet Portfolio Holder for ICT

# 11. Corporate Plan Performance and Risk Management Report for the 2nd Quarter 2011 (Pages 431 - 440)

*Cabinet Member:* Deputy Leader *Forward Plan Ref:* 2011/143 *Contact:* Alexandra Bailey, Corporate Performance and Review Manager Tel: (01865) 816384

Report by County Council Management Team (CA11).

Quarterly Performance Monitoring report.

#### **12.** Forward Plan and Future Business (Pages 441 - 442)

*Cabinet Member: All Contact Officer: Sue Whitehead, Committee Services Manager (01865 810262)* 

The Cabinet Procedure Rules provide that the business of each meeting at the Cabinet is to include "updating of the Forward Plan and proposals for business to be conducted at the following meeting". Items from the Forward Plan for the immediately forthcoming meetings of the Cabinet appear in the Schedule at **CA12**. This includes any updated information relating to the business for those meetings that has already been identified for inclusion in the next Forward Plan update.

The Schedule is for noting, but Cabinet Members may also wish to take this opportunity to identify any further changes they would wish to be incorporated in the next Forward Plan update.

The Cabinet is RECOMMENDED to note the items currently identified for forthcoming meetings.



## Agenda Item 3

## CABINET

**MINUTES** of the meeting held on Tuesday, 15 November 2011 commencing at 2.00 pm and finishing at 2.42 pm

#### Present:

Voting Members:	Councillor Keith R. Mitchell CBE – in the Chair Councillor David Robertson (Deputy Chairman) Councillor Arash Fatemian Councillor Louise Chapman Councillor Jim Couchman Councillor Lorraine Lindsay-Gale Councillor Kieron Mallon Councillor Mrs J. Heathcoat
	Councillor Melinda Tilley

## Other Members in Attendance:

#### Officers:

Whole of meeting	Joanna Simons (Chief Executive) Sue Whitehead (Chief Executive's Office)
Part of meeting	
Item	Name
6	K. Wilcox (Corporate Finance)
7	L. Baxter (Corporate Finance)
8	S. Howell, Deputy Director Highways & Transport; J. Disley (Environment & Economy)
9	J. Leivers Interim Director for Children, Education and Families
10	B. Chillman (Children, Education & Families)

The Committee considered the matters, reports and recommendations contained or referred to in the agenda for the meeting, together with a schedule of addenda tabled at the meeting, and decided as set out below. Except insofar as otherwise specified, the reasons for the decisions are contained in the agenda, reports and schedule, copies of which are attached to the signed Minutes.

#### 126/11 APOLOGIES FOR ABSENCE

(Agenda Item. 1)

Apologies were received from Councillor Rodney Rose.

#### **127/11 MINUTES**

(Agenda Item. 3)

The minutes of the meeting held on 18 October 2011 were approved and signed.

#### **128/11 QUESTIONS FROM COUNTY COUNCILLORS**

(Agenda Item. 4)

Councillor Alan Armitage had given notice of the following question to the Cabinet Member for Finance & Property.

"In the light of the following:

1. My comments to the last cabinet meeting (ref, minutes item CA3 122/11 pages 8 and 9 of the present agenda)

2. Comments of the Deputy Leader and other councillors during the county council meeting on 1 November (minutes not yet published)

3. Recommendations of the Strategy and Partnerships Scrutiny Committee of 8 November (not yet published)

"Will the cabinet member agree to issue the tender for Property & Facilities Procurement with the School Meals Service as a separate item, so that a decision can be made at a later date as to whether or not to include that service in the new contract?"

Councillor Couchman replied:

"During the debate at Council 1st November 2011, I committed the three potential bidders for the Property & Facilities Procurement to submit their bids on two bases (a) with Food with Thought included in the Contract and (b) with Food with Thought excluded from the Contract. The final decision as to whether Food with Thought is included in the Contract will be taken by Cabinet when it approves the preferred bidder probably at its meeting on 13th March 2012."

Councillor Roz Smith had given notice of the following question to the Leader (in the absence of Councillor Rose, Cabinet Member for Transport)

"When will the proposed temporary closure of the right hand turn from the A40 into Collinwood Road, Risinghurst take place?"

Councillor Mitchell replied:

"The closure will be in place in January. I do not think it is wise to have the closure in place during the Christmas period firstly because it isn't representative of normal traffic and secondly because the costs of carrying out any maintenance to signs and barriers will be higher.

On behalf of Cllr Rose I apologise that this matter has dragged on but I can confirm that he is personally committed to this trial and wishes to see it in place as soon as possible."

#### 129/11 PETITIONS AND PUBLIC ADDRESS

(Agenda Item. 5)

The following requests to address the meeting had been agreed:

Item 6 - Councillor Alan Armitage, Shadow Cabinet Member for Finance & Property;

Item 8 - Councillor David Turner, Shadow cabinet Member for Transport;

Item 10 – Councillor Ian Hudspeth, local member;

Item 11 – Councillor Jean Fooks, Opposition Deputy Leader.

## 130/11 2011/12 FINANCIAL MONITORING & BUSINESS STRATEGY DELIVERY REPORT - SEPTEMBER 2011

(Agenda Item. 6)

Cabinet considered a report that set out the financial monitoring and business strategy delivery position covering the period to the end of September 2011. The report focused on the delivery of the Directorate Business Strategies which were agreed as part of the Service and Resource Planning Process for 2011/12 - 2015/16.

Councillor Alan Armitage, Shadow Cabinet Member for Finance & Property referred to the increase in the charge for disabled parking permits which he felt was not justified. The report did not state if administration charges were included in the report. Councillor Mitchell undertook to provide a written response on the costs of administering the permit scheme.

#### **RESOLVED**: to:

- (a) note the report and approve the virements as set out in Annex 2a;
- (b) approve the change to the Capital Programme as set out in annex 9c;
- (c) agree the bad debt write off as set out in paragraph 40; and
- (d) approve the proposed charge of £10 for the issuing of each Disabled Parking Permit as set out in Part 4 to be effective from 1 January 2012.

#### 131/11 TREASURY MANAGEMENT MID TERM REVIEW

(Agenda Item. 7)

Cabinet considered a report that set out the Treasury Management activity undertaken in the first half of the financial year in compliance with the CIPFA Code of Practice. The report included Debt and Investment activity, an update on Prudential Indicators, changes in Strategy, any Breaches of approved Strategy and a forecast of interest receivable and payable in the financial year. The Cabinet Member for Finance & Property in introducing the report thanked the Treasury Management Team for all their efforts during a difficult financial period.

RESOLVED: to note the report, and to RECOMMEND Council to note the Council's Mid Term Treasury Management Review 2011/12.

#### 132/11 OXFORDSHIRE CONCESSIONARY FARES SCHEME

(Agenda Item. 8)

On 1 April 2011 Oxfordshire County Council took on the responsibility for administering the National Concessionary Fares scheme from the five Oxfordshire District Councils. In January 2011 Cabinet agreed the proposals for the 2011/2012 financial year and asked that a further report be submitted in time for decisions to be made for the 2012/2013 financial year and to report back on experience in running the scheme in the current year. Cabinet considered a report that dealt with the reimbursement of bus companies and the formal conditions of concessionary pass usage from the start of the 2012/2013 financial year.

Councillor David Turner, Shadow Cabinet Member for Transport, raised a number of detailed queries on the information contained in the report which were dealt with during the discussion.

During discussion Cabinet welcomed the report and in particular the retention of the 9.00 am start time for the use of the concessionary pass.

#### **RESOLVED**: to:

- (a) Retain the 09.00 start time for the use of Concessionary Passes on Monday to Friday.
- (b) Introduce a later cut off time of 24.00 Monday to Friday for the acceptance of Concessionary Passes.
- (c) retain the use of Concessionary Passes on Dial-a-Ride services for 2012/13, for review once the new Community Transport Strategy has been adopted.
- (d) Give the Deputy Director, Highways and Transport, in consultation with the Cabinet Member for Transport, delegated authority to:
  - i negotiate the most cost effective reimbursement scheme with the operators of commercial bus services;
  - ii negotiate the most appropriate solution for reimbursement with operators of subsidised services, including Dial-a-Ride and Community Transport services, including considering the effect of the Council issuing tenders for subsidised bus services without any separate concessionary fare reimbursement.

#### 133/11 PROGRESS REPORT ON CLA AND LEAVING CARE

(Agenda Item. 9)

Cabinet considered one of a regular series of reports that came to Cabinet on its role as legal "Corporate Parent" to the Children and Young People Looked After by the Council, and those Leaving Care to live independently.

During discussion Cabinet welcomed the improvement in exam results set out on page 20.

**RESOLVED**: to note the report.

#### 134/11 WOODSTOCK PRIMARY SCHOOL

(Agenda Item. 10)

Cabinet considered a report on the outcome of consultation, on proposals to expand Woodstock CE Primary School by increasing the school admission number (at F1 entry) from 30 to 45 with effect from 1 September 2013.

Councillor Ian Hudspeth, as a local member spoke in support of the proposals.

Note: As set out under Rule 17(a) of the Scrutiny Procedure Rules, this decision was exempt from Call-In as it was deemed urgent and any delay would have seriously prejudiced the Council's interests, in that the Cabinet's role would be negated by referral to the Schools' Adjudicator if the decision was not taken within two months of the end of the Statutory Notice, in this case being 5 October 2011.

#### **RESOLVED**: to:

- (a) consider the representations made in response to the statutory closure notice with particular reference to the issues detailed in paragraphs 12-20 and the Statutory Guidance; and
- (b) approve the permanent expansion of Woodstock CE Primary School with effect from 1 September 2013.

#### 135/11 ESTABLISHMENT REVIEW - NOVEMBER 2011

(Agenda Item. 11)

Cabinet considered a report that gave an update on activity since the implementation of the Establishment Review and associated Recruitment Approval process on 1 August 2005. Details of the agreed establishment figure at 30 September 2011 in terms of Full Time Equivalents was provided, together with the detailed staffing position at 30 September 2011. The report also contained information on grant funded posts and those vacancies which are being covered by agency staff and at what cost.

Councillor Jean Fooks, Opposition Deputy Leader, queried how successful the Council had been in seeking redeployment of staff where necessary.

RESOLVED: to:

(a) note the report;

(b) confirm that the Establishment Review continues to meet requirements in reporting and managing staffing numbers.

#### **136/11 FORWARD PLAN AND FUTURE BUSINESS**

(Agenda Item. 12)

The Cabinet considered a list of items (CA12) for the immediately forthcoming meetings of the Cabinet together with changes and additions set out in the schedule of addenda.

**RESOLVED:** to note the items currently identified for forthcoming meetings.

in the Chair

Date of signing

# Agenda Item 5

Test doc

This page is intentionally left blank

## CABINET – 20 DECEMBER 2011

#### 2011/12 FINANCIAL MONITORING & BUSINESS STRATEGY DELIVERY REPORT

#### Report by Assistant Chief Executive & Chief Finance Officer

#### Introduction

- This report focuses on the delivery of the Directorate Business Strategies which were agreed as part of the Service and Resource Planning Process for 2011/12 – 2015/16. These form part of the forecast position for each Directorate. Parts 1 and 2 include projections for revenue, reserves and balances as at the end of October 2011. The Capital monitoring is included at Part 3.
- 2. Around 70% of the 2011/12 savings totalling £54.6m have already been achieved or are forecast to be achieved.

Summary Position

3. The current in – year Directorate forecast including the Council elements of the Pooled Budgets is a variation of -£3.311m or -0.78% against a budget of £426.347m as shown in the table below.

Original		Latest	Forecast	Variance	Variance
Budget		Budget	Outturn	Forecast	Forecast
2011/12		2011/12	2011/12	October	October
				2011	2011
£m		£m	£m	£m	%
112.817	Children, Education &	113.595	111.400	-2.195	-1.93
	Families (CE&F)				
219.442	Social & Community	220.953	220.384	-0.569	-0.26
	Services (S&CS)				
75.561	Environment & Economy	82.788	81.364	-1.424	-1.72
7.751	Chief Executive's Office	9.011	8.919	-0.092	-1.02
415.571	In year Directorate total	426.347	422.067	-4.280	-1.00
	Add: Overspend on Cound	cil		+0.969	
	Elements of Pooled Budge	ets			
	Total Variation including	g Council		-3.311	-0.78
	Elements of Pooled Bud	gets			
	Diue Indergoond on Ded	icatod		0 360	

Plus: Underspend on Dedicated Schools Grant (DSG)	-0.360	
Total Variation	-3.671	-0.86

4. The following annexes are attached:

Annex 1	Original and Latest Estimates for 2011/12
Annex 2	Virements & Supplementary Estimates
Annex 3	Redundancy Costs
Annex 4	Forecast Earmarked Reserves
Annex 5	Forecast General Balances
Annex 6	Older People & Physical Disabilities and Learning Disabilities
	Pooled Budgets
Annex 7	Government Grants 2011/12
Annex 8	Treasury Management Lending List
Annex 9	Capital Programme Monitoring and changes
	· · · · · · · · ·

## Part 1 - Revenue Budget & Business Strategy Savings

5. The forecast revenue outturn by Directorate based on the position to the end of October 2011 is set out below.

#### Children, Education & Families: -£2.195m in year directorate variation

 Children, Education & Families are forecasting an in-year variation of -£2.195m (-£2.555m total variation including a -£0.360m underspend on services funded from DSG). The Directorate is committed to achieving -£10.2m of savings in 2011/12.

#### Admissions & Transport

7. Home to School Transport is forecasting an underspend of -£0.732m, a change of +£0.030m The underspend reflects the early delivery of savings required in future years as set out in the Medium Term Financial Plan, the reporting of which is being addressed through the Service and Resource Planning Process.

#### **Placements**

8. An underspend of -£0.290m is currently forecast for Placements, a change of -£0.060m since the last report. There continues to be a general upward trend in agency residential placements and the position reported allows for £0.373m to be spent on new placements during the remainder of 2011/12 should they be absolutely necessary. The service continues to work toward minimising the use of out of area placements, although some children have significant complex needs that require specialist or secure placements.

#### <u>Asylum</u>

9. Asylum is forecasting an underspend of -£0.615m a decrease of +£0.286m since the last report. The change relates to transfer of the additional grant funding to Strategic Measures until a decision has been made on how this will be allocated. Of the remaining variation £0.068m relates to fortuitous income received in relation to 2010/11 this will be returned to balances in line with the Council's Financial Strategy. This area is extremely volatile as it is difficult to forecast the number of new clients entering the service so the position is likely to change by the end of year.

Family Support

10. An underspend of -£0.250m is forecast on Family Support and Assessment Teams which reflects vacant posts which will not be filled until later in 2011/12.

#### Quality and Compliance

11. The consultation process for the Joint Commissioning structure with Social and Community Services closed at the end of November 2011. Due to the delay in implementing the new structure an overspend of +£0.225m is now forecast. The service is expected to achieve savings of £0.400m during 2012/13 and has achieved £0.175m in 2011/12 through retirements and services ceasing.

#### DSG Funded Services

- 12. An underspend of -£0.360m is forecast on services funded by DSG an increase of -£0.322m. -£0.155m of the change relates to an increase in the underspend forecast by Early Years due to the restructure causing delays in recruitment and projects. Educational Transformation are forecasting an underspend of -£0.100m relating to funding agreed by Schools Forum for extended services which is no longer required.
- 13. The directorate has yet to allocate £2.445m of the non-schools contingency. Schools Forum need to be consulted before the allocations can be finalised. Details on how this is planned to be spent will be included in future reports, but is committed to be used fully in 2011/12.
- 14. The Council's DSG allocation for 2011/12 has been reduced by £6.504m to reflect the transfer of budget provision for two secondary schools that have converted to academy status during the year. It is anticipated that up to a further eight secondary and three primary schools may convert to academy status before March 2012. This would mean a further reduction in DSG of up to £8.460m for schools formula funding plus £0.045m in respect of DSG Local Authority Central Spend Equivalent Grant (LACSEG). Centrally provided services budgets are unaffected as the DSG LACSEG adjustments will be met from a one-off provision held within the Individual Schools Budget contingency<sup>1</sup>.

#### Social & Community Services: -£0.569m in year directorate variation

15. Social & Community Services are forecasting an underspend of -£0.569m. There is also a forecast overspend of +£0.969m on the Council elements of the Pooled Budgets (mainly on adults with physical disabilities). The directorate is aiming to make savings totalling -£19.6m in 2011/12.

#### Adult Social Care

16. An overspend of £0.455m is forecast on Social Work (Locality Teams), a increase of +£0.024m since the last report. As noted in the last report following a restructure of the service the saving relating to the reduction in staff will not be fully achieved. This is being considered as part of the Service and Resource Planning process for 2012/13 and also as part of other reorganisation proposals.

<sup>&</sup>lt;sup>1</sup> Local Authority LACSEG is currently removed from Formula Grant on a share of the total schools converting nationally so is unaffected. Page 11

- 17. Savings of £0.141m will not be achieved by Internal Learning Disabilities in 2011/12. This is an improvement of -£0.154m since the last report due to the service holding vacancies prior to the restructure. These savings are partly dependent on restructuring Day Services and Supported Living and partly on the implications of the proposed transfer of the services to external providers. It is expected that the full year effect of the savings will be realised within the current Medium Term Financial Plan.
- 18. Income relating to Older People and Physical Disabilities is forecast to be underachieved by +£0.051m, a decrease of -£0.119m since the last report. Fairer Charging income is forecasting an underachievement of +£0.733m. This is due to a lower number of clients being liable for the full cost of their care. This is offset by an overachiement on residential and nursing care of -£0.682m as a result of additional clients. This is a volatile area so the position will continue to change throughout the year.
- 19. Following a rent review of residential homes arrears totalling £1.1m for the period April 2007 to March 2011 are now due from the service provider. This amount has been included in the forecast for the directorate.
- 20. An overspend of +£0.260m is anticipated on Acquired Brain Injury Service due to an increase in the number of clients. There is also an underspend of -£0.180m on Asylum Seekers against a budget of £0.220m based on current client activity.

#### Community Safety (including Fire & Rescue)

- 21. Fire and Rescue are forecasting an underspend of -£0.330m. This mainly relates to an underspend of -£0.200m on wholetime firefighters pay due to part year vacancies and changes to the number of firefighters on development and competent pay rates. There is also an underspend of -£0.100m on the retained duty system (RDS) which includes the current estimated cost of the changes to Grey Book following the implementation of the Part Time Workers (Prevention of less favourable treatment) Regulations 2000. The firefighter ill health retirement budget is also forecasting an overspend of +£0.040m. Any variance on the RDS and Firefighter ill health retirements will be returned to or drawn from balances.
- 22. Increased rental income and savings on pay plus repair and maintenance mean the Gypsy and Traveller Service is forecasting an underspend of £0.100m.

#### Quality & Compliance (Strategy & Transformation)

23. The consultation process for the Joint Commissioning structure with Children, Education and Families closed at the end of November 2011 and the intention is to implement the new structure later in the year. Due to the delay in starting the consultation process savings of £0.350m are not expected to be achieved this year. The service is however is expected to achieve savings of £0.450m in 2012/13.

#### Pooled Budgets

Older People, Physical Disabilities and Equipment Pool Page 12

- 24. As shown in Annex 6 the Older People's and Physical Disabilities Pooled Budget is forecast to overspend by +£2.082m, +£0.827m on the Council's element and +£1.255m on the Primary Care Trust's (PCT).
- 25. The forecast includes use of the additional 2011/12 funding of £6.196m for Adult Social Care being provided via the NHS of which the majority has been allocated to the Older People's Pooled Budget.

#### Older People

26. The County Council's element of the pool is forecast to be underspent by -£1.246m an increase of -£0.768m since the last report. This is due to underspends on the External Home Support budget and due to the closure of the Internal Home Support service generating a larger underspend than expected as clients transition to the external service.

#### Physical Disabilities

27. The County Council's element is projected to be overspent by +£1.801m. This reflects an increase in the number of people needing care over the last two years. Work is underway to understand the causes of this increased demand and the options for reducing the level of spending. This is being considered further as part of the Service and Resource Planning process.

#### <u>Equipment</u>

28. Additional resources amounting to £0.342m have been contributed to this budget from the extra £6.196m for adult social care from the NHS. This reflects the fact that the provision of equipment can often be a very effective way of helping ensure that the individual does not require more intensive (and expensive) methods of care (whether health or social care). Despite this there is still a pressure of £0.272m on the budget. Work is underway to understand why these pressures are arising and what should be done in response.

#### Learning Disabilities Pool

29. As set out in Annex 6 the Learning Disabilities Pooled Budget is forecasting an overspend of +£0.142m which entirely relates to the Council's element of the pool. An Efficiency Savings Plan for 2011/12 is in place and is being monitored closely by the Joint Management Group. It is expected to deliver efficiency savings in excess of £4m during the year. This will cover the overspend brought forward from 2010/11, the savings included in the Directorate's Business Strategy and a number of other pressures. A significant proportion of the savings target has already been achieved as a result of work carried out in 2010/11. The forecast overspend relates to the reduction in funding for Supporting People which was agreed by the Joint Management Group in July 2011. This has not yet been included in the Efficiency Savings Plan so is shown as a potential overspend at this time. It is hoped that alternative savings can be identified to offset this.

#### Environment & Economy: -£1.424m in year directorate variation

30. Environment & Economy are forecasting an underspend of -£1.424m. The directorate's Business Strategy includes savings of -£13.2m in 2011/12. Proposals included in the Service and Resource Planning process for 2012/13 will require the Directorate to carry forward £0.425m of the underspend to 2012/13.

Highways & Transport

31. The service is forecasting an underspend of -£0.574m an increase of -£0.051m since the last report. This comprises of underspends of -£0.200m on Concessionary Fares and -£0.223m relating to slippage in use of Community Transport Grant along with previously reported underspends on Public Transport and the Integrated Transport Unit.

#### Growth & Infrastructure

32. The service is forecasting an underspend of -£0.816m, an increase of -£0.183m since the last report. This change relates to the carbon tax liability for street lighting being underspent by -£0.170m. Waste Management continue to forecast an underspend of -£0.500m. Current activity levels for recycling/composting are showing over 60% recycling/composting. This is better position that budgeted with less landfill tonnage being the main contributing factor to the increased performance. Work is continuing on the financial position based on the tonnage data and will be included in the next report.

#### Property and Facilities

- 33. The service is forecasting a variation of +£0.214m an increase of +£0.157m since the last report. This relates to an increase in the forecast spend on repairs and maintenance and the additional costs of the Property and Facilities contract procurement.
- 34. Food with Thought are forecasting a trading surplus of £0.400m. The intention is that this surplus, plus any remaining School Lunch Grant will be reinvested in the service in agreement with Schools. QCS Cleaning is forecasting a break-even position.

#### Oxfordshire Customer Services

35. Oxfordshire Customer Services (OCS) is forecasting an underspend of -£0.274m. Adult Learning are reporting an underspend of -£0.109m of the agreed four-year recovery plan. This will be used to pay back part of the £0.181m supplementary estimate with the balance repaid in 2012/13. Written confirmation has been received from the Skills Funding Agency (SFA) that some targets were not achieved during the academic year 2010/11. This may result in a clawback for funding, with a maximum liability of £0.330m.

#### Chief Executive's Office: -£0.092m in year directorate variation

- 36. The Chief Executive's Office (CEO) is forecasting a variation of -£0.092m. The Business Strategy savings for CEO of £1.3m are generally low risk and on target to be delivered in 2011/12.
- 37. Legal Services continues to forecast an overspend of +£0.270m.
- 38. An underspend of -£0.138m is forecast by Strategy and Communications. This is due to an underspend on marketing of -£0.085m following the restructure and -£0.050m underspend on grant related expenditure.

#### **Redundancy Costs**

39. As noted in the Annex 3, £6.705m estimated redundancy costs expected in 2011/12 or later years were accounted for in 2010/11. Actual 2011/12 payments made to the end of October 2011 are £3.135m and will continue to be monitored and reported throughout the year.

#### Virements and Supplementary Estimates

- 40. The virements requested this month are set out in Annex 2a and temporary virements to note in Annex 2d. Previously approved virements in Annex 2b and 2c are available on the Council's website and in the Member's Resource Centre. Virements requested this month include restructuring virements within Children's Social Care and the transfer of Older People's Day Services from the Pooled Budgets neither of these virements are policy changes.
- 41. Supplementary Estimates are set out in Annex 2e and include the return to balances of £0.068m of fortuitous Asylum grant income as set out in paragraph 9.

#### **Grants Monitoring**

42. Annex 7 sets out government grants that are being received in 2011/12. Ringfenced grants totalling £422.995m (including £382.421m of Dedicated Schools Grant) are included in Directorate budgets. Changes this month include a reduction of -£6.504m in DSG received. The adjustment relates to two secondary schools that have converted to academy status during 2011/12.

#### Bad Debt Write Offs

43. There were 32 general write offs to the end of October 2011 totalling £15,130.49. In addition Client Finance has written off 65 debts totalling £62,947.82.

#### Children's Act Loan Write Off

44. A loan of £11,829.64 was made to a foster carer in June 2003 under the Children's Act. Since the loan was made the carers took out a Special Guardianship Order on the young people and at the time it was agreed they would not have to repay the loan. Cabinet are therefore, recommended to write the loan off.

#### **Treasury Management**

- 45. On 25 October 2011 the Treasury Management Strategy team reinstated Lloyds TSB, Bank of Scotland, Santander, Barclays and Royal Bank of Scotland to the council's approved lending list.
- 46. On 24 November, due to continued deterioration of debt dynamics in the Eurozone, maturity limits were reduced to one month for Santander, Lloyds TSB and Bank of Scotland. On the same day the maturity limits were reduced to three months for Barclays, BNY Mellon, HSBC, JP Morgan Chase, and Standard Chartered.
- 47. Due to the escalating tension in European financial markets European banks were suspended from the lending list on 2 December. Due to credit rating Page 15

downgrades, the maturity limits of Australian and Canadian banks were reduced to three months.

48. The average cash balance during October was £ 269.230m and the average rate of return was 1.139%. The budgeted return for interest receivable on balances invested internally is £2.234m for 2011/12. It is expected that this will be achieved.

#### Part 2 – Balance Sheet

#### Reserves

49. Annex 4 sets out earmarked reserves brought forward from 2010/11 and the forecast position as at 31 March 2012. Forecast reserves are £78.296m an increase of +£2.042m since the last report. The change reflects the increased underspend being forecast which will be transferred to the carry forward reserve.

#### New Reserves

- 50. During 2011/12 ICT and Governor Services within Education Transformation have become traded services so it is proposed that a reserves are set up for each of the services in line with other traded services within the Council. The surplus can be used within the service to either reinvest in the service or to manage future deficits if they occur.
- 51. As part of the Provisional Outturn Report Cabinet and Council agreed a carry forward request of £0.850m to be used for the infrastructure costs for the Service Redesign in Children, Education and Families. It is expected that some of the projects including the information management solution, single child record and updates will not be completed until 2012/13. It is therefore proposed to set up a reserve for Children, Education and Families ICT Projects and that the balance of the earmarked funds is transferred at the end of the financial year.
- 52. Under the Children's Act the Council can give loans to carers to help pay for adaptations to their properties to enable them to care for young people. The repayment agreements on these loans vary. Some of them state that if the youngest child in the placement remains with the carer until the age of 18 then the loan will be written off. This is in recognition of the carers saving the service what could be a significant amount of money if an alternative placement was needed. The total value of the loans where there is a possibility that they may be written off over the next 13 years is £261,094. It is recommended that a reserve is set up for Children Social Care Loans so that funding each year can be transferred to the reserve so that if the loans are written off the funding required can be transferred from the reserve rather than the write off becoming a service pressure. In 2011/12 the service is planning to make a contribution of £0.034m.

#### School Balances

53. The Government is seeking to provide increasing levels of autonomy for all schools. This means there will be a reduced role for local authorities in managing the surplus balances of schools. Specifically local authorities were instructed not to operate the "clawback mechanism" at March 2011 unless a school has a significant history of excessive balances over a number of years. Page 16

Furthermore the DfE required all authorities to remove the limits on surplus balances from their Schemes for Financing Schools with effect from 1 April 2011.

54. However, local authorities' existing role in resolving the financial difficulties of schools in deficit has been reiterated by the Secretary of State and may be strengthened in future. Therefore, the reporting on school balances will focus on the forecasting of balances and on progress made in eliminating deficits. The table below sets out the number of schools in deficit and the total deficit forecast.

		itturn ch 2011		/ed Budget ch 2012	Period 6 (Sept) Forecast March 2012		
Deficit Band	No. £m		No.	£m	No.	£m	
£0 < £0.005m	14	14 0.035		0.037	8	0.026	
£0.005m < £0.025m	13 0.163		14	0.183	8	0.118	
£0.025m < £0.050m	5	5 0.167 6 0.347		0.282	4	0.120	
£0.050m < £0.075m	6			0.174	3	0.174	
> £0.075m	3 0.601		4	0.875	4	0.847	
Total	41			1.551	27	1.285	

55. The Cooper School (Bicester) ended 2010/11 with a small surplus. During 2011/12 sixth form provision is being opened by the school, which requires investment in staffing and resources before sixth form pupil numbers generate sufficient funding from the Young People's Learning Agency to cover the costs. A deficit plan was therefore approved for 2011/12 which will be recovered over three years. The forecast deficit at March 2012 is £0.379m compared to £0.389m in the approved budget plan.

#### **Balances**

56. Annex 5 sets out the current position for general balances taking into account known changes. Balances are currently £15.734m. The current forecast includes the return to balances of £0.068m of fortuitous Aslyum grant income as set out in paragraph 9.

## Part 3 – Capital Monitoring and Programme Update

## **Capital Monitoring**

- 57. The capital monitoring position set out in Annex 9a, shows the forecast expenditure for 2011/12 is £67.1m (excluding schools local capital). This is £1.9m lower than the latest capital programme agreed by Cabinet on 18 October 2011.
- 58. The table below summarises the variations by directorate.

Directorate	Last Approved Programme *	Latest Forecast Expenditure	Variation
	£m	£m	£m
Children, Education & Families	30.7	30.6	-0.1
Social & Community Services	Page 17 <sup>9.9</sup>	9.7	-0.2

23.6	22.8	-0.8
4.7	3.9	-0.8
0.1	0.1	0.0
69.0	67.1	-1.9
7.8	7.8	0.0
76.8	74.9	-1.9
	4.7 0.1 <b>69.0</b> 7.8	4.7         3.9           0.1         0.1           69.0         67.1           7.8         7.8

\* Approved by Cabinet 18 October 2011

- 59. The major in-year spend forecast variations to note for each directorate programme are explained in the following paragraphs and other significant variations are listed in Annex 9b.
- 60. In the Social & Community Services programme a budget of £0.134m has been removed as it is no longer needed. This corporate funding which has been transferred to the Adult Social Care Management System project to reduce the level of prudential borrowing required to fund the scheme.
- 61. The other significant variations were reported to Cabinet in November 2011.

#### Actual & Committed Expenditure

62. As at the end of September actual capital expenditure for the year to date (excluding schools local spend) was £24.8m. This is 37% of the total forecast expenditure of £67.1m, which is around 5% below the expected position compared to the profile of expenditure in previous years. Actual and committed spend is 73% of the forecast.

#### Five Year Capital Programme Update

63. The total forecast 5-year capital programme (2011/12 to 2016/17) is now £398.1m, an increase of £1.1m from the latest capital programme. The new schemes and project/programme budget changes requiring Cabinet approval are set out in Annex 9c. The table below summarises the variations by directorate and the main reasons for the increase in the size of the programme are explained in the following paragraphs.

Directorate	Last Approved Total Programme (2011/12 to 2015/16) *	Latest Forecast Total Programme (2011/12 to 2015/16)	Variation
	£m	£m	£m
Children, Education & Families	175.8	175.8	0.0
Social & Community Services	23.7	24.8	+1.1
Environment & Economy - Transport	104.4	104.4	0.0
Environment & Economy - Other	16.3	16.3	0.0
Chief Executive's Office	0.1	0.1	0.0
Total Directorate Programmes	320.3	321.4	+1.1
Schools Local Capital	19.1	19.1	0.0
Earmarked Reserves	57.6	57.6	0.0
Total Capital Programme	397.0	398.1	+1.1

\* Approved by Cabinet 18 October 2011

64. The inclusion of a scheme for the relocation of Bicester Library (£1.2m) was reported to Cabinet in November 2011. The removal of a budget provision for an ICT Social Care project reduces the five year programme by £0.134m as explained in paragraph 60 above.

#### RECOMMENDATIONS

- 65. The Cabinet is RECOMMENDED to:
  - (a) note the report and approve the virements as set out in Annex 2a and agree the return to balances as set out in Annex 2e;
  - (b) Agree the Children's Act loan write off as set out in paragraph 44;
  - (c) Agree the creation of the Children, Education and Families reserves as set out in paragraphs 50 to 52;
  - (d) Approve the change to the Capital Programme as set out in annex 9c.

#### SUE SCANE Assistant Chief Executive & Chief Finance Officer

Background papers: Directorate Financial Monitoring Reports 31 October 2011

Contact Officers:	Kathy Wilcox, Principal Financial Manager
	Tel: (01865) 323981

Lorna Baxter, Acting Head of Corporate Finance Tel: (01865) 323971

December 2011

This page is intentionally left blank

#### October Financial Monitoring and Business Strategy Delivery Report CABINET - 20 December 2011 Budget Monitoring

				В	UDGET 2011/	12		Outturn	Projected Year	Profiled	Actual	Variation	Projected
Γ			Original	Brought	Virements	Supplementary	Latest	Forecast	end Variation	Budget	Expenditure	to Budget	Year end
	Ref	Directorate	Budget	Forward from	to Date	Estimates to Date	Estimate	Year end		(Net) October	(Net) October	October	Variance Traffic
	Rei	Directorate		2010/11		to Date		Spend/Income		2011	2011	2011	Light
				Surplus +					underspend -	2011	2011	underspend -	Light
				Deficit -					overspend +			overspend +	
			£000	£000	£000	£000	£000	£000	£000	£000	£000	£000	
	(1)	(2)	(3)	(4)	(5)	(6)	(7)	(8)	(9)	(10)	(11)	(12)	(13)
ľ	EF	Children, Education & Families Gross Expenditure	540 447	2 705	76 659	251	620,161	600 700	2.572	262.072	220 592	22.290	G
		Gross Income	540,447 -427,630	2,705	76,658 -78,936		-506,566	622,733 -511,693	2,572 -5,127	363,972 -297,170	330,583 -278,994	-33,389 18,176	G
		Gloss income	112,817	2,705	-78,930		113,595	111,040	-3,127	66,802	<u>-278,994</u> 51,589		A
			112,017	2,703	-2,270	331	110,000	111,040	-2,000	00,002	51,505	-13,213	~
1	SCS	Social & Community Services											
		Gross Expenditure	260,177	418	-2,158	0	258,437	262,398	3,961	157,107	155,372	-1,735	G
		Gross Income	-40,735	0	3,251	0	-37,484	-42,014	-4,530	-28,210	-28,559	-350	R
			219,442	418	1,093	0	220,953	220,384	-569	128,897	126,813	-2,084	G
	E	Environment & Economy											
		Gross Expenditure	149,136	5,586	1,863		156,701	163,486	6,785	96,219			A
വ്		Gross Income	-73,575	0	-338		-73,913	-82,122	-8,209	-47,904	-57,845		R
Page			75,561	5,586	1,525	116	82,788	81,364	-1,424	48,315	27,219	-21,096	G
۵,	EO	Chief Executive's Office											
N		Gross Expenditure	16,341	912	-164	223	17,312	17,220	-92	11,929	12,265	336	G
		Gross Income	-8,590	0	289		-8,301	-8,301	0	-6,652	-7,464	-812	G
			7,751	912	125	223	9,011	8,919	-92	5,277	4,801	-476	G
		Less recharges within directorate	-27,270				-27,270	-9,404	0			0	G
		-	27,270				27,270	9,404	0			0	G
ŀ		Directorate Expenditure Total	938,831	9,621	76,198		1,025,340	1,056,433	13,226	629,227	583,284		G
L		Directorate Income Total	-523,260	0	-75,733		-598,993	-634,726	-17,866	-379,936		7,074	A
L		Directorate Total Net	415,571	9,621	465	690	426,347	421,707	-4,640	249,291	210,422	-38,869	G

Less: DSG funded services overspend (included above)	360
Add: Pooled Budget Overspend	969
In-Year Directorate Variation (excluding DSG)	-3,311

#### October Financial Monitoring and Business Strategy Delivery Report CABINET - 20 December 2011 **Budget Monitoring**

				В	UDGET 2011/1	2		Outturn	Projected Year
Г			Original	Brought	Virements	Supplementary	Latest	Forecast	end Variation
			Budget	Forward	to Date	Estimates	Estimate	Year end	
	Ref	Directorate		from		to Date		Spend/Income	
				2010/11					
				Surplus +					underspend -
				Deficit -					overspend +
			£000	£000	£000	£000	£000	£000	£000
L	(1)	(2)	(3)	(4)	(5)	(6)	(7)	(8)	(9)
		Contributions to (+)/from (-)reserves	1,872	-9,621	382		-7,367	-1,477	5,890
		Contribution to (+)/from(-) balances	1,619			-690	929	929	0
		Pensions - Past Service Deficit Funding	1,500				1,500	1,500	0
		Capital Financing	38,400		-1,831		36,569	35,319	-1,250
		Interest on Balances	-1,826				-1,826	-1,826	0
		Additional funding to be allocated			2,207		2,207	2,207	0
		Strategic Measures Budget	41,565	-9,621	758		32,012	36,652	4,640
		Government Grants	-48,520	-	-1,223		-49,743	-49,743	0
L		Budget Requirement	408,616	0	0	0	408,616	408,616	0
		Total External Financing to meet Budget F	Dequirement						
Т		Revenue Support Grant	28.844				28.844	28.844	0
Page		Business rates	93,316				93.316	93.316	0
ว		Council Tax	286,456				286,456	286,456	0
D		Other grant income	,				0	0	0
		External Financing	408,616	0	0	0	408,616	408,616	0
Ŋ			, ,				,	· · · · ·	
N		Consolidated revenue balances position							
		Forecast County Fund Balance (Annex 5)						15,734	
		Variation of OCC elements of the OP&PD an	nd LD Pooled Bu	dgets				969	
L		In-year directorate variation to be met from (-	<ul> <li>) or transferred t</li> </ul>	o (+) Carry Forv	vard Reserve			4,640	
								21,343	
		KEY TO TRAFFIC LIGHTS							
		Balanced Scorecard Type of Indicator							

_				
	Profiled	Actual	Variation	Projected
	Budget	Expenditure	to Budget	Year end
	(Net)	(Net)		Variance
	October	October	October	Traffic
	2011	2011	2011	Light
			underspend -	_
			overspend +	
	£000	£000	£000	
	(10)	(11)	(12)	(13)

Budget	On track to be within +/- 2% of year end budget	G
	On track to be within +/- 5% of year end budget	A
	Estimated outturn showing variance in excess of +/- 5% of year end budget	R

#### October Financial Monitoring and Business Strategy Delivery Report: Children, Educatio®A& Families CABINET - 20 December 2011 Budget Monitoring

			В	UDGET 2011/1	12		Outturn	Projected Year	Profiled	Actual	Variation	Projected
Ref	Directorate	Original Budget £000	Brought Forward from 2010/11 Surplus + Deficit - £000	Virements to Date £000	Supplementary Estimates to Date £000	Latest Estimate £000	Forecast Year end Spend/Income £000	end Variation underspend - overspend + £000	Budget (Net) <i>October</i> 2011 £000	Expenditure (Net) <i>October</i> 2011 £000	to Budget October 2011 underspend - overspend + £000	Year end Variance Traffic Light
(1)	(2)	(3)	(4)	(5)	(6)	(7)	(8)	(9)	(10)	(11)	(12)	(13)
	Education & Early Intervention Gross Expenditure Gross Income	93,630 -40,488 <b>53,142</b>	699 0 <b>699</b>	-7,048 7,756 <b>708</b>		87,620 -32,732 <b>54,888</b>	86,161 -32,732 <b>53,429</b>	-1,459 0 <b>-1,459</b>	50,408 -18,648 <b>31,760</b>	46,295 -21,921 <b>24,374</b>	-4,113 -3,273 <b>-7,386</b>	G G A
	Children's Social Care Gross Expenditure Gross Income	46,510 -4,563 <b>41,947</b>	111 0 <b>111</b>	-840 -953 <b>-1,793</b>		45,793 -5,516 <b>40,277</b>	44,273 _5,516 <b>38,757</b>	-1,520 0 <b>-1,520</b>	26,639 -3,139 <b>23,500</b>	23,510 -2,674 <b>20,836</b>	-3,129 465 <b>-2,664</b>	A G A
	Quality & Compliance Gross Expenditure Gross Income	24,342 -6,593 <b>17,749</b>	934 0 <b>934</b>	-409 -45 <b>-454</b>		24,867 -6,638 <b>18,229</b>	25,291 -6,638 <b>18,653</b>	424 0 <b>424</b>	14,503 -3,872 <b>10,631</b>	14,090 -3,991 <b>10,099</b>	-413 -119 <b>-532</b>	G G A
	Schools Gross Expenditure Gross Income	381,092 -381,113 <b>-21</b>	961 0 <b>961</b>	84,955 -85,694 <b>-739</b>		467,008 -466,807 <b>201</b>	467,008 -466,807 <b>201</b>	0 0 <b>0</b>	272,421 -271,510 <b>911</b>	246,687 -250,407 <b>-3,720</b>	-25,734 21,103 <b>-4,631</b>	G G G
	Less recharges within directorate	-5,127 5,127				-5,127 5,127	0 0	0 0			0 0	G G
	Directorate Expenditure Total Directorate Income Total Directorate Total Net	540,447 -427,630 112,817	2,705 0 2,705	76,658 -78,936 -2,278	0	620,161 -506,566 113,595	622,733 -511,693 111,040	-2,555 0 -2,555	363,972 -297,170 66,802	330,583 -278,994 51,589	-33,389 18,176 -15,213	G G A

 Less: DSG funded services overspend (included above)
 360

 In-Year Directorate Variation (excluding DSG)
 -2,195

#### October Financial Monitoring and Business Strategy Delivery Report: Children, Educatio A& Families CABINET - 20 December 2011 Budget Monitoring

			B	UDGET 2011/1	2		Outturn	Projected Year
		Original	Brought	Virements	Supplementary	Latest	Forecast	end Variation
		Budget	Forward	to Date	Estimates	Estimate	Year end	
Ref	Directorate		from		to Date		Spend/Income	
			2010/11					
			Surplus +					underspend -
			Deficit -					overspend +
		£000	£000	£000	£000	£000	£000	£000
(1)	(2)	(3)	(4)	(5)	(6)	(7)	(8)	(9)
CEF1	Education & Early Intervention	30,442		-7,850		22,592	22,232	-360
CEF2	Children's Social Care	1,771		64		1,835	1,835	0
CEF3	Quality & Compliance	6,500		-153		6,347	6,347	0
CEF4	Schools	348,090		10,061		358,151	358,151	0
	Total Gross	386,803	0	2,122	0	388,925	388,565	-360

#### KEY TO TRAFFIC LIGHTS

Balanced Scorecard Type of Indicator

Budg	get	On track to be within +/- 2% of year end budget	G
		On track to be within +/- 5% of year end budget	A
		Estimated outturn showing variance in excess of +/- 5% of year end budget	R

#### October Financial Monitoring and Business Strategy Delivery Report: Social & Commuଲି¢ Services CABINET - 20 December 2011 Budget Monitoring

			В	UDGET 2011/1			Outturn	Projected Year	Profiled	Actual	Variation	Projected
Ref	Directorate	Original Budget	Brought Forward from 2010/11	Virements to Date	Supplementary Estimates to Date	Latest Estimate	Forecast Year end Spend/Income	end Variation	Budget (Net) <i>October</i> 2011	Expenditure (Net) <i>October</i> 2011	to Budget October 2011	Year end Variance Traffic Light
(1)	(2)	£000 (3)	Surplus + Deficit - £000 (4)	£000 (5)	£000 (6)	£000 (7)	£000 (8)	underspend - overspend + £000 (9)	£000 (10)	£000 (11)	underspend - overspend + £000 (12)	(13)
(1)	(2)	(3)	(4)	(3)	(0)	(7)	(0)	(3)	(10)	(11)	(12)	(13)
	Adult Social Care Gross Expenditure Gross Income	195,429 -45,284	-1,156	1,189 -144	0	195,462 -45,428	194,933 -45,428	-529	114,052 -26,501	113,694 -26,550		G
		150,145	-1,156	1,045	0	150,034	149,505	-529	87,551	· · · · ·		G
	<b>Community Safety</b> Gross Expenditure Gross Income	29,313 -1,477 <b>27,836</b>	364 	260 1 <b>261</b>	0	29,937 	29,507 	-430 0 -430	17,441 -862 16,579	15,876 -852	-1,564 10	G G
	Quality & Compliance Gross Expenditure	34,511	1,029	-3,198		32,342	32,732	390	18,867	19,068		G
	Gross Income	-3,754	0	3,434		-320	-320	0	-187	-336		G
		30,757	1,029	236	0	32,022	32,412	390	18,680	18,732	52	G
5654	Community Services Gross Expenditure	11,797	181	-409	0	11,569	11,569	0	6,748	6,734	-14	G
	Gross Income	-1.093	0	-40		-1,133	-1,133	0	-660			G
		10,704	181	-449		10,436	10,436	0	6,087	5,913		G
	Less recharges within directorate	-10,873 10,873	0 0			-10,873 10,873	-6,343 6,343	0 0			0 0	G G
	Directorate Expenditure Total	260,177	418	-2,158	0	258,437	262,398	-569	157,107			G
	Directorate Income Total	-40,735	0	3,251	0	-37,484	-42,014	0	-28,210	<u> </u>		G
	Directorate Total Net	219,442	418	1,093	0	220,953	220,384	-569	128,897	126,813	-2,084	G

#### KEY TO TRAFFIC LIGHTS Balanced Scorecard Type of Indicator

Budget	On track to be within +/- 2% of year end budget	(	G
	On track to be within +/- 5% of year end budget	/	A
	Estimated outturn showing variance in excess of +/- 5% of year end budget	F	R

Annex 1b

#### October Financial Monitoring and Business Strategy Delivery Report: Environment & E&∂ĥomy CABINET - 20 December 2011 Budget Monitoring

			В	UDGET 2011/1	2		Outturn	Projected Year	Profiled	Actual	Variation	Projected
Ref	Directorate	Original Budget	Brought Forward from	Virements to Date	Supplementary Estimates to Date	Latest Estimate	Forecast Year end Spend/Income	end Variation	Budget (Net) <i>October</i>	Expenditure (Net) <i>October</i>	to Budget October	Year end Variance Traffic
			2010/11 Surplus + Deficit -					underspend -	2011	2011	2011 underspend - overspend +	Light
		£000	£000	£000	£000	£000	£000	overspend + £000	£000	£000	£000	
(1)	(2)	(3)	(4)	(5)	(6)	(7)	(8)	(9)	(10)	(11)	(12)	(13)
EE1	Highways & Transport Gross Expenditure	54,889	3,832	-74	0	58,647	58,073	-574	34,211	28,353	-5,858	G
	Gross Income	-11,521	3,032	-27	0	-11,548	-11,548	-574	-6,736		-5,656 1,153	G
		43,368	3,832	-101	0	47,099	46,525	-574	27,475		-4,705	G
EE2	Sustainable Development											
	Gross Expenditure	28,330		-365	116	28,558	27,742	-816	16,680		-3,757	A
	Gross Income	-1,518	0 477	222 -143	116	-1,296 <b>27,261</b>	-1,296	0 -816	-756	,	-355	G
		26,812	4//	-143	110	27,201	26,445	-816	15,924	11,812	-4,112	A
Page	Property Asset Management											
מ	Gross Expenditure	18,651	55	9,968	0	28,674	28,888	214	16,727		-223	G
Q	Gross Income	-19,953	0	-7,978		-27,931	-27,931	0	-16,293		2,444	G
Ð		-1,302	55	1,990	0	743	957	214	434	2,654	2,221	R
	Director's Office											
0/	Gross Expenditure	6,292	10	-155	0	6,147	6,173	26	3,586			G
	Gross Income	0	0	0		0	0	0	0	-65	-65	
		6,292	10	-155	0	6,147	6,173	26	3,586	3,464	-122	G
EE5	Oxfordshire Customer Services											
	Gross Expenditure	49,183	1,212	-7,512	0	42,883	42,609	-274	25,015		-1,260	G
	Gross Income	-48,792	0	7,446		-41,346	-41,346	0	-24,119		-13,117	G
		391	1,212	-66	0	1,537	1,263	-274	897	-13,481	-14,378	R
	Less recharges within directorate	-8,209				-8,209	0	0			0	G
		8,209				8,209	0	0			0	G
	Directorate Expenditure Total	149,136	5,586	1,863	116	156,701	163,486	-1,424	96,219		-11,156	G
	Directorate Income Total	-73,575	0	-338	0	-73,913	-82,122	0	-47,904			G
	Directorate Total Net	75,561	5,586	1,525	116	82,788	81,364	-1,424	48,315	27,219	-21,096	G

#### KEY TO TRAFFIC LIGHTS Balanced Scorecard Type of Indicator

Budget	On track to be within +/- 2% of year end budget	G	
	On track to be within +/- 5% of year end budget	A	
	Estimated outturn showing variance in excess of +/- 5% of year end budget	R	

#### October Financial Monitoring and Business Strategy Delivery Report: Chief Executive's Office CABINET - 20 December 2011 Budget Monitoring

				В	UDGET 2011/1	2		Outturn	Projected Year	Profiled	Actual	Variation	Projected
	Ref	Directorate	Original Budget	Brought Forward from	Virements to Date	Supplementary Estimates to Date	Latest Estimate	Forecast Year end Spend/Income	end Variation	Budget (Net) <i>October</i>	Expenditure (Net) <i>October</i>	to Budget October	Year end Variance Traffic
			0000	2010/11 Surplus + Deficit -	0000	0000	0000		underspend - overspend +	2011	2011	2011 underspend - overspend +	Light
	(1)	(2)	£000 (3)	£000 (4)	£000 (5)	£000 (6)	£000 (7)	£000 (8)	£000 (9)	£000 (10)	£000 (11)	£000 (12)	(13)
c	CEO1	Chief Executive & Business Support											
		Gross Expenditure	1,837	130	-257	0	1,710	1,660	-50	998		-82	A
		Gross Income	-813 <b>1,024</b>	0 130	17 -239	0	-796 <b>915</b>	-796 865	0 -50	-464 534		-8 <b>-91</b>	G
			.,										
C	CEO2	Human Resources Gross Expenditure	1,661	303	177	0	2,141	2,141	0	1,249	1,034	-215	G
		Gross Income	-1,711	0	0		-1,711	-1,711	0	-998	-1,171	-173	G
			-50	303	177	0	430	430	0	251	-137	-388	G
	CEO3	Corporate Finance & Internal Audit											
D		Gross Expenditure Gross Income	2,359 -2,308	40 0	244 16	0	2,643 -2,292	2,604 -2,292	-39 0	1,542 -1,337		135 31	G
Page			51	40	260	0	351	312	-39	205		166	R
	CEO4	Law & Governance Services											
2		Gross Expenditure	6,735	307	-68	0	6,974	7,109	135	4,113		403	G
7		Gross Income	-4,103 <b>2,632</b>	0 <b>307</b>	27 -40	0	-4,076 <b>2,899</b>	-4,076 <b>3,034</b>	0 135	-2,402 1,711		-645 <b>-242</b>	G A
	<b>EO5</b>	Strategy & Communications											
	203	Gross Expenditure	2,996	132	-28	223	3,323	3,323	0	1,938		133	G
		Gross Income	-2,488 508	0 132	0 -28	223	-2,488 <b>835</b>	-2,488 <b>835</b>	0	-1,451 <b>487</b>		-16 <b>118</b>	G
c		Corporate & Democratic Core	806	132		223		635	Ŭ				G
		Gross Expenditure Gross Income	3,814 -228	0 <b>0</b>	-233 228	0	3,581 0	3,443	-138 0	2,090	,	-38 0	A G
			3,586	0	-5	0	3,581	3,443	-138	2,090		-38	A
		Less recharges within directorate	-3,061				-3,061	-3,061	0			0	G
			3,061				3,061	3,061	0			0	G
┝		Directorate Expenditure Total	16,341	912	-164	223	17,312	17,220	-92	11,929		336	G
		Directorate Income Total	-8,590	0	289	0	-8,301	-8,301	0	-6,652		-812	G
		Directorate Total Net	7,751	912	125	223	9,011	8,919	-92	5,277	4,801	-476	G

#### KEY TO TRAFFIC LIGHTS

Budget

Balanced Scorecard Type of Indicator

On track to be within +/- 2% of year end budget	G	1
On track to be within +/- 5% of year end budget	A	1

Annex 1d

Estimated outturn showing variance in excess of +/- 5% of year6end budget	R

Annex 1d

#### CABINET IS RECOMMENDED TO APPROVE THE VIREMENTS AS DETAILED BELOW:

Directorate	Month of	Narration	Budget book	Service Area	Permanent /	Expenditure	Expenditure	Income	Income
	Cabinet		line		Temporary	From /	To /	From /	To /
	meeting						Increase (+)	Decrease	Increase (-)
						£000	£000	(+) £000	£000
CEF	Dec	Salary virement from Children's Social Care to Participation & Play service area	CEF2-23	Children Looked After (Including Asylum)	Ρ	-20.7	0.0	0.0	0.0
			CEF3-6	Commissioning & Performance	Р	0.0	20.7	0.0	0.0
		Reallocate budget in line with service activity	CEF2-1	Management & Central Costs	Р	-320.8	0.0	0.0	0.0
			CEF2-23	Children Looked After (Including Asylum)	Ρ	0.0	320.8	0.0	0.0
		Childrens Social Care restructure	CEF2-1	Management & Central Costs	Р	0.0	46.5	0.0	0.0
			CEF2-23	Children Looked After (Including Asylum)	P	-1,557.9		0.0	
1			CEF2-31	Central Support & Child & Adolescent Mental Health	Ρ	0.0	414.4	0.0	0.0
			CEF2-32	Family Support	Р	-569.6	1,237.9	0.0	0.0
			CEF2-33	Assessment	Р	-162.7	254.2	0.0	
		Adjust staffing budgets for part Year Effect in relation to Children's Social Care staffing restructure	CEF2-1	Management & Central Costs	Т	-16.6	420.9	0.0	0.0
		_	CEF2-22	Family Placement	Т	0.0	35.0	0.0	
			CEF2-23	Children Looked After (Including Asylum)	Т	-503.2	629.6	0.0	0.0
			CEF2-31	Central Support & Child & Adolescent Mental Health	Т	-241.8	0.0	0.0	0.0
			CEF2-32	Family Support	Т	-559.6	178.6	0.0	
			CEF2-33	Assessment	Т	-51.4	77.3	0.0	
			CEF2-4	Safeguarding & Quality Assurance	Т	0.0	31.0	0.0	
		Reallocate staffing budget	CEF2-1	Management & Central Costs	Р	-13.5	0.0	0.0	
		CEF2-23	Children Looked After (Including Asylum)	Р	0.0	13.5	0.0	0.0	
		Participation support	CEF2-23	Children Looked After (Including Asylum)	Ρ	-14.3	0.0	0.0	0.0
			CEF3-6	Commissioning & Performance	Р	0.0	14.3	0.0	0.0
		Drag and drop of cost centre	CEF1-31	Early Intervention Hubs	Р	-138.1	0.0		
			CEF1-33	Youth, Engagement & Opps	Р	0.0	138.1	0.0	

#### CABINET IS RECOMMENDED TO APPROVE THE VIREMENTS AS DETAILED BELOW:

Directorate	Month of	Narration	Budget book	Service Area	Permanent /	Expenditure	Expenditure	Income	Income
	Cabinet		line		Temporary	From /	To /	From /	To /
	meeting					Decrease (-)	Increase (+)	Decrease	Increase (-)
						£000	£000	(+)	£000
								£000	
CEF	Dec	Tidy recharge budgets on	CEF1-41	Educational Transformation &	Р	-19.9	0.0	0.0	0.0
		procurement specialists budget		Effectiveness					
			CEF3-6	Commissioning & Performance	Р	-14.0	0.0	33.9	0.0
		Transfer Workforce Development	CEF1-32	Children's Centres and Childcare	Р	-14.8	0.0	55.2	0.0
		Cost Centre to Birth to 5 Node							
			CEF1-41	Educational Transformation &	P	0.0	14.8	0.0	-55.2
				Effectiveness					
SCS	Dec	Transfer of Day Services Contracts	SCS1-1A	Prevention & Early Support	Р	0.0	377.2	0.0	-140.8
		outside the OPPD Pool							
			SCS1-1E	Pooled Budget Contributions	Р	-236.4	0.0	0.0	
			SPB1-11	Pooled Budget Contributions	Р	0.0	0.0	236.4	0.0
			SPB1-3	Contracted Services	Р	-377.2	0.0	140.8	0.0
		Allocation of efficiency savings 11-12	SCS1-2A	Personalisation/Ongoing Support	Р	-430.8	463.6	402.4	-435.2
Interdirectorate	Dec	Move Flying Colours to Learning &	CEF3-6	Commissioning & Performance	P	0.0	0.0	-17.0	0.0
		Development (carry forward budget)							
			EE5-4	Human Resources	P	0.0	0.0	0.0	17.0
		Transfer CEF procurement staffing	CEF3-6	Commissioning & Performance	P	-68.5	0.0	0.0	
		budget to County Procurement Team							
			EE5-7	County Procurement	P	0.0	68.5	0.0	0.0
Grand Total	•	•	•		•	-5,331.8			

#### NEW VIREMENTS FOR CABINET TO NOTE

Directorate	Month of Cabinet meeting	Narration	Budget book line		Permanent / Temporary	From / Decrease (-) £000	To / Increase (+) £000	From / Decrease (+) £000	£000
EE	Dec	Restructure Interim Management Arrangements	EE2-1	Sustainable Development Management	Т	-45.0	0.0	0.0	0.0
			EE2-2	Planning Implementation	Т	0.0	45.0	0.0	
CEF	Dec	Virement of budget to more appropriate cost centre	CEF2-21	Placement & Care Costs	Т	-15.0	0.0	0.0	0.0
			CEF2-22	Family Placement	Т	0.0	15.0	0.0	0.0
		Adjust Salary budget in line with activity	CEF2-1	Management & Central Costs	Т	0.0	16.6	0.0	0.0
			CEF2-22	Family Placement	Т	-16.6			0.0
		Pilot Project Budget	CEF3-6	Commissioning & Performance	Т	0.0	75.0	0.0	-75.0
		Create income & expenditure budget for increased contributions towards Young Carers	CEF2-32	Family Support	Т	0.0	90.0	0.0	-90.0
		Create Income & Expenditure budget in line with activity of Cross regional project	CEF2-21	Placement & Care Costs	Т	-11.5	39.3	0.0	-27.9
		Correcting virement in relation to vacant post for first half of year 2011- 12.	CEF2-1	Management & Central Costs	Т	0.0	89.0	0.0	0.0
			CEF2-5	Services for Disabled Children	Т	-89.0	0.0	0.0	0.0
		Reconciliation of old youth budgets	CEF1-31	Early Intervention Hubs	Т	-131.8	131.8	0.0	0.0
		Not in Employment, Education or Training Budget 2011/12	CEF1-33	Youth, Engagement & Opps	Т	0.0	60.0	0.0	0.0
			CEF1-34	Behaviour & Attendance	Т	-60.0	0.0	0.0	0.0
SCS	Dec	Part Year Costs of Home Support Transition	SCS1-1E	Pooled Budget Contributions	Т	-35.2	13.2	0.0	0.0
			SCS1-2C	Pooled Budget Contribution	Т	0.0			
			SPB1-1	Personal Budgets	Т	0.0			0.0
				Pooled Budget Contributions	Т	0.0			
			SPB1-4	Internal Services	Т	-501.4	0.0		
				Personal Budgets	Т	0.0	-		0.0
			SPB2-4	Contributions	Т	0.0			
			SPB4-1	Personalisation/Ongoing Support	Т	0.0	-		
			SPB4-8	Contribution to LD Pooled Budget	Т	0.0	0.0	0.0	-22.0

#### NEW VIREMENTS FOR CABINET TO NOTE

Directorate	Month of Cabinet	Narration	Budget book line	Service Area	Permanent / Temporary	From /	Expenditure To /	From /	Income To /
	meeting					£000	Increase (+) £000	(+) £000	Increase (- £000
SCS	Dec	Transfer of funds to the Pooled Equipment budget	SCS1-1A	Prevention & Early Support	Т	0.0	446.0	0.0	0.
				Pooled Budget Contributions	Т	-446.0	0.0	0.0	0.
			SPB1-10	Other Services	Т	-446.0	0.0	0.0	0.
			SPB1-11	Pooled Budget Contributions	Т	0.0	0.0	446.0	0.0
			SPB3-1	Equipment	Т	0.0	446.0	0.0	0.
			SPB3-2	OCC Contribution	Т	0.0			-446.0
		Creation of an income budget for the additional funding from Patient Care Trust	SCS1-3B	Pooled Budget Contributions	Т	0.0	15.0	0.0	-15.0
		Additional Management Capacity in Locality Teams fromTransforming Adult Social Care Funding	SCS1-1C	Social Work & Commissioning	Т	0.0	175.0	0.0	0.0
			SCS3-6	Transforming Adult Social Care	Т	-175.0	0.0	0.0	0.0
		Contribution to Oxfordshire Studies relocation costs to enable Central Library to open up 2nd floor for Public access	SCS4-1	Library Service	Т	-41.0	0.0	0.0	0.0
			SCS4-2	Heritage & Arts Services	Т	0.0	41.0	0.0	0.0
		Transfer of funds for Crisis Response Services	SPB1-10	Other Services	Т	-500.0	0.0	0.0	0.0
			SPB1-7	Rehabilitation	Т	0.0	500.0	0.0	0.0
		Funds for Memory Services from Department of Health	SCS1-1E	Pooled Budget Contributions	Т	0.0	101.8	0.0	0.0
			SCS1-1F	Income	Т	0.0	0.0	0.0	-101.8
			SPB1-10	Other Services	Т	0.0	101.8		0.0
			SPB1-11	Pooled Budget Contributions	Т	0.0	0.0	0.0	-101.8
Interdirectorate	Dec	Part funding for hate crime/minorities post	CEO5-2	Grants	Т	-22.0	0.0	0.0	0.0
			SCS2-3	Safer Communities	Т	0.0	22.0	0.0	0.0
		Reallocations following Quarter 2 review of Learning and Development budgets	CEO1-1	Chief Executive's Personal Office	Т	0.0	20.0	0.0	0.0
			EE5-4	Human Resources	Т	-132.1	112.1	0.0	0.0
Grand Total	1		1- <b>-</b> -		1.	-2,667.5			-892.6

Annex 2d

#### VIREMENTS NOTED IN PREVIOUS REPORTS

Directorate	Month of Cabinet	Narration	Budget book	Service Area	Permanent /	Expenditure From /	Expenditure To /	Income From /	Income To /
			line		Temporary				
	meeting					£000	Increase (+) £000		Increase (-) £000
						£000	£000	(+) £000	£000
EE	Sep	Allocation of budget to match planned costs & income	EE5-4	Human Resources	Т	-108.3	32.9		-22.8
		Customers Services estimated staff	EE1-41	Customer & Business	Т	-67.0	0.0	0.0	0.0
		costs re Concessionary Fares call handling 11/12							
			EE5-8	Customer Services	Т	0.0	67.0	0.0	0.0
		One-Off staff costs 11/12	EE1-1	Highways & Transport Management	Т	-99.7	0.0	0.0	0.0
			EE1-31	Infrastructure & Design	Т	0.0			
	Oct	Set budgets for Customer Service Centre - Carers Funding set-up costs	EE5-8	Customer Services	Т	0.0	15.1		
	Nov	Set budgets for Customer Service Centre - Carers Funding recharge 2011/12	EE5-8	Customer Services	Т	0.0	111.3	0.0	-111.3
		Highways Depot Clearance works funded from in-year PT Rev Support Underspend	EE1-32	Operations	Т	0.0	140.0	0.0	0.0
			EE1-44	Public Transport	Т	-140.0	0.0	0.0	0.0
CEF	Jun	Increase salary budget for Independent Chair in North area	CEF2-1	Management & Central Costs	Т	-17.5	0.0	0.0	0.0
			CEF2-4	Safeguarding & Quality Assurance	Т	0.0	17.5	0.0	0.0
	Jul	5/12 budget for the 0.5fte Drugs posts (from the Substance misuse budget which was allocated to the hubs)	CEF1-31	Early Intervention Hubs	Т	-15.0	15.0	0.0	0.0
		Marston/Northway Children's Centre Budget Approval	CEF1-32	Children's Centres and Childcare	Т	-170.2	177.7	0.0	-7.5
		North Oxford Children's Centre Budget Approval	CEF1-32	Children's Centres and Childcare	Т	-188.3	191.6	0.0	-3.3
		Nursery Education Fund Budget for Summer 2011	CEF1-32	Children's Centres and Childcare	Т	0.0	45.4	0.0	-45.4
			CEF4-2	Early Years Single Funding Formula (Nursery Education Funding)	Т	-45.4	0.0	45.4	0.0
		The Roundabout Centre Children's Centre Budget Approval	CEF1-32	Children's Centres and Childcare	Т	-352.0	359.7	0.0	-7.7

Annex 2d (2)

#### VIREMENTS NOTED IN PREVIOUS REPORTS

Directorate	Month of Cabinet	Narration	Budget book line	Service Area	Permanent / Temporary	Expenditure From /	Expenditure To /	Income From /	Income To /
	meeting		line		Temporary	Decrease (-)			
						£000	£000	(+) £000	£000
CEF	Sep	Bicester Children's Centre Budget Approval	CEF1-32	Children's Centres and Childcare	Т	-403.4	404.4	0.0	-1.0
		Budget for Integrated Youth Support Service Strategic Lead for April to May 2011	CEF1-1	Management & Central Costs	Т	-16.1	0.0	0.0	0.0
			CEF2-6	Youth Offending Service	Т	0.0			
		Children's Centre Budget Approval	CEF1-32	Children's Centres and Childcare	Т	-162.1	187.0		
		Early Intervention Service funded posts are not due until September (1)	CEF1-31	Early Intervention Hubs	Т	0.0	29.5	0.0	0.0
			CEF2-6	Youth Offending Service	Т	-29.5	0.0	0.0	0.0
		Early Intervention Service funded posts are not due until September (2)	CEF1-31	Early Intervention Hubs	Т	-21.6	29.5	0.0	
			CEF2-6	Youth Offending Service	т	-7.9	0.0	0.0	0.0
		Florence Park Children's Centre Budget Approval	CEF1-32	Children's Centres and Childcare	Т	-365.4	372.1		
		Reversal of Early Intervention Service funded posts not due until September (1)	CEF1-31	Early Intervention Hubs	Т	-29.5	0.0	0.0	0.0
		( )	CEF2-6	Youth Offending Service	Т	0.0	29.5	0.0	0.0
		Safeguarding Admin post April to August 2011	CEF1-31	Early Intervention Hubs	Т	-8.5			
			CEF1-34	Engagement in Education, Employment & Training (EEET)	Т	0.0	8.5	0.0	0.0
		The Orchard Children's Centre Budget Approval	CEF1-32	Children's Centres and Childcare	Т	-197.0	206.0	0.0	-9.1
		Willow Tree Children's Centre Budget Approval	CEF1-32	Children's Centres and Childcare	Т	-144.3	146.5	0.0	-2.2
		SENSS equipment budget	CEF1-22	SEN Support Services (SENSS)	Т	0.0	9.7		
			CEF3-1	Children, Education & Families Management & Central Costs	Т	-9.7	0.0	0.0	0.0
		Early Intervention Management - temp budget changes	CEF1-1	Management & Central Costs	Т	-82.2	0.0	0.0	0.0
			CEF1-31	Early Intervention Hubs	Т	0.0	11.8	0.0	
			CEF1-41	Educational Transformation & Effectiveness	Т	0.0	56.3		0.0
			CEF1-52	School Organisation & Planning	Т	0.0	14.0	0.0	0.0

Annex 2d (2)

Page 34

#### VIREMENTS NOTED IN PREVIOUS REPORTS

Directorate	Month of Cabinet meeting	Narration	Budget book line	Service Area	Permanent / Temporary	Expenditure From /	Expenditure To /	From /	Income To /
	meeting					Decrease (-) £000	£000	(+) £000	£000
CEF	Sep	Adjustment for Education Psychology budget - restructure from September	CEF1-23	Identification & Assessment	Т	-248.1	0.0	0.0	0.0
			CEF1-31	Early Intervention Hubs	Т	0.0	248.1	0.0	0.0
		Parenting budget for April to August - from Early Intervention funding.	CEF1-31	Early Intervention Hubs	Т	-30.0	0.0	0.0	0.0
			CEF3-6	Commissioning & Performance	Т	0.0	30.0	0.0	0.0
	Oct	Vire budget to Head of Service to support staffing costs	CEF2-1	Management & Central Costs	Т	0.0	100.0	0.0	0.0
			CEF2-22	Family Placement	Т	-100.0	0.0	0.0	0.0
		Staff movement from SCT101 to Family Placement Team area budget	CEF2-22	Family Placement	Т	0.0	78.4	0.0	0.0
			CEF2-5	Services for Disabled Children	т	-78.4	0.0	0.0	0.0
		Butterfly Meadows Children's Centre budget approval	CEF1-32	Children's Centres and Childcare	T	-163.2	163.9		-0.7
		Contribution towards post with pay protection for Advocacy Co-ordinator	CEF1-31	Early Intervention Hubs	Т	-4.7	0.0		0.0
			CEF2-4	Safeguarding & Quality Assurance	Т	0.0			0.0
	Nov	Transfer Continuing Professional Development budget to the Music Service	CEF1-41	Educational Transformation & Effectiveness	Т	0.0	9.3	0.0	0.0
			CEF3-6	Commissioning & Performance	Т	-9.3	0.0		0.0
		Positive Activities budget September to March	CEF1-31	Early Intervention Hubs	Т	0.0	109.6	0.0	0.0
			CEF1-33	Youth & Inclusion Services	Т	-155.6	46.0		0.0
		EDAS 11-12 BUDGET TIDY	CEF1-41	Educational Transformation & Effectiveness	Т	-986.0	1,031.5		-45.5
		ICT STAFFING BUDGET	CEF1-41	Educational Transformation & Effectiveness	Т	-85.0	114.4		-29.4
		Transformation Staffing budgets	CEF1-41	Educational Transformation & Effectiveness	Т	-90.1	97.4		-7.3
		Restructure of Children's Social Care disabilities service	CEF2-1	Management & Central Costs	Т	-129.2	0.0		0.0
			CEF2-5	Services for Disabled Children	Т	-31.4	160.5		0.0
		Business and skills budget tidy	CEF1-6	Business & Skills (Previously 14-19 Team (Young People's Learning Agency Transfer))	Т	-36.0	30.0	6.0	0.0

#### VIREMENTS NOTED IN PREVIOUS REPORTS

Directorate	Month of	Narration	Budget book	Service Area	Permanent /		Expenditure		Income
	Cabinet		line		Temporary	From /	To /	From /	To /
	meeting					Decrease (-)	Increase (+)	Decrease	Increase (-)
						£000	£000	(+)	£000
								£000	
SCS	Jun	Budget tidy within LD Pool Memo a/c	SPB4-1	Personalisation/Ongoing Support	P	-0.3	0.0	0.0	0.0
			SPB4-5	LD Partnership Boards	Р	0.0	0.3	0.0	0.0
		Expenditure and income budgets for	SCS2-1	Fire & Rescue Service	Т	0.0	8.0	0.0	
		Bucks Fire & Rescue contribution to							
		salary							
		Increase PCT contribution to LD Pool -	SPB4-1	Personalisation/Ongoing Support	Р	0.0	77.9	0.0	0.0
		CQUIN Interest		3 - 3 - 4 - 4 - 4 - 4 - 4 - 4 - 4 - 4 -					
			SPB4-6	Carers Grant	Р	0.0	15.0	0.0	
			SPB4-8	Contribution to LD Pooled Budget	Р	0.0	0.0	0.0	-92.9
		PCT Funding for Chipping Norton Beds	SPB1-11	Pooled Budget Contributions	Р	0.0	0.0	0.0	-966.5
			SPB1-5	Health Funded Services	Р	0.0	966.5	0.0	0.0
	Jul	Equipment cost centres' tidy up	SPB3-1	Equipment	Р	-1,252.2			
		Internal Home Support income budget	SPB1-4	Internal Services	Т	0.0	190.0	0.0	
		for personal budget clients							
		Re-allocation of additional NHS funding	SPB1-1	Personal Budgets	Р	-1,000.0	0.0	0.0	0.0
			SPB1-11	Pooled Budget Contributions	Р	0.0	0.0	1,000.0	0.0
			SPB2-1	Personal Budgets	Р	0.0	1,000.0	0.0	
			SPB2-4	Contributions	Р	0.0	0.0	0.0	-1,000.0
		Set up an income and expenditure	SCS1-3B	Pooled Budget Contributions	Т	0.0	39.9	0.0	-39.9
		budget for income received from the							
		PCT for Carers Breaks							
	Sep	Life of Your Own budget split by	SPB1-10	Other Services	Р	-245.5	245.5	0.0	0.0
		locality OP Transfers from Personal Budgets	SPB1-1	Demonal Budgete	D	-558.7	0.0	0.0	0.0
		to Day Centres 2011-1	3PD 1-1	Personal Budgets	P	-000.7	0.0	0.0	0.0
		to Day Centres 2011-1	SPB1-4	Internal Services	P	-71.1	695.3	0.0	-65.5
		PCT virement	SPB1-4 SPB1-5	Health Funded Services	P	-680.0			
			SPB1-5 SPB2-3	Health Funded Services	P	-680.0			
		Do allocation of Dudgets within LD			P				
		Re-allocation of Budgets within LD Pool	SPB4-1	Personalisation/Ongoing Support	P	-390.0	1,317.9	0.0	0.0
			SPB4-2	External Contracts	Р	-341.3	1,071.8	0.0	0.0
			SPB4-7	Other Services	Р	-2,271.9			

Annex 2d (2)

#### VIREMENTS NOTED IN PREVIOUS REPORTS

Directorate	Month of Cabinet	Narration	Budget book line	Service Area	Permanent / Temporary	Expenditure From /	Expenditure To /	Income From /	Income To /
	meeting					£000	Increase (+) £000	Decrease (+) £000	Increase (-) £000
SCS	Sep	SLA Budget increased due to delay in transition of Internal Services to PBs	SPB4-1	Personalisation/Ongoing Support	Т	-2,650.8	0.0	0.0	0.0
			SPB4-4	Recharges from OCC Services	Т	0.0	2,650.8	0.0	0.0
		Transfer of Acquired Brain Injury Budget (PCT) from OP to PD		Health Funded Services	Р	-2,118.3	0.0	0.0	
			SPB2-3	Health Funded Services	Р	0.0	2,118.3	0.0	
		Move budget to meet transition costs	SPB1-4	Internal Services	Р	-212.5	212.5	0.0	0.0
		Transfer of Acquired Brain Injury Income (PCT) from OP to PD	SPB1-11	Pooled Budget Contributions	Р	0.0	0.0	2,118.3	0.0
			SPB2-4	Contributions	P	0.0	0.0	0.0	-2,118.3
		To adjust the budget lines - increase in PCT contribution to the Pool	SPB1-11	Pooled Budget Contributions	Ρ	0.0	0.0	0.0	-140.0
			SPB1-8	Prevention & Early Support	Р	0.0	100.0	0.0	0.0
				Staffing & Infrastructure Costs	Р	0.0	40.0	0.0	
		PCT virement to Personal Budgets (1)		Health Funded Services	Р	-101.6	114.1	0.0	
			SPB2-3	Health Funded Services	Р	-35.0	22.5	0.0	0.0
		PCT virement to Personal Budgets (2)	SPB1-11	Pooled Budget Contributions	Р	0.0	0.0	0.0	-12.5
			SPB2-4	Contributions	Р	0.0	0.0	12.5	0.0
		Transfering the budget to PCT's admin cost centre to fund ABIA position	SPB1-9	Staffing & Infrastructure Costs	Ρ	-40.0	40.0	0.0	0.0
		Transfer of addnl ASC money received from DoH for 2011/12 to the OPPD Pooled Equipment budget	SPB3-1	Equipment	Т	0.0	84.0	0.0	0.0
			SPB3-2	OCC Contribution	Т	0.0	0.0	0.0	-84.0

#### VIREMENTS NOTED IN PREVIOUS REPORTS

Directorate	Month of	Narration	Budget book	Service Area	Permanent /	Expenditure			Income
	Cabinet		line		Temporary	From /	To /	From /	To /
	meeting						Increase (+)	Decrease	
						£000	£000	(+)	£000
								£000	
SCS	Oct	Assisted Technology Carers Bid	SCS1-1A	Prevention & Early Support	Т	-6.0			0.
			SCS1-1C	Social Work & Commissioning	Т	0.0	6.0	0.0	0.
		Assisted Technology Carers Bid - move from SKT321 to SPT562	SCS1-1A	Prevention & Early Support	Т	0.0	6.0	0.0	0.
			SCS1-1C	Social Work & Commissioning	Т	-6.0	0.0	0.0	0.
		Tidy up of PCT budget	SPB1-5	Health Funded Services	Р	-154.7	154.7	0.0	0.
			SPB2-3	Health Funded Services	Р	-145.4	145.4		0.
		Budget tidy up	SPB1-10	Other Services	Р	-48.6	48.6	0.0	0.
	Nov	£1.5m reablement and home support NHS funds	SPB1-1	Personal Budgets	Т	0.0	1,500.0	0.0	0.
			SPB1-11	Pooled Budget Contributions	Т	0.0	0.0	0.0	-1,500.
		Budget tidy up following JMG agreement on the use of additional funds from NHS	SCS1-1A	Prevention & Early Support	Т	0.0	54.0	0.0	0.
			SCS1-1E	Pooled Budget Contributions	Т	-54.0	0.0		0.
			SPB1-1	Personal Budgets	Т	0.0	1,722.1	0.0	0.
			SPB1-10	Other Services	Т	-2,734.0	850.0		0
			SPB1-11	Pooled Budget Contributions	Т	0.0	0.0	54.0	0
			SPB1-3	Contracted Services	Т	0.0	107.9		0.
			SPB3-1	Equipment	Т	0.0	54.0	0.0	0.
			SPB3-2	OCC Contribution	Т	0.0			-54.
		To adjust the budget lines the increase in PCT contribution to the Pool.	SPB2-3	Health Funded Services	Т	0.0	140.0	0.0	0.
			SPB2-4	Contributions	Т	0.0	0.0	0.0	-140.
		Transfer of Carers funding to Mental Health Pool	SCS1-1A	Prevention & Early Support	Т	-30.0	0.0	0.0	0.
			SCS1-3B	Pooled Budget Contributions	Т	0.0	30.0	0.0	0
Interdirectorate	Jun	Change Fund funding for the Capital Resources part 2 project CFB053	CEO1-2	Change Fund	Т	-18.7	0.0	0.0	0
			EE4-1	Business Improvement	T	0.0	18.7	0.0	0

#### VIREMENTS NOTED IN PREVIOUS REPORTS

Directorate	Month of Cabinet meeting	Narration	Budget book line	Service Area	Permanent / Temporary	Expenditure From /	Expenditure To / Increase (+)	Income From /	Income To / Increase (-
	meeting					£000	£000	(+) £000	£000
Interdirectorate	Jul	Change Fund CFB062: E&E Oxfordshire Broadband	CEO1-2	Change Fund	Т	-20.0	0.0	0.0	0
			EE2-3	Economy, Spatial Planning & Climate Change	Т	0.0	20.0	0.0	
		Change Fund CFB063: ICT - Business Continuity and Disaster Recovery	CEO1-2	Change Fund	Т	-150.0	0.0	0.0	0.
			EE3-1	Corporate Property	Т	0.0	150.0	0.0	0.
		Change Fund CFB064: Trading Standards Oxon Bucks Partnership	CEO1-2	Change Fund	Т	-25.0	0.0	0.0	0.
			SCS2-5	Trading Standards	Т	0.0			
	Sep	SCS transfer to CEF Continued Professional Development Budget	CEF3-6	Commissioning & Performance	Т	0.0			
			SCS3-1	Resource Management	Т	-9.3			-
		Temporary funding for Direct Payment monitoring post in Payments Team	EE5-3	Financial and Management Accounting	Т	0.0	27.3	0.0	0.
			SCS1-1C	Social Work & Commissioning	Т	-27.3	0.0	0.0	0.
		Contribution to Corporate Finance training budget	CEO1-1	Chief Executive's Personal Office	Т	0.0			0.
			EE5-3	Financial and Management Accounting	Т	-7.0			-
		Virement of salary budget from Organisation Development	CEO2-3	Organisational Development	Т	-22.2			
			EE5-4	Human Resources	Т	0.0			-
		Workforce initiatives funding 2 apprentices	CEO2-3	Organisational Development	Т	-10.0			-
			EE5-4	Human Resources	Т	0.0			
	Oct	CFB065 HRMAT (HR Management Advice Team) increased workload	CEO1-2	Change Fund	Т	-22.0			
			EE5-4	Human Resources	Т	0.0			
		Virement of budget to fund Oxfordshire Employment Service post to assist in creating jobs for people with disabilities	CEO2-3	Organisational Development	T	-4.6	0.0	0.0	0.
			SCS1-4E	Employment Services	Т	0.0	4.6	0.0	0.

#### VIREMENTS NOTED IN PREVIOUS REPORTS

Directorate	Month of	Narration	Budget book	Service Area	Permanent /	Expenditure	Expenditure	Income	Income
	Cabinet		line		Temporary	From /	To /	From /	To /
	meeting					Decrease (-)	Increase (+)	Decrease	Increase (-)
	_					£000	£000	(+)	£000
								£000	
Interdirectorate	Nov	Virement of budget to fund salary subsidy for vulnerable Social Care apprentices	CEO2-3	Organisational Development	Т	-4.5	0.0	0.0	0.0
			EE5-4	Human Resources	Т	0.0	4.5	0.0	0.0
CEO	Jul	Change Fund CFB032: Lead Oxfordshire part 3	CEO1-2	Change Fund	Т	-213.3	0.0	0.0	0.0
			CEO2-3	Organisational Development	Т	0.0	213.3	0.0	0.0
	Oct	CFB061 Starters, Leavers, Movers form	CEO1-2	Change Fund	Т	-10.0	0.0	0.0	0.0
			CEO2-1	Strategic Human Resources	Т	0.0	10.0	0.0	0.0
		CFB066 joint initiative between Legal Services and Trading Standards	CEO1-2	Change Fund	Т	-7.0	0.0	0.0	0.0
			CEO4-1	Legal Services	Т	0.0	7.0	0.0	0.0
Grand Total						-20,696.3	24,113.2	3,334.4	-6,751.4

Page 40

Annex 2d (2)

## **Supplementary Estimates**

#### SUPPLEMENTARY ESTIMATES REQUESTED THIS REPORT

Directorate	Month of	Narration	Budget book line	Service Area	Permanent /	Expenditure	Expenditure	Income	Income
	Cabinet				Temporary	From /	To /	From /	To /
	meeting					Decrease (-)	Increase (+)	Decrease	Increase (-)
						£000	£000	(+)	£000
								£000	
CEF		Asylum fortuitous 2010/11 grant income returned to balances	SM	Strategic Measures	Т	0.0	0.0	68.0	0.0
			CEF2-23	Children Looked After (Including Asylum)	т	0.0	0.0	0.0	-68.0
			CEFZ-23	Children Looked Alter (including Asylum)	1	0.0			
Grand Total						0.0	0.0	68.0	-68.0

				Redundanc	<b>y Costs 2010/1</b> 1				
Directorate			Directorate		Funded by Efficiency Reserve				Total
	Actual	Known	Estimated	Total	Actual	Known	Estimated	Total	
	Payments made		Provision		Payments	payments	Provision		
	to individuals in year	year			made to individuals in	accrued for in year			
	year	year			year	in year			
	£m	£m	£m	£m	£m	£m	£m	£m	£m
Children, Education & Families									
- National Strategies & EDAS		1.255		1.255				0.000	
- Business Strategy			1.958					0.000	
- Student Support	0.030			0.030				0.000	
- Other		0.093		0.093				0.000	3.336
Social & Community Services									
- Restructure of Adult Social Care				0.000			2.917	3.514	
- Cultural & Community Development		0.015		0.015				0.049	3.630
- Community Safety				0.000	0.067			0.067	
Oxfordshire Customer Services	0.282			0.282	0.287			0.287	0.569
Chief Executive's Office	0.564			0.564				0.000	0.564
Environment & Economy	0.170	0.338		0.508	0.182			0.182	0.690
Total	1.046	1.701	1.958	4.705	1.053	0.129	2.917	4.099	8.789

	Redundancy Costs 2011/12									
Directorate		Funded by	Directorate		Fu	unded by Effic	iency Reserve		Total	
	Actual Funded	Actual costs	Actual costs	Total	Actual	Actual costs	Actual costs	Total		
	by Directorate	relating to	charged		Payments	relating to	charged	Funded		
		2010/11	against 2010/11		made to	2010/11	against			
		accrual	Provision		individuals in	accrual	2010/11			
					year		Provision			
	£m	£m	£m	£m	£m	£m	£m	£m	£m	
Children, Education & Families										
- National Strategies & EDAS		1.001		1.001				0.000		
- Business Strategy				0.000				0.000		
- Student Support				0.000				0.000		
-Other			0.578	0.578				0.000	1.579	
Social & Community Services										
- Restructure of Adult Social Care	0.070			0.070	0.110	0.049	0.892	1.051		
- Cultural & Community Development	0.006	0.015		0.022				0.000		
- Community Safety	0.003			0.003				0.000	1.145	

Oxfordshire Customer Services	0.015	C)4	.6	0.015				0.000	Annex 3 0.015
Chief Executive's Office				0.000				0.000	0.000
Environment & Economy	0.058	0.338		0.396				0.000	0.396
Total	0.152	1.354	0.578	2.084	0.110	0.049	0.892	1.051	3.135

#### October Financial Monitoring and Business Strategy Delivery Report CABINET - 20 December 2011 EARMARKED RESERVES & PROVISIONS

Γ		201	1/12		September	Change in	
Earmarked Reserves	Balance at	Move		Balance at	2011	Closing	
	1 April	Contributions	Contributions	31 March	Balance at	Balance	
	2011	from Reserve	to Reserve	2012	31 March	Forecast	Commentary
	£000	£000	£000	£000	£000	£000	
Children, Education & Families							
Primary	12,583			12,583	12,583	0	
Secondary	7,698			7,698	7,698	0	
Special	1,288			1,288	1,288	0	
Sub-total schools' revenue reserves	21,569	0	0	21,569	21,569	0	
	21,000	Ŭ	Ů	21,000	21,000	Ŭ	
School Loans	-1,187			-1,187	-1,187	0	
Total schools' reserves	20,382	0	0	20,382	20,382	0	
Schools' Contingency	-14			-14	-14		
Schools' Partnerships	290			290	290		
Schools' Insurance	265			265	290		
		100					
Youth Management Committee	308	-188		120	120		
Supply Cover	260			260	260		
Oxfordshire Rural Children's Centres	18			18	18		
Safeguarding Board	122			122	122		
Youth Support Service - computer system	139	-49		90	90		To be renamed EIS Equipment reserve
Residential Centres	95			11	11		
Youth Offending Service	147	-147		0	0		To fund 4.5 FTE members of staff for the year
Joint Use Reserve	171			171	171		
CEF Directorate Total	22,183	-468	0	21,715	21,715	0	
Social & Community Services							
Cultural Services General	69		59	128	128	0	
ICT/Digitisation projects	851		132	983	983	0	
							Provision for updating of software/hardware to maintain an effective library management system.
Vehicle Renewals	107		52	159	159	0	
Donations	25	-1		24	24	0	
Older People Pooled Budget and Learning	1,424	-1,424		0	0	0	Utilisation of Winter Pressures funding.
Disabilities Pooled Budget Reserve							
OSJ Client Income Reserve	64			64	64	0	
Personal Budgets	188			188	188	0	
S117 Reserve	23			23	23	0	
Fire & Rescue							
Securing Water Supplies	27		10	37	27	10	
Protective Clothing	39		51	37 90	90		
						0	
Breathing Apparatus Equipment Communications Fund	217 84		10 20	227	227 104	0 0	
		1 100		104			
Vehicles	457	-1,122	870	205	207	-2	
11	160	-131		29	30	-1	
	26			26	26	0	
Rescue Equipment					E70	0	
Fire Control	377		201	578	578		
	377 139 25		201 25	578 139 50	578 139 50	0	

#### October Financial Monitoring and Business Strategy Delivery Report CABINET - 20 December 2011 EARMARKED RESERVES & PROVISIONS

		2011/12			September	Change in	
Earmarked Reserves	Balance at	Move		Balance at	2011	Closing	
	1 April	Contributions	Contributions	31 March	Balance at	Balance	
	2011	from Reserve	to Reserve	2012	31 March	Forecast	Commentary
	£000	£000	£000	£000	£000	£000	
Emergency Planning	10			10	10		
Vehicle Renewals	42			42	42	0	
Trading Standards							
Vehicles Replacement Reserve	7			7	7	0	
Trading Standards Reserve	12			12	12	0	
Gypsy & Traveller Services - Site Refurbishment	198			198	198	0	
						-	
						_	
SCS Directorate Total	4,561	-2,678	1,430	3,313	3,306	7	
Environment & Economy							
Countryside Ascot Park	18			18	18	0	
Carbon Reduction	60			60	60	0	
SALIX Repayments	129			129	129	0	
Highways Winter Maintenance	18			18	18	0	
Dix Pit WRC Development	13			13	13		
Oxfordshire Waste Partnership Joint Reserve	121			121	121	0	
Transport	250			250	250	0	
Tourism Signs	102			102	102	0	
On Street Car Parking	1,093			1,093	1,093	0	Anticipated to have a net nil movement to/from reserve, but it is dependent on the new charges. W could see a contribution to reserve by the end of the year.
Dix Pit Engineering Works	866	-322	167	711	711	0	Used to fund construction of cell 3K, Dix Pit
Waste Management	1,913	-2,070	1.937	1,780	1.780	0	Used to support the bid & planning costs of the Waste Treatment Project
Landfill Allowance Trading Scheme	327	2,070	1,007	327	327	0	
Vehicle Renewals	61			61	61	0	
Capital Salaries transfer	53			53	53	0	
Property Disposal Costs	115			115	115	0	
Developer Funding (Revenue)	191			191	191	0	
West End Partnership	218	-75		143	143	0	
Oxfordshire Customer Services							<u> </u>
Development Reserve	472	-472		0	0	0	Used to fund projects which will contribute to the business strategy
Money Management Reserve	40			40	40	0	Contingency in case of an overspend if income received is less than budget
Oxfordshire - Buckinghamshire partnership	332			0	0	0	To be spent by the partnership
Food with Thought / QCS Cleaning	1,409	-526	300	1,183	1,183	0	To be used to invest in the business plus a contingency for unforseen costs
Customer Service Centre Reserve Schools ICT	1,883			866	866	0	Project funding
	10	-10		0	0	0	
EE Directorate Total	9,694	-4,824	2,404	7,274	7,274	0	
Chief Executive's Office							
Change Fund	869	-522	308	655	655	0	See paragraph 11 of the report
CIPFA Trainees	36		500	36	000	0	This provides cover for any unbudgeted CIPFA trainee costs - pay costs fluctuate according to t
	00			50	36	Ŭ	gualification level that the current trainees have reached.
Council Elections	207			207	207	0	This will be used for the 2013 election
FMSIS Audit	27	-27		0	0	0	To be used for school audits
Registration Service	180			180	180	0	To be used for refurbishing the Registration buildings and facilities
CEO Directorate Total	1,319	-549	308	1,078	1,078	0	
CEO Directorate Total	1,319	-549	308	1,078	1,078	0	

#### October Financial Monitoring and Business Strategy Delivery Report CABINET - 20 December 2011 EARMARKED RESERVES & PROVISIONS

2011/12						Change in	
Earmarked Reserves	Balance at	Move	ement	Balance at	2011	Closing	
	1 April	Contributions	Contributions	31 March	Balance at	Balance	
	2011	from Reserve	to Reserve	2012	31 March	Forecast	Commentary
	£000	£000	£000	£000	£000	£000	
Corporate							
Insurance Reserve	6,249	-2,400		3,849	3,849	0	
Carry Forward Reserve	9,891	-9,891	4,640	4,640	2,605	2,035	
Capital Reserve	16,579			16,579	16,579	0	
Other Reserves	-1			-1	-1	0	
LABGI Reserve	496			496	496	0	
Budget Reserve - Agreed 2009	6,107	-6,107	4,361	4,361	4,361	0	
Efficiency Reserve	3,776	-589	6,670	9,857	9,857	0	
Prudential Borrowing Reserve	3,885		1,250	5,135	5,135	0	
Corporate Total	46,982	-18,987	16,921	44,916	42,881	2,035	
Total	84,739	-27,506	21,063	78,296	76,254	2,042	

# October Financial Monitoring and Business Strategy Delivery Report CABINET - 20 December 2011 Forecast Revenue Balances

Date		Forecast £m	2011/12 £m	<b>Budget 2011/12</b> £m
	Provisional outturn 2010/11	14.059	~	13.056
	Local Area Agreement (LAA) Performance Reward Grant	0.678		
	County Fund Balance		14.737	13.056
	Planned Contribution to Balances		1.619	1.619
I	Original forecast outturn position 2010/11	_	16.356	14.675
	Additions			
Aug-11	<b>Calls on balances deducted</b> Foster Care Loan Skills LAA Reward Grant PRG for Broadband project	-0.012 -0.339 -0.116	0.000	0.000
Aug-11	PRG for OCVA (Oxfordshire Community Voluntary Association) & ORCC (Oxfordshire Rural Community Council)	-0.107		
Aug-11	PRG for District Council Partnerships	-0.116		
	Total calls on balances	_	-0.690	-2.000
	:			
	Net Forecast Balances		15.666	12.675
	Total budget requirement		408.616	408.616
	Provisional balances as a % of budget requirement		3.83%	3.10%

CA6 Net ForecastBalances	15.666	
Calls on balances agreed but not actioned		
	0.000	
<b>Calls on balances requested in this report</b> Asylum fortuitous 2010/11 grant income returned to balances	0.068	
	0.000	
Revised Forecast Outturn position	15.734	

Annex 5

## Pooled Budgets

#### Older People, Physical Disabilities and Equipment Pool

Last Month Budget	Latest Budget		Forecast Variance October 2011	Forecast Variance September 2011	Change in Variance
£m	£m		£m	£m	£m
		Council Elements			
		Older People			
51.220	50.376	Care Homes	+0.270	+0.337	+0.067
27.271	27.736	Community Support Purchasing Budget	-1.516	-0.815	-0.701
78.491	78.112	Total Older People	-1.246	-0.478	-0.768
		Physical Disabilities			
2.546	2.546	Care Homes	+0.534	+0.480	+0.054
4.190	4.203	Community Support Purchasing Budget	+1.267	+1.253	+0.014
6.736	6.749	Total Physical Disabilities	+1.801	+1.733	+0.068
0.881	1.085	Equipment	+0.272	+0.235	+0.037
86.108	85.946	Total Council Elements	+0.827	+1.490	-0.66
		PCT Elements			
24.843	24.843	Older People	+1.143	+1.314	-0.17
24.843 6.274	6.274	Physical Disabilities	-0.048	-0.074	+0.026
0.308	0.550	Equipment	+0.160	+0.128	+0.032
31.425	31.667	Total PCT Elements	+1.255	+1.368	-0.113
117.533	117.613	Total Older People, Physical Disabilities and Equipment Pool	+2.082	+2.858	-0.77

## Pooled Budgets

#### Learning Disabilities Pool

Last Month Budget	Latest Budget		Forecast Variance October 2011	Forecast Variance September 2011	Change in Variance
£m	£m		£m	£m	£m
		Council Elements			
45.274	45.146	Personal Budgets	+0.606	+0.077	+0.529
17.465	17.615	Other Services	-0.464	0	-0.464
62.739	62.761	Total Council Elements	+0.142	+0.077	+0.065
11.959	11.959	PCT Elements	0	+0.014	-0.014
74.698	74.720	Total Learning Disabilities Pool	+0.142	+0.091	+0.051

#### Government Grant Details - 2011/12

Directorate	Budget Book	In year Adjustments/ New Allocations previously reported	In year Adjustments/ New Allocations reported this month	Latest Allocation
	£m	£m		£m
Children, Education & Families				
Dedicated Schools Grant				0.000
2011/12 Allocation	386.803	-0.570	-6.504	379.729
2010/11 Allocation		2.692		2.692
Pupil Premium	3.400	1.217		4.617
Young People Learning Agency – Sixth Form Funding	27.608			27.608
Young People Learning Agency – SEN	0.491			0.491
Additional Grant - Phonics, Physical Education, Maths & Science Teachers (MAST) and New Opportunties		0.340		0.340
Music	0.640	0.064		0.704
Youth Justice Board		0.924		0.924
Young People's Learning Agency - Young Apprentice		0.033		0.033
Intensive Interventions Programme (DfE)		0.140		0.140
Intensive Interventions Programme (DfE) Sector Advisors		0.015		0.015
Children's Centres Payment by Results Pilot		0.075		0.075
Asylum (UASC & Post 18)		1.328		1.328
Total Children, Education & Families	418.942			418.696
Social & Community Services				
Workstep Grant		0.275		0.275
Total Social & Community Services	0	0.275		0.275
Environment & Economy				
Skills Funding Agency - Adult Education	3.803			3.803
Natural England	0	0.221		0.221
Total Environment & Economy	3.803	0.221	0	4.024
Strategic Measures				
Early Intervention Grant	21.329	0.094		21.423
Learning Disabilities & Health Reform Grant	19.224			19.224
Fire Revenue Grant	0.183			0.183
Community Safety Fund	0.563	0.004		0.567
Lead Local Flood Authority	0.158			0.158
Extended Rights to Free Travel		0.630		0.630
New Homes Bonus	0	0.491		0.491
Council Tax Freeze Grant	7.063	0.004		7.067
Total Strategic Measures	48.520	1.223	0	49.743
Total Grants	471.265	7.756	-6.504	472.738

Oxfordshire County Council's Treasury Management Lending List

as at 2/12/11

Counterparty Name		Lending Limits		
	Standard Limit	Group Limit	Group	Period Limit
	£	£		
PENSION FUND Call Accounts / Money Market Funds				
Lloyds TSB Bank plc - Callable Deposit Account (Pension Fund)	50% Pension Fund Portfolio			1 month
Royal Bank of Scotland Liquidity Select A/c	50% Pension Fund Portfolio			Overnight
Santander UK plc - PF Account	50% Pension Fund Portfolio			1 month
Ignis Sterling Liquidity Fund - (Pension Fund)	50% Pension Fund Portfolio			6 months
Call Accounts / Money Market Funds				
Lloyds TSB Bank plc - Callable Deposit Account	5,000,000	5,000,000	b	1 month
Royal Bank of Scotland - Call A/c	5,000,000			Overnight
Santander UK plc - Main Account	5,000,000	5,000,000	а	1 month
Goldman Sachs Sterling Liquid Reserves Fund	25,000,000			6 months
Deutche Managed Sterling Fund	25,000,000			6 months
Prime Rate Sterling Fund	25,000,000			6 months
Ignis Sterling Liquidity Fund - (County Council)	25,000,000			6 months
Money Market Deposits				
Bank of Montreal	20,000,000			3 months
Bank of Nova Scotia	20,000,000			3 months
Bank of Scotland	5,000,000			1 month
Barclays Bank	15,000,000			3 months
Canadian Imperial Bank of Commerce	20,000,000		1 [	3 months
Commonwealth Bank of Australia	25,000,000			3 months
Debt Management Account Deposit Facility	100% Portfolio			6 months
English, Welsh and Scottish Local Authorities	25,000,000 (per authority)			3 years
HSBC Bank plc	20,000,000			3 months
JP Morgan Chase Bank	20,000,000			3 months
Lloyds TSB Bank plc	5,000,000	5,000,000	b	1 month
National Australia Bank	20,000,000			3 months
National Bank of Canada	10,000,000			3 months
Royal Bank of Canada	25,000,000			3 months
Santander UK plc	5,000,000	5,000,000	а	1 month
Standard Chartered Bank	20,000,000			3 months
Toronto-Dominion Bank	20,000,000			3 months

Annex 8

Financial Monitoring & Business Strategy Delivery Report October 2011 (Cabinet December 2011) Capital Programme 2011/12 to 2015/16

Directorate	Latest Appro (Cabi	oved Capital net October 2		La	atest Forecas	st		Variation			Current Year Expe	nditure Monitor	ing		nce Compared to e (Council Febru	
Directorate	Current Year £'000s	Future Years £'000s	Total £'000s	Current Year £'000s	Future Years £'000s	Total £'000s	Current Year £'000s	Future Years £'000s	Total £'000s	Actual expenditure to date £'000s	Commitments	Expenditure Realisation Rate %	Actuals & Commitments %	Current Year £'000s	Variation £'000s	Use of Resources Variation %
Children, Education & Families 1 - OCC	30,689	145,071	175,760	30,569	145,191	175,760	-120	120	0	15,241	9,898	50%	82%	34,643	-4,074	-12%
Social & Community Services	9,927	13,787	23,714	9,696	15,084	24,780	-231	1,297	1,066	705	2,850	7%	37%	10,521	-825	-8%
Environment & Economy 1 - Transport	23,648	80,746	104,394	22,760	81,637	104,397	-888	891	3	8,078	10,664	35%	82%	19,261	3,499	18%
Environment & Economy 2 - Other Property Development Programmes	4,670	11,642	16,312	3,936	12,376	16,312	-734	734	0	800	591	20%	35%	6,522	-2,586	-40%
Chief Executive's Office	105	20	125	105	20	125	0	0	0	0	0	0%	0%	90	15	17%
Total Directorate Programmes	69,039	251,266	320,305	67,066	254,308	321,374	-1,973	3,042	1,069	24,824	24,003	37%	73%	71,037	-3,971	-6%
Schools Local Capital	7,787	11,308	19,095	7,787	11,308	19,095	0	0	0	5,105	0	66%	66%	6,930	857	12%
Earmarked Reserves	0	57,645	57,645	0	57,626	57,626	0	-19	-19					63	-63	-100%
OVERALL TOTAL	76,826	320,219	397,045	74,853	323,242	398,095	-1,973	3,023	1,050	29,929	24,003	40%	72%	78,030	-3,177	-4%

Financial Monitoring & Business Strategy Delivery Report October 2011 (Cabinet December 2011) Capital Programme 2011/12 to 2015/16

CA6

In-year Expenditure Forecast Variations

-				
Project/ Programme Name	Previous 2011/12 Forecast *	Revised 2011/12 Forecast	Variation	Variation Comments
	£'000s	£'000s	£'000s	
Children, Education & Families				
Bayards (New Scheme) - replacement of existing buildings and additonal space to meet basic need	150	50	-100	-100 Future years phasing updated.
Other Small Changes			-20	
CE&F TOTAL IN-YEAR VARIATION			-120	
Social & Community Services				
Adult Social Care IT Infrastructure	134	0	-134	Corporate funding of £130k towards Adult Social Care Management System Upgrade to replace Prudential
				Borrowing.
Uther Small Changes			-97	
S&CS TOTAL IN-YEAR VARIATION			-231	
Environment & Economy (excluding Transport)	sport)			
Kidlington WRC	750	150	-600	A number of potential implications that could cause delay or cost increase are currently being investigated, the outcomes of which will be reported accordingly
Asset Strategy Implementation Programme	129	25	-104	
Other Small Changes			-30	
E&E (EXCLUDING TRANSPORT) TOTAL IN-YEAR VARIATION			-734	
Highways & Transport				
A44 Crossing, Yarnton	345	32	-313	Delay in start date due to conflict with other works in the area
Didcot Station Forecourt	1,037	722	-315	Projected start date Jan 2012
Integrated Transport Future Programme- LTP3	214	114	-100	Allocated to schemes through LTP3 (see appendix D).
Other Small Changes			-160	
HIGHWAYS & TRANSPORT TOTAL IN- YEAR VARIATION			-888	
CAPITAL PROGRAMME TOTAL IN-YEAR			-1,973	

\* As approved by Cabinet 18 October 2011

Page 54

Financial Monitoring & Business Strategy Delivery Report October 2011 (Cabinet December 2011) Capital Programme 2011/12 to 2015/16

CA6

**New Schemes and Budget Changes** 

-		Revised		
Project/Programme Name Iotal Budget * £'000s			Variation £'000s	Variation Comments £'000s
Children, Education & Families				
CE&F TOTAL PROGRAMME SIZE			0	
Social & Community Services				
New Schemes				
Bicester Library (	0	1,200	1,200	
	-	319	-134	-134 Corporate tunding of £130k towards Adult Social Care Management System Upgrade to replace Prudential Borrowing.
S&CS TOTAL PROGRAMME SIZE			1,066	
Environment & Economy (excluding Transport)				
E&E (EXCLUDING TRANSPORT) TOTAL PROGRAMME SIZE VARIATION			0	
Highways & Transport				
Budget Changes Other Small Changes			3	
HIGHWAYS & TRANSPORT TOTAL PROGRAMME SIZE VARIATION	$\mid$		ы	
CAPITAL PROGRAMME TOTAL PROGRAMME SIZE VARIATION	$\left  \right $		1,069	

\* As approved by Cabinet 18 October 2011

Page 56

This page is intentionally left blank

Division(s):N/A

# CABINET – 20 DECEMBER 2011

CA7

# BUSINESS STRATEGY AND SERVICE & RESOURCE PLANNING 2012/13 – 2016/17

# **Report by Assistant Chief Executive & Chief Finance Officer**

# Introduction

- This is one in a series of reports on the Service and Resource Planning process for 2012/13 to 2016/17, providing councillors with information on budget issues for 2012/13 and the medium term. The report includes updated Directorate Business Strategies, along with a summary of the changes to the pressures and savings contained therein. It also provides an update on Government consultations and announcements; sets out the review of charges and provides a draft Capital Strategy, Corporate Asset Management Plan and Transport Asset Management Plan.
- 2. The report to Cabinet in September 2011 set out a number of consultations and the potential impact on the Council highlighting the uncertainties and the level of risk those uncertainties formed. The impact of most of these remains unclear but updates and details of new consultations are included in this report.
- 3. The following annexes are attached:

Annex 1	<ul> <li>a) Detail of previously agreed pressures/funding in current MTFP for 2012/13– 2014/15</li> </ul>						
	b) Detail of previously agreed savings in current MTFP for						
	2012/13 – 2014/15						
Annex 2	Changes to Business Strategies & MTFP by Directorate						
Annex 3	Updated Business Strategies 2012/13 – 2014/15:						
	a) Children, Education & Families						
	b) Adult Social Care						
	c) Community Services						
	<ul> <li>d) Community Safety and Fire &amp; Rescue Service</li> </ul>						
	e) Environment & Economy						
	f) Chief Executive's Office						
Annex 4	Review of Charges 2012/13						
Annex 5	Draft Capital Strategy						
Annex 6	Draft Corporate Asset Management Plan (CAMP)						
Annex 7	Draft Transport Asset Management Plan (TAMP)						
Annex 8	a) Capital Prioritisation Principles						
	b) Capital Prioritisation Assessment						

# Medium Term Financial Plan 2012/13 – 2016/17

4. The table below sets out the draft budget requirement for 2012/13 as per the MTFP 2011/12 to 2015/16 and shows the latest position for both financing and expenditure. Changes from the MTFP for both 2011/12 and over the medium term are explained in the ensuing paragraphs.

Draft Budget 2012/13	MTFP £m	Latest £m	Change £m
Formula Grant	108.2	105.7	-2.5
Council Tax Precept	292.0	284.3	-7.7
Council Tax surpluses/deficits	1.6	1.6	0
Funding – Budget Requirement	401.8	391.6	-10.2
Base (2011/12 budget)	408.6	408.6	0
Inflation	6.1	6.2	0.1
Function and Grant Changes	0.3	0.3	0
Previously Agreed Budget Changes and Allowed Variations	-13.2	-13.2	0
Variations to the existing MTFP	0	-2.2	-2.2
Council Tax Freeze grant	0	-7.1	-7.1
Contribution from Efficiency Reserve	0	-1.0	-1.0
Net Expenditure - Budget Requirement	401.8	391.6	-10.2

# Formula Grant

5. The local government finance settlement for 2011/12 and 2012/13 transfers funding out of Formula Grant to reflect that local authorities would no longer be required to provide services for schools that have become Academies. The original calculations were based on Department for Education (DfE) estimates of 200 schools converting to become Academies each year. These estimates have proven to be far too low and as such the DfE consulted in August on increasing the transfer from local authorities by reducing formula grant in 2012/13. The estimated reduction for 2012/13 is £2.5m, with a further reduction of £1.5m in 2013/14 and 2014/15. The outcome of the consultation is not yet known.

6. An addendum will be produced setting out the impact of the Provisional Settlement. Whilst provisional figures were notified alongside the 2011/12 settlement in January 2011, adjustments relating to Academies may result in a different formula grant figure for 2012/13 than that announced in January 2011.

# Council Tax Freeze Grant

7. On 3 October 2011 the Government announced new support for local authorities to help them freeze council tax for a second year in 2012/13. The new scheme is similar to that provided in 2011/12, in that councils will receive a grant, equivalent to raising their 2011/12 council tax by 2.5%. Unlike the grant for 2011/12, the freeze grant for 2012/13 will involve a single one-off payment. With a projected taxbase of 244,690, the indicative one-off grant for the Council will be £7.106m. The implication of one-off funding in 2012/13 is that it needs to be replaced on an on-going basis in 2013/14 resulting in a pressure of £7.106m in that year.

# Taxbase and Collection Fund

- 8. The taxbase represents the number of properties Council Tax can be collected from. The existing MTFP assumes an increase of 0.75% for 2012/13. Preliminary information from the district councils indicates that the increase from 2011/12 will only be 0.56%, although the final taxbase will not be confirmed until January 2012. This results in a pressure of £0.549m in 2012/13.
- 9. The County Council receives annually a share of the District Councils Council Tax Collection Fund surpluses or deficits. The amount can vary considerably from year to year and is one off funding. Preliminary information from the District Councils indicates that £3.6m might be available for 2012/13 compared to £1.6m included in the MTFP. However, the final figures will not be confirmed until 17 January 2012 and could vary considerably either up or down from the provisional estimate. Therefore this potential additional funding has not been reflected in the table above. Consideration of how any surplus will be utilised will be made once the final figure has been confirmed.

# Inflation

- 10. As part of the emergency budget in June 2010, the Chancellor announced a two year freeze on all public sector pay for 2011/12 and 2012/13 therefore no pay inflation is provided for in 2012/13. The existing MTFP allows for 2.0% on non pay inflation and 3.0% on specific contracts. In September 2011, the Consumer Price Index (CPI) was 5.2% and the Retail Price Index (RPI) was 5.6%. The September rates are used nationally for a number of increases including rates and pensions. As the rates in September were higher than budgeted this has resulted in a pressure of £0.1m compared to the MTFP.
- 11. Beyond 2012/13, the MTFP allows for inflationary increase of 2.0% for non-pay and 3.0% for contracts. It is not proposed to change these at this stage. Pay inflation in the MTFP for 2013/14 and beyond is 2.5%. In the Autumn Statement the Chancellor announced a 1% cap on public sector pay for 2013/14 and

2014/15. However, he also announced that Departmental budgets will be reduced accordingly. This means that the reduced cost to the council will be offset by reduced Formula Grant funding.

## Variations to the existing MTFP

## Specific Grants

12. The 2010 Spending Review announced the simplification in the specific grant regime, reducing the number from more than 90 to nine with £4bn transferring nationally from Specific Grant into Formula Grant. As a consequence of this, as part of the 2011/12 Service & Resource Planning process, all specific grants with the exception of those nine set out in the Spending Review were assumed to cease. All expenditure relating to specific grants was retained on the assumption that the services they provided were still required, unless savings proposals were agreed to reduce or cease those services. However, a number of additional specific grants were announced after the Council set the budget in February 2011. These additional grants therefore provide additional funding and where the funding has been confirmed as continuing in 2012/13 the income, which totals £2.195m, will be used towards balancing the overall budget.

## 2011/12 Pay Award

13. Linked to the pay freeze in 2011/12, early proposals for employees earning less than £21,000 were to provide a pay award of £250pa. This was subsequently changed and the funding of £0.382m that was not required for a pay award was added to the Efficiency Reserve in 2011/12. This is on-going funding and is available to offset pressures from 2012/13.

## Directorate Business Strategy Changes

14. The process for reviewing the Directorate Business Strategies is explained in detail in the following paragraphs. The financial impact arising from this review, a total of £0.369m, is reflected in the table above.

# Business Strategies 2012/13 – 2014/15 and Service & Resource Planning Process 2012/13 – 2016/17

- 15. Directorate Business Strategies for 2011/12 2014/15 were approved by Council in February 2011 and are consistent with the MTFP. Details of the funding and savings built in for the each Directorate for 2012/13 2014/15 are set out in Annex 1a and 1b.
- 16. Star Chambers took place in October 2011 with follow up sessions in the middle of November 2011. Directorates were asked to reflect on their direction of travel set out in the Business Strategies, to review progress against the strategies and determine whether future plans were expected to be achievable.
- 17. Through this process some changes to the planned savings of £119m in the Business Strategies for 2011/12 to 2014/15 have been identified. These changes relate to the timing or phasing of existing savings, some newly identified pressures and proposed corresponding savings. In the main, the

Strategies are being delivered as planned with the majority of savings for 2012/13 to 2014/15 expected to be achieved.

- 18. Even with thorough forward planning, new pressures emerge which impact on the MTFP due to changes which arise either locally or nationally. Through the Service & Resource Planning process this year some pressures have been identified which relate to:
  - (a) changes to funding such as the Academies transfer and changes in the taxbase;
  - (b) external factors such as increasing energy costs and increased demography for physical disabilities;
  - (c) new responsibilities such as the duty to support young people on remand and a responsibility to develop services for adults with autism under the Autism Act.
- 19. Where changes to the existing plans or new pressures have been identified, new savings have been proposed. All of the changes to the pressures/funding and savings assumed in the existing MTFP along with new pressures and savings proposals which are contained in the Business Strategies, are set out Annex 2. Updated Business Strategies are set out in Annex 3.

Year on Year Changes	2012/13 £m	2013/14 £m	2014/15 £m	Total £m
Children, Education & Families	-0.725	0.125	0.245	-0.355
Social & Community Services	4.094	-0.279	-0.254	3.561
Environment & Economy	-2.600	-0.254	-0.967	-3.821
Chief Executive's Office	-0.400	0	0	-0.400
Funding Changes & Allowed Variations	0.584	4.378	0.856	5.818
Total Variations from current MTFP (+ = shortfall / - = surplus)	0.953	3.970	-0.120	4.803

20. Total changes by Directorate are set out in the table below:

21. The total variations to the MTFP of £0.953m in 2012/13 and £3.970m in 2013/14 are proposed to be funded through use of the Efficiency Reserve in those years.

# **Review of Charges**

22. As part of the work in completing their Business Strategies, service managers have reviewed their charges. Annex 4a sets out the Councils charging policy and an analysis of the changes in income. The proposed charges are set out in detail in Annex 4b & 4c.

# **Government Announcements and Consultations**

- 23. A number of Government announcements and consultations were set out in the report to Cabinet on 20 September 2011. These will all have implications for the Council in 2012/13 or later years. These included:
  - the Local Government Resource Review (LGRR)
  - the Draft National Planning Policy Framework
  - Localising Support for Council Tax in England
  - Pensions
  - Implementation of the 2010/11 Review of Education Capital
  - School Funding Reform: Proposals for a Fairer System
  - Local Authority Central Spend Equivalent Grant (LACSEG)
  - The Funding of Care and Support.
  - Public Health
- 24. Since the September 2011 report further consultations and announcements have been made which have financial implications for the Council. These are set out below.

## Technical Reforms of Council Tax

25. A consultation on Technical Reforms of Council Tax was published by Communities and Local Government (CLG) on 31 October 2011. The consultation paper discusses options in relation to the council tax liabilities of second home owners, and of the owners of empty properties, including proposals which would require primary legislation. Proposals include giving councils the flexibility to reduce or remove council tax relief on second homes and empty homes and allowing them to use the money to keep overall council tax bills down and/or spend on improving frontline services. Councils can already reduce the second homes discount to just 10 per cent. The proposals give councils the local discretion to charge the normal rate of council tax. At this stage it is unclear what the impact on the taxbase and collection fund will be.

Localism Bill

- 26. The Localism Bill received royal assent on 15 November 2011 and legal provision now exists for council tax referendums. CLG have confirmed the intention is to enable the council tax referendum process to be in place for setting 2012/13 council tax levels. However, this will be subject to the successful passage of secondary legislation in parliament during December 2011.
- 27. The 'principles' for Council Tax levels, beyond which a referendum will be triggered, are expected to be announced as part of the local government provisional finance settlement in early December. The Act also requires authorities to set a 'Council Tax Requirement' rather than a Budget Requirement, although the process for calculating the new figure will be similar to that for the Budget Requirement. Full details will be set out by CLG at the same time.

## Autumn Statement

- 28. The Chancellor published his Autumn Statement on 29 November 2011. From this it appears that the four years from 2011/12 to 2014/15 will not be the worst of the funding reductions to the public sector, but that reductions in 2015/16 and 2016/17 will be as much as in the previous four years. This means that a significant real terms cut is anticipated across those two years. This is borne out by detailed examination of the supporting documents to the statement, and it could be worse for local government if health and education are again protected as they have been in the current Spending Review period.
- 29. Further unknown quantities remain in relation to the LGRR and how this will feed through to County Councils in general, and Oxfordshire in particular. We still wait to see if the 2013/14 base line for transfer to the new system will be before or after the floor damping grant; and what the mechanisms will be for allocating resources in two tier authorities. As the LGRR will impact the position going into 2015/16, it is not proposed to change any of the planning assumptions at this point, but when the position on LGRR starts to become clearer in autumn 2012 plans will need to be amended for the later years in the MTFP with consideration of further budget reductions and how those will be achieved at that point.

## New Homes Bonus

- 30. Provisional allocations for New Homes Bonus in 2012/13 have recently been announced. For Oxfordshire this is £0.491m from 2011/12 plus an additional £0.577m, a total of £1.068m. The funding is aimed at ensuring that those authorities which are growing have the funding to ensure that services and facilities can meet the increased need. However, the provisional allocations total £431m nationally, which is £6m more than initial government estimates due to higher than expected housing growth. CLG have stated that the additional £6m will be recouped from local government resource in 2013/14. This means a further reduction in Formula Grant in 2013/14, which based on the proportional distribution between districts and counties, is likely to result in a greater reduction than the allocation made.
- 31. The funding received in 2011/12 has been used to establish a capital rolling fund to facilitate, through forward funding, the timely provision of infrastructure that supports planned growth. Therefore, it is recommended that the funding received from the New Homes Bonus for 2012/13 is also made available for the capital rolling fund.

# Areas under review

32. The following paragraphs give details of the areas that are under review. The updated position on these will be set out in the Service & Resource Planning report to Cabinet in January 2012.

## Strategic Measures

33. The Treasury Management Strategy Statement and the Annual Investment Strategy for 2012/13 will be finalised once the Local Government Finance Settlement is confirmed and capital funding is announced. The 2010 Spending Review changed the way in which capital funding is made available to councils, by changing from supported borrowing (setting a limit on the amount authorities could borrow) to capital grant. The implications of this in the longer term are being considered and will form part of the Treasury Management Strategy Statement. The statement will also set out the forecast Bank Rate, along with a forecast of rates to be achieved on deposits over the medium term. The forecasts for the cost of borrowing and the amount of income expected from deposits will be reflected in the Strategic Measures budget for 2012/13 and over the medium term.

## **Reserves**

33. Forecast reserves totalling £78.3m as at 31 March 2012 are set out in Annex 4 of the 2011/12 Financial Monitoring & Business Strategy Delivery Report (elsewhere on this agenda). £20.4m relates to school balances. £44.9m are corporate reserves, including the Capital Reserve, Budget Reserve and Efficiency Reserve. The level and use of these reserves is being reviewed and will be updated for the Service & Resource Planning report in January 2012.

## **Balances**

34. The Financial Strategy states that balances should be maintained at a level commensurate with identified risks, based on an annual risk assessment. The forecast balances over the medium term in the current MTFP are set out below.

	2011/12	2012/13	2013/14	2014/15
	£m	£m	£m	£m
Estimated Balances at Start of Year	14.1	13.7	14.5	15.5
Budgeted Change in Balances per MTFP	1.6	2.8	3.0	3.0
Total Balances at Start of Year	15.7	16.5	17.5	18.5
Estimated Use of Balances	-2.0	-2.0	-2.0	-2.0
Estimated Balances at End of Year	13.7	14.5	15.5	16.5

35. At the end of 2010/11 balances were £1.0m higher than planned as there were less calls on balances towards the end of the year than anticipated. As a result, balances over the medium term are currently £1.0m higher than the previous risk assessed level. Although an updated risk assessment has not been completed yet, there are additional risks around the implementation of the LGRR from 2013/14 which is likely to require additional balances being held. The outcome of the updated risk assessment will inform the January 2012 Service & Resource Planning report.

# Capital Strategy, Corporate Asset Management Plan and Transport Asset Management Plan

- 36. The draft Capital Strategy attached at Annex 5, sets out the Council's capital investment plans and explains how capital investment contributes to the Council's Vision and Priorities. It shows how the Council prioritises, targets and measures the performance of its capital programme. It also provides the framework for determining capital spending plans and the effective use of the Council's limited capital resources. This Strategy has been reviewed and updated in light of the changing financial and business strategy environments. Although the main policy framework currently remains unchanged, the updated strategy has a stronger emphasis on achieving economic development and business growth. It announces the establishment of the Rolling Fund as a flexible forward funding mechanism in order to unlock future growth by delivering critical infrastructure that support planned developments.
- 37. The draft Corporate Asset Management Plan (CAMP), attached at Annex 6, establishes the role of the Council's property assets in meeting strategic objectives and the business strategy. Although this year's review of the plan proposes that the priorities remain largely the same, the CAMP that will be presented to Cabinet in January 2012 will recommend that there should be a shift and clarification in policy, from reducing the size of the non-school estate by 25% to reducing costs by this amount. This also reflects a proposed shift from a priority of holding property to deliver services, to using our property to help deliver broader objectives of the Council and would also better reflect the likely provisions of the Localism Bill.
- 38. The Transport Asset Management Plan (TAMP), attached at Annex 7, is central to the identification of highway maintenance strategies and the development of the new Transport Services contract. The TAMP contains both asset and financial data that enables more advanced forward planning, improved budget management and improved working practices. The plan recommends additional investment in the highways maintenance, with particular emphasis on major projects.
- 39. The updated Strategy, CAMP and TAMP will form part of the budget proposals for onward recommendation to Council in February 2012.

### Capital Programme

### The Capital Budget Setting Process 2012/13

40. In August 2011, the Capital Investment Board confirmed that the prioritisation principles set out in the Council's Capital Strategy provide a robust framework for debating the relative importance of each proposal and making decisions about the investment priorities in this new environment. These are set out in Annex 8a.

41. The capital programme agreed by Cabinet on 18 October 2011 shows a balanced position with a sufficient level of contingency across the five year planning period. The following table shows the level of capital resources that are available to be used as part of the capital budget setting process, the new pressures and proposals and the estimated capital programme surplus.

	£m
Additional Flexible Resources : Annex 8b – Sheet 0 (Includes an estimated additional year settlement, prudential borrowing provision and released earmarked reserves banked for capital budget setting)	54.049
Allocations proposed to be returned to the Corporate Pot for reallocation : Annex 8b – Sheet 1 (based on specific proposals or results of initial feasibility studies)	16.588
Total Estimated Flexible Resources	70.637
New Capital Pressures/Proposals : Annex 8b – Sheet 2	-66.202
Resources Earmarked for Schemes that Remain on Hold & Business Cases under Development	-4.170
Estimated Capital Programme Surplus	0.265

- 42. Based on the position presented above, the Council is able to fund all capital investment needs related to statutory requirements and maintenance of essential infrastructure and capital investment proposals supporting the delivery of updated business strategies. Annex 8b shows the allocations to be returned to the corporate pot following the annual review of the programme, the new prioritised capital pressures and proposals and the changes to the schemes on hold from last year's capital budget setting process.
- 43. Options appraisals will be carried out for the schemes that remain on hold to facilitate decision making ahead of the next capital budget setting process. There may be other in-year entries to the capital programme during 2012/13 given that some capital business cases will be developed early in the year. Therefore £4.170m has been set aside for these possible in-year entries in earmarked reserves. Following this adjustment, the capital programme is currently showing a small surplus of £0.265m.

### **Prudential Indicators**

44. As part of the Service & Resource Planning process for 2012/13, Council will need to approve a set of Prudential Indicators which show that the Council's use of borrowing is prudent, affordable and in line with the Council's Treasury Management Strategy. Some of these indicators are around the Treasury Management Strategy and will be included in the Service & Resource Planning report to Cabinet on 17 January 2012 before being considered by Council on 7 February 2012.

Page 66

45. The remaining indicators are dependent upon either the final agreed budget position or the notified supported borrowing allocations and cannot be calculated at this time.

### Consultation

- 46. Consultation with residents is part of our budget setting process and we take account the views expressed in residents' surveys (Oxfordshire Voice Panel Survey) as well as feedback provided in our budget consultation programme.
- 47. In addition to high level feedback to inform budget setting the council also carried out detailed consultation exercises to support service change policy decisions, where it is considered appropriate to do so. Examples of these include consultation about proposed changes to services for children and young people and the current consultation on the library service proposals which closed on 30 September 2012.
- 48. Information about the consultation exercises used to support budget setting and individual policy decisions can be found on the council's eConsult portal on our website.
- 49. There is also an opportunity to comment on the budget proposals via the Council's website. The consultation is open from 6 December 2011 to 2 January 2012 and the views expressed in this exercise will be considered by Cabinet on 17 January 2012 and will be shared with all councillors in advance of the Council meeting on 7 February 2012.

### Financial and Legal Implications

- 50. This report is mostly concerned with finance and the implications are set out in the main body of the report. In previous years the Council was required under the Local Government Finance Act 1992 to set a budget requirement for the authority and an amount of Council Tax. However, the Localism Act has now passed into law. As a result, Councils will have to set a 'Council tax requirement' instead of a budget requirement.
- 51. The Localism Act does not give the dates from which this requirement will be in place and secondary legislation needs to be passed by Parliament to implement the changes. However, it is expected that the requirement to set a 'council tax requirement' will be introduced ahead of the 2012/13 budget being agreed in February 2012.

### Equality and Inclusion Implications

52. The Equality Act 2010 imposes a duty on local authorities that when making decisions of a strategic nature, decision makers must exercise 'due regard to the need to eliminate unlawful discrimination... advance equality of opportunity... and foster good relations.'

- 53. As part of the Service & Resource Planning process for 2011/12, the Council produced a general assessment of the impact of the budget on customers ahead of the budget being set in February 2011. This document set out the principles that were being followed, identified the main risks to vulnerable groups and established what actions would be taken to prevent these risks. All significant saving proposals received at least an initial assessment to identify potential risk in advance of the budget being set. Further work has since been undertaken on a number of these assessments as the details of how proposals will be implemented becomes clearer and as feedback is received from consultations. These assessments have been renamed Service & Community Impact Assessments to reflect the view that the Council should be aware of all possible risks and not just those that impact on statutory equality groups.
- 54. Where any new savings are proposed as part of the Service & Resource Planning process for 2012/13, equality issues will need to be considered from the outset. The Council is again producing a general assessment of the impact of the budget on customers ahead of the budget being set in February 2012. Services are also undertaking Service and Community Impact Assessments in consideration of any new proposals, and continuing to review previous assessments to ensure they reflect any changes or developments.

### RECOMMENDATION

53. The Cabinet is RECOMMENDED to:

- (a) Note the report and that an addenda will be produced following the publication of the Draft Local Government Finance Settlement;
- (b) Consider the revised Business Strategies (Annex 3) and the changes to the pressures and savings (Annex 2) in forming their budget proposals in January 2012;
- (c) Consider, in forming their budget proposals, the implications in 2013/14 of accepting the Council Tax Freeze Grant in 2012/13;
- (d) Agree that funding from the New Homes Bonus will be made available for capital as part of the Rolling Fund, noting that the allocation for 2012/13 is £1.068m;
- (e) In relation to the review of charges:
  - (1) Note those charges prescribed by legislation;
  - (2) Approve those charges where there is local discretion as set out in Annex 6 noting that some of those charges will commence before April 2012;
- (f) Agree the capital prioritisation assessment set out in Annex 8b.

SUE SCANE Assistant Chief Executive & Chief Finance Officer

Background papers: Nil

Contact Officers: Lorna Baxter – Head of Corporate Finance Tel. 01865 323971

> Kathy Wilcox – Principal Financial Manager Tel. 01865 323981

Katy Jurczyszyn – Principal Financial Manager Tel. 01865 323975

December 2011

This page is intentionally left blank

#### Children, Education & Families

#### Cabinet - 20 December 2011

Ref	Description	2012/13	2013/14	2014/15	Total
		£m	£m	£m	£m
	Pressures/Funding MTFP 2010/11 - 2014/15				
CYPFP1	Increased numbers of Learning Difficulties & Disabilities (LDD) children and young people arriving in county especially with Autistic Spectrum Conditions preventing the achievement of recoupment/income targets and adding to local pressures	0.010	0.010	0.010	0.030
09CY23	Building Schools for the Future (BSF) - planning and preparation costs for accelerated implementation timetable from government. Not now required and removed as savings		-0.603		-0.603
CYPFP2	Placements	-0.100	-0.100		-0.200
CYPFP4	Southwark Judgement. In May 2009, the Court of Appeal issued the Southwark Judgement which has significant implications for the way children's services are delivered to homeless 16 and 17 year olds. The Judgement extends Local Authorities' duty of care for this group	0.200	0.200	0.200	0.600
	Total Children's Services Pressures/Funding MTFP 2010/11- 2014/15	0.110	-0.493	0.210	-0.173
	Pressures/Funding MTFP 2011/12 - 2015/16				
CEF1	Training and staff development towards new ways of working	-0.100	-0.200		-0.300
CEF27	Cost of implementing Directorate restructure and Business Strategy	-0.400	0.200		-0.400
CEF5	Speech & Language and Paramedical Services	-0.070			-0.070
	Total Pressures/Funding MTFP 2011/12- 2015/16	-0.570	-0.200	0.000	-0.770
	Total Previously Agreed Pressures/Funding	-0.460	-0.693	0.210	-0.943

#### Cabinet - 20 December 2011

Ref	Description	2012/13 £m	2013/14 £m	2014/15 £m	Total £m
	Pressures/Funding MTFP 2010/11 - 2015/16				
SCP16	Continuing Care - Reduction in additional activity as a result of improvement in the assessment and use of evidence to agree continuing health care eligibility under the national framework policy (Variation to previous year's plans)	-0.300	-0.300	-0.200	-0.800
08SC17	Additional occupational therapy service in response to increasing numbers of referrals due to demographic pressures to maintain reductions in waiting lists	0.070			0.070
08SC18	Additional equipment required due to increase in older people each year	0.060			0.060
09SC9	Young people transferring to the service requiring equipment and adaptations	0.010	0.010		0.020
09SC10	Increasing levels of dependency of clients requires more expensive specialist equipment	0.010	0.010		0.020
09SC12	Increased occupational therapy capacity will reduce waiting list and response time. Variation to previous years plans	-0.025			-0.025
SCP11	Provision of equipment for an increasing number of large people. Variation to previous years plans	-0.030			-0.030
09SC17	Independent Safeguarding Authority - Cost of implementing new registration requirements for all people working with vulnerable adults	0.001	0.001		0.002
08SC21	Residential & Nursing Beds - Demographic pressure - more people are living longer putting increasing pressure on budgets; this reflects the national situation. This will be allocated to domiciliary care to reflect strategy	1.126			1.126
08SC28	Home Support - Demographic pressure - more people are living longer putting increasing pressure on budgets; this reflects the national situation. This will be allocated to domiciliary care to reflect strategy	0.276			0.276
08SC31	Day Services - Demographic pressure - more people are living longer putting increasing pressure on budgets; this reflects the national situation	0.144			0.144
08SC33	Demographic pressures for Care Management. More people are living longer putting increasing pressure on budgets; this reflects the national situation	0.203			0.203
SCP17	Extra Care Housing (ECH) - additional funding for night care workers (Subject to capital funding for projects)	0.036	0.018		0.054
SCP18	Cost of Prudential Borrowing - (capital) for extra care housing schemes	0.021	0.011		0.032
09SC81	Adults Demography - more people are living longer putting increasing pressure on budgets; this reflects the national situation	0.142	1.765		1.907
SCP19	Future Demography - Older People - more people are living longer putting increasing pressure on budgets; this reflects the national situation			2.342	2.342
08SC45	Physical Disabilities - Demographic pressures - due to improvements in healthcare there are more people with complex needs who are living longer putting increasing pressure on budgets; this reflects the national situation. In addition, the number of students with support needs arriving in Oxfordshire to study are increasing. This will be spent on external home support	0.060			0.060

#### Cabinet - 20 December 2011

Ref	Description	2012/13	2013/14	2014/15	Total
		£m	£m	£m	£m
08SC51	Learning Disabilities - Demographic Pressures - numbers of people with learning disabilities are increasing due to longer life expectancy and people with complex physical and health needs surviving into adulthood. Both these factors mean that not only are numbers rising, but the amount of care and support individuals need is increasing	1.827			1.827
09SC48	Demographic pressures - numbers of people with learning disabilities are increasing due to longer life expectancy and people with complex physical and health needs surviving into adulthood. Both these factors mean that not only are numbers rising, but the amount of care and support individuals need is increasing		1.005		2.010
09SC49	Prudential borrowing costs associated with the supported accommodation project	-0.002	-0.002		-0.004
09SC50	Supporting People - reducing Supporting People contribution as agreed by the Supporting People Commissioning Body	0.407	0.407		0.814
SCP27	Develop flexible respite, shared care and training for family carers to enable families to continue to support family members	0.050			0.050
SCP28	Home Farm Trust are in the process of de-registering their care homes. Under the procedures laid down nationally, the cost of their care transfers over a number of years from the authorities who originally placed them with Home Farm Trust to Oxfordshire, as they become formally residents of Oxfordshire	0.560	0.560		1.120
SCP30	Future Demography - numbers of people with learning disabilities are increasing due to longer life expectancy and people with complex physical and health needs surviving into adulthood. Both these factors mean that not only are numbers rising, but the amount of care and support individuals need is increasing			2.900	2.900
09SC46	Mental Health - Temporary Project Manager (0.5fte for 3 years)	-0.024			-0.024
SCP22	Autistic Spectrum Condition national strategy development (50% contribution to service budget)	0.025			0.025
	Total Adult Services Pressures/Funding MTFP 2010/11- 2014/15	5.652	3.485	5.042	14.179
	Pressures/Funding MTFP 2011/12 - 2015/16				
S3	Demography Increase - Older People - more people are living longer putting increasing pressure on budgets; this reflects the national situation	0.263	0.131	0.105	0.499
S18	Demographic pressures - due to improvements in healthcare there are more people with complex needs who are living longer putting increasing pressure on budgets; this reflects the national situation. In addition, the number of students with support needs arriving in Oxfordshire to study are increasing. This will be spent on external home support	0.104	0.164	0.164	0.432
S14	Learning Disabilities - Funding of Further Education - change in national policy	0.080	0.080		0.160
S15	Change to Independent Living Fund policy impacting on local authorities (Older People, Physical Disabilities and Learning Disabilities)	0.175	0.175	0.175	0.525
S30	Cost of borrowing to fund the replacement ICT system for Adult Social Care to improve efficiency	0.064	0.054	0.018	0.136
	Total Pressures/Funding MTFP 2011/12- 2015/16	0.686	0.604	0.462	1.752
	Total Previously Agreed Pressures/Funding	6.338	4.089	5.504	15.931

### Social & Community Services - Community Safety

#### Cabinet - 20 December 2011

Ref	Description	2012/13	2013/14	2014/15	Total
		£m	£m	£m	£m
	Pressures/Funding MTFP 2010/11 - 2015/16				
	Fire & Rescue and Community Safety (S&CS)				
CSP1	Fire & Rescue - Increase the number of Watch Managers to support the Retained Duty System fire stations and improve the overall operational resilience and availability across Oxfordshire. This pressure can be partially addressed by the reallocation of the	0.208			0.208
	£0.305m within the MTFP identified for the staffing upgrade associated with Bicester Fire Station				
CSP1	Fire & Rescue - Re-direct 09CS5 (Bicester) to CSP1		0.307		0.307
	Total Pressures/Funding MTFP 2010/11- 2014/15	0.208	0.307	0.000	0.515
	Total Previously Agreed Pressures/Funding	0.208	0.307	0.000	0.515

### Social & Community Services - Community Services

#### Cabinet - 20 December 2011

Ref	Description	2012/13	2013/14	2014/15	Total
		£m	£m	£m	£m
	Pressures/Funding MTFP 2010/11 - 2014/15				
SCP3	Library transformation programme: Introduction of self service (Radio Frequency Identification) Potential cost of prudential borrowing to manage the cash flow between necessary capital investment and the receipt of developer funding)		-0.001	-0.001	-0.003
SCP4	Cost of Prudential Borrowing - Combining Oxfordshire Studies and Oxford Records Office on the Oxfordshire Records Office site		-0.001		-0.001
09SC5	One Off Funding - Additional short term resources for Cogges Manor Farm to implement the recommendations made to Cabinet on 25 November 2008	-0.161			-0.161
	Total Pressures/Funding MTFP 2010/11- 2014/15	-0.162	-0.002	-0.001	-0.165
	Total Previously Agreed Pressures/Funding	-0.162	-0.002	-0.001	-0.165

### Cainet - 20 December 2011

Ref	Description	2012/13	2013/14	2014/15	Total
		£m	£m	£m	£m
	Pressures/Funding MTFP 2010/11 - 2014/15				
	Pressures/Funding MTFP 2010/11 - 2014/15				
09EE1	Public Transport Contract Inflation	0.352	0.351		0.703
EEP1	On - Street Parking Account - adjustments to bring into balance	0.300	0.250		0.550
EEP2	Parking Account to generate surplus to redistribute	-0.275	-0.225		-0.475
08EE4	Oxfordshire Highways Contract Inflation	0.527	0.528		1.055
EE13	Flood and extreme weather pressure	0.027	0.250		0.796
10/11	Estimated shortfall in funding (as at February 2010) following transfer	1.200	0.200	0.000	1.200
MTFP	of concessionary fares to the council	1.200			1.200
Waste	Landfill Allowance Trading Scheme (LATS) purchase/fines as per	0.855	-1.788	0.144	-0.789
vvusic	previous tonnage & market assumptions	0.000	1.700	0.144	0.700
Waste	Landfill Tax increases £8 per tonne increase	1.540	1.500		3.040
Waste	LATS & Landfill Tax Adjustment	1.178	3.681	1.456	6.315
09EE26	One off funding - pressures around the delivery of a robust Minerals	-0.211	-0.020		-0.231
UULLLU	& Waste Framework	0.211	0.020		0.201
09EE41	Repairs & Maintenance inflation	0.026	0.020		0.046
EEP16	Rent & Service Charges	0.017	0.052		0.069
EEP21	Pressure arising from changes from the original Better Offices	0.0.11	0.320		0.320
	Programme business case.		0.020		0.020
CCP2	Changes to ICT maintenance requirements	-0.006	0.061	0.096	0.151
CCP5	Increased demand on Oxfordshire Community Network (OCN)	0.065	0.070		0.210
CCP7	Internal ICT security & compliance		-0.200		-0.200
CCP8	Telephony maintenance	0.005	0.006		0.017
CCP3	Oxfordshire Community Network (OCN) - existing contract deficit	-0.013			-0.013
	Total Pressures/Funding MTFP 2010/11- 2014/15	5.770	4.856	2.138	12.764
	Pressures/Funding MTFP 2011/12 - 2015/16	5.770	4.030	2.130	12.704
EE70	2012 Olympics - Transport Management	0.070	-0.070		0.000
EE34	Restructure Waste Recycling Centres	0.278	-0.104		0.297
EE35	Waste Treatment Procurement - delay in savings realisation		0.734		0.000
EE36	Investment in automated energy readers plus loss of Local Authority			0.050	0.050
	Business Growth Incentives funding assumed to be available in 2014/15				
EE39	Carbon Reduction pressures due to change in government policy	0.068	0.053	0.045	0.166
EE41	Carbon Reduction Tax (street lighting and non - school properties)	0.049	0.073	0.073	0.195
EE65	Pump Priming investment to deliver reduction in the number of council properties	0.428	-0.928		-0.500
	Total Pressures/Funding MTFP 2011/12- 2015/16	0.893	-0.242	-0.443	0.208
	Total Previously Agreed Pressures/Funding	6.663	4.614	1.695	12.972

#### **Chief Executive's Office**

#### Cabinet - 20 December 2011

Ref	Description	2012/13 £m	2013/14 £m	2014/15 £m	Total £m
09CC31	Transfer of coroner's officers from Thames Valley Police. OCC to fund 25% in 2011/12, 50% in 2012/13, 75% in 2013/14, 100% in 2014/15	0.051	0.050		0.101
	Total Pressures/Funding MTFP 2010/11- 2014/15	0.051	0.050	0.000	0.101
	Pressures/Funding MTFP 2011/12 - 2015/16				
CC37	Big Society - additional funding to contribute to total fund of £0.600m (£0.364m vired from existing budgets)	-0.236			-0.236
12CES17	Funding available to respond to consultations	0.300			0.300
CC36	Partnership Funding	-0.100			-0.100
12CEP1	Transfer of coroners officers from Thames Valley Police - existing budgetary provision (09CC31) will be inadequate when the Council has to fully fund the Coroner's officers in 2014/15	0.005	0.006	0.056	0.067
12CEP3	Coroner's Service - repatriation of military personnel to RAF Brize Norton from September 2011	0.075			0.075
	Total Pressures/Funding MTFP 2011/12- 2015/16	0.044	0.006	0.056	0.106
	Total Previously Agreed Pressures/Funding	0.095	0.056	0.056	0.207

This page is intentionally left blank

#### Children, Education & Families

#### Cabinet - 20 December 2011

Ref	Description	2012/13	2013/14	2014/15	Total
		£m	£m	£m	£m
	Continue Identified INTED 2044/42 2045/40				
	Savings Identified - MTFP 2011/12 - 2015/16				
CEF2	Reduce Savings - Estimate for potential double counting in other savings	0.500	0.100	0.150	0.750
CEF26	Review existing local authority contribution to Schools Budget	-0.500	-0.500	-0.195	-1.195
	Early Intervention Grant increase	-1.317			-1.317
	Changes in Terms & Conditions - Freeze Increments & reduction in mileage rate		0.428		0.428
CEF10	Early Years & Children's Centres	-1.500	-0.500	-0.500	-2.500
CEF15	School Improvement - in line with national changes	-0.362	-0.118	-0.352	-0.832
CEF16	Outdoor Education Centres - move to self financing model	-0.100	-0.100	-0.100	-0.300
CEF17	Equality and Diversity Achievement Service reduced	-0.090	-0.050		-0.140
CEF20	Building Schools for the Future - project funding no longer required		0.603		0.603
CEF21	Home to School Transport - procurement efficiencies		-0.500	-0.200	-0.700
CEF8	Special Educational Needs - out of county placements	-1.000			-1.000
CEF9	New Early Intervention Service replaces a number of previous services	-2.000			-2.000
SC14	Music Service Change Programme - including the raising of fees and charges, increasing administrative efficiency and restructuring the service delivery	-0.063	-0.100		-0.163
	Music Service - Changes in Terms & Conditions - Freeze Increments & reduction in mileage rate		0.018		0.018
	Total Savings identified in MTFP 2011/12 - 2015/16	-6.432	-0.719	-1.197	-8.348
	Total Previously Agreed Savings	-6.432	-0.719	-1.197	-8.348

### Cabinet - 20 December 2011

Ref	Description	2012/13 £m	2013/14 £m	2014/15 £m	Total £m
	Pressures/Funding MTFP 2010/11 - 2014/15 Not Required				
S24	Independent Safeguarding Authority - Cost of implementing new registration requirements (no longer required as change of government policy)	-0.001	-0.001		-0.002
S9	Reduction in demographic pressures for Learning Disabilities - the predicted increase in funding for demography from previous years is slightly less than anticipated	-0.617	1.118	-0.801	-0.300
S10	Deregistration of Home Farm Trust residential services - this cost was originally included in the medium term plan agreed by the County Council in February 2010. The cost have changed slightly to reflect new information on when the costs will come into effect	0.244	0.344		0.588
	Total Pressures/Funding MTFP 2010/11- 2014/15 Not Required	-0.374	1.461	-0.801	0.286
	Savings Identified - MTFP 2011/12 - 2015/16				
SC37	Ongoing changes to savings relating to the buy out of Servite contract having taken account of the cost of Prudential Borrowing	0.001			0.001
SC38	Net savings from the Care Homes for Older People project having taken account of the costs of prudential borrowing (HOPS project phase 1 new build)	0.056	-0.002	-0.003	0.051
S4	Review of Oxfordshire Care Partnership - working with the Oxfordshire Care Partnership to explore ways of meeting long term care needs in a way which reduces the cost of providing services and leads to developments to achieve efficiencies	-0.741	-1.737	-0.884	-3.362
S39	£1m of expenditure on the Homes for Older People programme will be funded by other capital resources rather than prudential borrowing resulting in a saving on the borrowing costs for the directorate	-0.065	0.002	0.002	-0.061
SC48	Older People - Previous years savings fall out as planned	0.050			0.050
09SC14	Occupational Therapy - The optional national retail model will be replaced in Oxfordshire by developing a local retail model of equipment provision	-0.101	-0.100		-0.201
SC22	A review of the servicing and maintenance of stairlifts, steplifts and through floor lifts	-0.013	-0.013	-0.013	-0.039
SC24	Costs to support secondment of Occupational Therapists to housing (contributions from District Councils)	-0.018	-0.018		-0.036
SC54	Extra Care Housing - Additional charging policy for clients in purpose built Extra Care Housing (ECH) schemes to reflect the additional support available	-0.056			-0.056
S5	Review of Transport for Day Services in order to cease funding of fleet transport directly by Social & Community Services	-1.300			-1.300
S6	Limit Contract Inflation - work to keep costs of contracted services down by expecting providers to make efficiency savings in the costs of providing their services	-1.814	-1.869	-1.925	-5.608

#### Cabinet - 20 December 2011

Ref	Description	2012/13 £m	2013/14 £m	2014/15 £m	Total £m
S7	Savings Identified - MTFP 2011/12 - 2015/16 Older People - Savings from the Resource Allocation System - the Resource Allocation System (RAS) allocates personal budgets to service users. Efficiencies from the move to Self Directed Support and Personal Budgets will result in more efficient delivery of care	-1.136	-0.476	-0.391	-2.003
S8	Care Home Placement Reduction - potential savings from reducing the number of older people admitted to care homes and providing alternative services for people in their own homes. This will provide better outcomes for people as well as achieving efficiencies for the council	-0.332	-0.547	-0.490	-1.369
S29	Additional National Health Service Funding		1.500		1.500
	Adult Social Care - Changes in Terms & Conditions - Freeze Increments & reduction in mileage rate		0.296		0.296
	Adult Social Care - Changes in Terms & Conditions - Freeze Increments & reduction in mileage rate		0.034		0.034
S19	Physical Disabilities - Savings from Resource Allocation System - the Resource Allocation System (RAS) allocates personal budgets to service users. Efficiencies from the move to Self Directed Support and Personal Budgets will result in more efficient delivery of care	-0.276	-0.119	-0.098	-0.493
09SC66	Framework Tender - as contracts approach their expiry date they are being re-tendered to providers who hold framework contracts. The framework is an agreement that establishes a lower baseline for costs than the previous contracts	-0.251			-0.251
SC62	Review of provision of day services - review the costs of the County Council's internal services for adults with learning disabilities so that they offer value for money at least as good as external providers	-0.050			-0.050
SC67	Delay admission to supported living through enhanced respite and shared care	-0.050			-0.050
SC69	Increase use of technology and reduce need for paid staff	-0.025			-0.025
SC71	Review Internal Learning Disabilities Service - review the costs of the County Council's internal services for adults with learning disabilities so that they offer value for money at least as good as external providers	-0.500			-0.500
S16	Savings from Learning DisabilitiesResource Allocation System - the Resource Allocation System (RAS) allocates personal budgets to service users. Efficiencies from the move to Self Directed Support and Personal Budgets will result in more efficient delivery of care. We therefore aim to reduce people's personal budgets by approximately 12% over 4 years. Proposals are aimed at reducing reliance on paid services and reducing unit costs of services through a wide range of activities so that people continue to be able to meet their eligible needs within the reducing budget	-1.000	-1.300	-1.300	-3.600
S17	Learning Disabilities - Limit Contract Inflation - work to keep costs of contracted services down by expecting providers to make efficiency savings in the costs of providing their services	-0.268	-0.288	-0.309	-0.865
S39	Additional Learning Disabilities Reform Grant	-0.456			-0.456
	Learning Disabilities - Changes in Terms & Conditions - Freeze Increments & reduction in mileage rate		0.103		0.103

#### Cabinet - 20 December 2011

Ref	Description	2012/13 £m	2013/14 £m	2014/15 £m	Total £m
	Savings Identified - MTFP 2011/12 - 2015/16				
09SC46	Move to Supported Living (housing with support model) - savings to be achieved through moving to supported living where service users can live more independently and access housing benefit	-0.010	-0.010		-0.020
S20	Potential savings from Oxfordshire & Buckinghamshire Mental Health service workforce as a result of the introduction of self directed support	-0.100	-0.050	-0.050	-0.200
S21	As part of the mental health strategy we will offer self directed support to eligible people that supports greater independence and self-management of care within a recovery pathway		-0.024		-0.024
S22	Keeping People Well - further efficiencies from 2012/13 - the creation of a pathway in day services that both prevents people becoming so unwell that they need to use adult social care services and promotes recovery so that people can self-manage their own care in the wider community	-0.012		-0.150	-0.162
S23	Support to Independent Living - this will be managed by the creation of a housing pathway that supports people to move through from hospital to supported living to independent accommodation and makes the most efficient use of resources. The pathway pools adult social care, health and Supporting People investment in housing for people with mental health problems	-0.133	-0.133	-0.134	-0.400
	Mental Health -Changes in Terms & Conditions - Freeze Increments & reduction in mileage rate		0.001		0.001
SC31	Restructure Adult Placement (Shared Lives) Service	-0.015			-0.015
S31	The need for staff directly employed by the council is reduced as more people take up the option to arrange and purchase their own care through a personal budget	-0.026	-0.025	-0.051	-0.102
S32	Staff reductions due to streamlined processes resulting from the implementation of the new Adult Social Care ICT system	-0.064	-0.054	-0.018	-0.136
S33	Potential savings by limiting contract inflation - work to keep costs of contracted services down by expecting providers to make efficiency savings in the costs of providing their services	-0.049	-0.050	-0.052	-0.151
S34	Restructure community development team	-0.020			-0.020
SC72	Reduction in senior management administrative support	-0.020			-0.020
SC79	Savings from a review of business and systems support	-0.060			-0.060
SC80	Restructuring of contracts team		-0.025		-0.025
SC82 S35	Review of the work of the strategy and performance team Savings from the amalgamation of two teams and a reduction in management	-0.050 -0.100			-0.050 -0.100
S38	Supporting People - continued reduction in government grant as previously planned to be delivered through more efficient contracts	-0.768	-0.730		-1.498
	Quality & Compliance - Changes in Terms & Conditions - Freeze Increments & reduction in mileage rate		0.045		0.045
CEF22	Commissioning, Performance & Quality Assurance will become a cross directorate service with S&CS	-0.200			-0.200
	Total Savings identified in MTFP 2011/12 - 2015/16	-9.972	-5.589	-5.866	-21.427
	Total Previously Agreed Savings	-10.346	-4.128	-6.667	-21.141

### Social & Community Services - Community Safety

#### Cabinet - 20 December 2011

CSP1 R 09CS8 R 12CS3 R 12CS3 R 12CS3b F 12CS3c S 12CS5	Savings Identified - MTFP 2011/12 - 2015/16         Re-direct 09CS5 (Bicester) to CSP1 (Watch Managers)         Review of the fire control function following the cancellation of the national project         Review of Service including current Integrated Risk Management         Plan projects, the national strategic review of fire policy and synergies with Children, Education & Families and Social &         Community Services.       Includes removal of technical fire safety post         Further outcome of Service review linked to movement into Social &         Community Services Directorate - removal of one post         Savings from more effective procurement (including regional and sub egional initiatives)         Savings identified in the Fire & Rescue Service "Budget Justification Exercise" - reduced initial trainee volumes, increased income and emoval of Retained Recruitment Officer post.         Review of Rescue - Changes in Terms & Conditions - Freeze Increments & reduction in mileage rate         Emergency Planning - Renegotiation of external contracts	-0.051 -0.061 -0.060	£m -0.305 -0.041 -0.020 0.022		-0.305 -0.051 -0.061 -0.041 -0.020 -0.060
09CS8 R n 12CS3 R P SY C 12CS3b F C 12CS3c S 12CS5 S 12CS5 S F R A P S C C C 12CS3c F C C 12CS3c S F C C 12CS3c S F C C 12CS3c S C C 12CS3c S C C C 12CS3c S C C C C 12CS3c S C C C 12CS3c S C C C 12CS3c S C C C 12CS3c S C C C C 12CS3c S C C C C C C C C C C C C C C C C C C C	Review of the fire control function following the cancellation of the national project Review of Service including current Integrated Risk Management Plan projects, the national strategic review of fire policy and synergies with Children, Education & Families and Social & Community Services. Includes removal of technical fire safety post Further outcome of Service review linked to movement into Social & Community Services Directorate - removal of one post Savings from more effective procurement (including regional and sub egional initiatives) Savings identified in the Fire & Rescue Service "Budget Justification Exercise" - reduced initial trainee volumes, increased income and emoval of Retained Recruitment Officer post. Reductions in Assessment Centre process and medical related expenditure Fire & Rescue - Changes in Terms & Conditions - Freeze Increments & reduction in mileage rate Emergency Planning - Renegotiation of external contracts	-0.061	-0.041 -0.020		-0.051 -0.061 -0.041 -0.020
n. 12CS3 P S C 12CS3b F C 12CS3c S 12CS5 S 12CS5 S F 09CS1 E CS19 E	Actional project Review of Service including current Integrated Risk Management Plan projects, the national strategic review of fire policy and synergies with Children, Education & Families and Social & Community Services. Includes removal of technical fire safety post Further outcome of Service review linked to movement into Social & Community Services Directorate - removal of one post Savings from more effective procurement (including regional and sub egional initiatives) Savings identified in the Fire & Rescue Service "Budget Justification Exercise" - reduced initial trainee volumes, increased income and emoval of Retained Recruitment Officer post. Reductions in Assessment Centre process and medical related expenditure Fire & Rescue - Changes in Terms & Conditions - Freeze Increments & reduction in mileage rate Emergency Planning - Renegotiation of external contracts	-0.061	-0.020		-0.061 -0.041 -0.020
12CS3 R P S C 12CS3b F C 12CS3c S 12CS5 S 12CS5 S F R A P C C 12CS5 S F C F A O9CS1 E CS19 E	Review of Service including current Integrated Risk Management Plan projects, the national strategic review of fire policy and synergies with Children, Education & Families and Social & Community Services. Includes removal of technical fire safety post Further outcome of Service review linked to movement into Social & Community Services Directorate - removal of one post Savings from more effective procurement (including regional and sub egional initiatives) Savings identified in the Fire & Rescue Service "Budget Justification Exercise" - reduced initial trainee volumes, increased income and emoval of Retained Recruitment Officer post. Reductions in Assessment Centre process and medical related expenditure Fire & Rescue - Changes in Terms & Conditions - Freeze Increments & reduction in mileage rate Emergency Planning - Renegotiation of external contracts	-0.060	-0.020		-0.041 -0.020
C 12CS3c S 12CS5 S F A A 9 CS19 E CS19 E	Community Services Directorate - removal of one post Savings from more effective procurement (including regional and sub egional initiatives) Savings identified in the Fire & Rescue Service "Budget Justification Exercise" - reduced initial trainee volumes, increased income and emoval of Retained Recruitment Officer post. Reductions in Assessment Centre process and medical related expenditure Fire & Rescue - Changes in Terms & Conditions - Freeze Increments & reduction in mileage rate Emergency Planning - Renegotiation of external contracts		-0.020		-0.020
12CS3c S re 12CS5 S F re A F 09CS1 E CS19 E	Savings from more effective procurement (including regional and sub egional initiatives) Savings identified in the Fire & Rescue Service "Budget Justification Exercise" - reduced initial trainee volumes, increased income and emoval of Retained Recruitment Officer post. Reductions in Assessment Centre process and medical related expenditure Fire & Rescue - Changes in Terms & Conditions - Freeze Increments & reduction in mileage rate Emergency Planning - Renegotiation of external contracts				
12CS5 S F A 09CS1 E CS19 E	Savings identified in the Fire & Rescue Service "Budget Justification Exercise" - reduced initial trainee volumes, increased income and emoval of Retained Recruitment Officer post. Reductions in Assessment Centre process and medical related expenditure Fire & Rescue - Changes in Terms & Conditions - Freeze Increments & reduction in mileage rate Emergency Planning - Renegotiation of external contracts		0.022		-0.060
& 09CS1 E CS19 E	& reduction in mileage rate Emergency Planning - Renegotiation of external contracts		0.022		
09CS1 E CS19 E	Emergency Planning - Renegotiation of external contracts				0.022
CS19 E		-0.004	-0.004		-0.008
	Emergency Planning - Income from training courses	-0.001			-0.001
Ir	Emergency Planning - Changes in Terms & Conditions - Freeze ncrements & reduction in mileage rate		0.002		0.002
S	Safer Communities - Changes in Terms & Conditions - Freeze ncrements & reduction in mileage rate		0.001		0.001
	Gypsy & Travellers - Changes in Terms & Conditions - Freeze ncrements & reduction in mileage rate		0.007		0.007
R	Additional increase in grant funding avaliable to Trading Standards. Raising performance in securing grant funding to a level consistent with highest performing authorities. Higher risk strategy that, if insuccessful, will necessitate further service reductions	-0.050			-0.050
S	Reprovision of Oxfordshire County Council Consumer Advice Service through redirecting Oxfordshire residents to national call centre. Reduction of 3 posts	-0.102			-0.102
	rading Standards - Delete honoraria payments for emergency call but rota and flexible working etc	-0.010			-0.010
12CS18 D	Delete Business Community Liason Officer post	-0.003			-0.003
m o	Further savings to be achieved either through adopting an alternate model for provision of a Trading Standards Service (subject to options appraisal and approval) or through further reductions to be dentified		-0.100	-0.100	-0.200
	rading Standards - Management restructure, deleting group nanager layer in the service structure	-0.112			-0.112
12CS21 T	rading Standards - Bring forward deletion of some honorarium bayments (CS31)	0.004			0.004
С	Reduced hours for 1 Principal Trading Standards Officer (used as Operational Saving from 2012/13)	0.006			0.006
	Trading Standards - Changes in Terms & Conditions - Freeze ncrements & reduction in mileage rate		0.018		0.018
Т	Total Savings identified in MTFP 2011/12 - 2015/16	-0.444	-0.420	-0.100	-0.964
   _	otal Previously Agreed Savings	-0.444	-0.420	-0.100	-0.964

CA7

### Social & Community Services - Community Services

#### Cabinet - 20 December 2011

Ref	Description	2012/13	2013/14	2014/15	Total
		£m	£m	£m	£m
	Savings Identified - MTFP 2011/12 - 2015/16				
09SC2	Self service at Central Library. Savings will be found from elsewhere		-0.064		-0.064
	within the service for years 2009/10 and 2010/11 until they can be				
	achieved through the Westgate project				
SC5	Fallout of one-off saving in 2010/11: 6% reduction in book	-0.004	0.050		0.046
	expenditure falling to 4.9% in 2012/13 . Sustaining expenditure on				
	book stock is a priority for the service and £63,000 is expected to be				
	built back in by 2013/14				
12COS8	Restructure libraries network, including mobile library network;	-1.334	-0.240	-0.020	-1.594
	reduce management and professional staff; savings from the				
	introduction of RFID self-service				
	Libraries - Changes in Terms & Conditions - Freeze Increments &		0.059		0.059
	reduction in mileage rate				
12COS1	Close Heritage & Arts Management Office	-0.051			-0.051
12COS2	Museum Service: restructure and increase opportunities for	-0.199	-0.100		-0.299
100000	volunteering		0.040		0.444
12COS3	History Service: restructure; reduce staffing and combine resources at St Luke's	-0.086	-0.046	-0.012	-0.144
12COS4	Partnerships with Arts Organisations - reduce support & focus on	-0.143			-0.143
	three key organisations				
12COS5	The Mill Arts Centre - reduce support		-0.090		-0.090
	Heritage Services - Changes in Terms & Conditions - Freeze		0.015	Ì	0.015
	Increments & reduction in mileage rate (subject to consultation)				
	Cultural Development - Changes in Terms & Conditions - Freeze		0.004		0.004
	Increments & reduction in mileage rate				
	Total Savings identified in MTFP 2011/12 - 2015/16	-1.817	-0.412	-0.032	-2.261
	Total Previously Agreed Savings	-1.817	-0.412	-0.032	-2.261

#### Cabinet - 20 December 2011

Ref	Description	2012/13 £m	2013/14 £m	2014/15 £m	Total £m
		2111	2111	2111	2111
	Pressures/Funding MTFP 2010/11 - 2014/15 Not Required				
	Sustainable Development				
	LATS purchase/fines - reduced pressure to reflect increase diversion from landfill disposal and price reduction from original assumptions in the MTFP. Now in line with current market assumptions	0.414	1.687		2.101
	Landfill Tax escalator - reduction in pressure reflecting increase diversion from landfill disposal. Assumes £80/tonne in 2014/15	-0.372	-0.353	1.110	0.385
	LATS & Landfill Tax Adjustment	-1.178	-3.681	-1.456	-6.315
	Total Pressures/Funding MTFP 2010/11- 2014/15 Not Required	-1.136	-2.347	-0.346	-3.829
	Savings Identified - MTFP 2011/12 - 2015/16				
	Highways and Transport				
	Changes in Terms & Conditions - Freeze Increments & reduction in mileage rate		0.148		0.148
EE12	Ongoing impact of changes in park and ride parking parking charging policies	-0.800			-0.800
EE11	Increase charge for residents' & other permits - implemented on 15 August 2011	-0.025	-0.025	-0.025	-0.075
	Updated contribution to (+)/from (-) On & Off Street Parking Account following: a) re-introduction of street parking charges (£0.600m per annum) - implemented on 15 August 2011 b) re-introduction of charges at park and ride car parks (£1.000m per annum from 2012/13) - not implemented in full due to Redbridge, Peartree and Seacourt Park and Ride sites being taken back by Oxford City Council which saved the County Council £0.850m per year. Proposed charges for Long Stay use that will capture journeys to London and the airports will be implemented at Thornhill and Water Eaton in April 2012	-1.007	0.078		-2.002
EE6	Reduce Policy & Strategy activity			0.155	0.155
EE1	Integrated Organisation Structure	-0.400	-0.375		-0.775
EE2	Reduce staffing	-0.150	0.027	-0.127	-0.250
EE3	Remove additional external funding (relating to road adoptions)	0.054	0.050	0.100	0.100
EE4 EE15	Increase use of commuted sums, then reduce in 2012/13	-0.054 -0.020	0.258	-0.010	0.204
EE15 EE8	Reduce Section 42 payments Reduce the use of consultants	0.020	-0.010	-0.010	-0.040
EE14	Increase part night lighting by 28,000 units (2 phases of £14,000 units) and decommission areas of lighting - not implemented the change to this saving is included in annex 4	-0.100	-0.050 -0.100	-0.100	-0.300
09EE1/ EE5	Improve Public Transport Contract Efficiency	-0.352	-0.351	0.176	-0.527
EE9	Reduce levels of Bus Subsidy through contract efficiency		-0.250	-0.250	-0.500
EE7	Increased support for Thames Valley Road Safety Partnership from 2012/13 as assumed in 2010/11 MTFP (saving of £0.100m in 2010/11 and 2011/12 falls out)	0.100			0.100

### Cabinet - 20 December 2011

Ref	Description	2012/13	2013/14	2014/15	Total
		£m	£m	£m	£m
09EE15 / EE13	Oxfordshire Highways efficiency & contract savings	-1.370	-1.071		-2.441
EE24	Reduce flooding/drainage activity		-0.300		-0.300
	Sustainable Development				
	Changes in Terms & Conditions - Freeze Increments & reduction in		0.084		0.084
	mileage rate				
EE46	Directorate Integration Efficiencies	-0.312			-0.312
EE45	Integrated Organisational efficiencies (Management cost)	-0.167			-0.167
EE47	Early realisation of Integrated Organisational efficiencies	0.167			0.167
	(Management cost) in 2011/12 and amendment for future years				
	recognising limitation of saving (direct link to EE45 above)				
08EE27	Savings still to be identified		0.019		0.019
09EE55	Contributions from Heads of Service to meet Business Support share of savings target	-0.019	-0.019		-0.038
EE48	Restructuring Countryside Service	-0.035			-0.035
EE49	Rationalisation of Waste Recycling Centres (capital investment	-0.035	-0.102	-0.629	-0.035
CC49	required)	-0.079	-0.102	-0.029	-0.010
EE50	Restructuring of Waste Management Services	-0.046	-0.076		-0.122
EE51	Restructuring of Planning, Planning Implementation and Economic	-0.076	-0.076	-0.076	-0.228
	Development teams				
EE52	Countryside Service - reduction in service level	-0.039	-0.014	-0.013	-0.066
EE56	Reduction in grants to external groups (economic development and rural)	-0.037			-0.037
EE57	Reduction in grants to external groups (waste management)	-0.180	-0.050	-0.117	-0.347
EE58	Reduction in monitoring of closed landfill sites	-0.025	-0.000	-0.117	-0.025
EE59	Waste Management - review financial incentives to Waste Collection	-0.023		-0.600	-0.600
LLOU	Authorities			0.000	0.000
09EE19	Planning Application and monitoring income	-0.007	-0.006		-0.013
EE61	Income Generation (renewable energy)	-0.015	-0.015		-0.030
EE62	Income Generation (renewable energy)	-0.005	-0.005		-0.010
EE63	Income Generation (countryside)	-0.005	-0.075	-0.010	-0.090
EE64	Income Generation (waste management)	0.000	-0.025	-0.020	-0.045
09EE29	Procurement and Oxfordshire Waste Partnership (OWP) Financial	-0.217	-0.224		-0.441
UULLZU	arrangement savings	0.217	0.224		0.771
EE27	Closed landfill		-0.006		-0.006
EE29	Efficiencies through waste procurement		-0.978		-0.978
09EE32	Ongoing variations in the expected payments of Diversion credits to	-0.021	-0.014		-0.035
	Districts reflecting expected activity				
EE30	Schools' contribution (20% top slicing energy efficiency)	-0.033	-0.033	-0.033	-0.099
EE31	Directorate contribution (20% top slicing energy efficiency)	-0.015	-0.015	-0.014	-0.044
EE33	Carbon Management (reduced carbon allowances from 3% reduction)	-0.020	-0.005	0.002	-0.023
CEF18	Restructure 16-19 Teams	-0.250			-0.250
		0.200			0.200
	Property and Facilities (E&E)				
09EE49	Reduction in Repairs & Maintenance fees to reflect reduced activity	-0.028	0.047		0.019
EE40	Further adjustment to reduce Repairs & Maintenance by 40% overall		0.727	0.180	0.907
EE42	Procurement Savings	-0.550			-0.550

### Cabinet - 20 December 2011

Ref	Description	2012/13	2013/14	2014/15	Total
		£m	£m	£m	£m
EE43	Reduction in operational costs through Strategic Management of Property	-0.620	-0.145	0.005	-0.760
EE66	Further reduction in operational costs through Strategic Management	-0.112	-0.108		-0.220
EE67	Transformation and Restructuring of Facilities Management - includes both staffing and other operational cost savings	-0.300			-0.300
	Oxfordshire Customer Services (E&E)				
09SS1	Continuous improvement & business development	-0.001			-0.001
	Changes in Terms & Conditions - Freeze Increments & reduction in mileage rate		0.204		0.204
CS2	Relocation expenses cease by the end of 2011/12	-0.030			-0.030
SS6	Review of Human Resources function & processes	-0.075			-0.075
CS4	20% reduction in staffing establishment over 4 years	-0.076	-0.151	-0.151	-0.378
CS5	20% reduction of Learning & Development budget over 4 years	-0.037	-0.037	-0.037	-0.111
CS7	Review of financial accounting function	-0.025			-0.025
CS8	Reduction in establishment following implementation of the Business Strategy		-0.027	-0.099	-0.126
CS9	Reduce bank charges budget to reflect reduced activity		-0.010		-0.010
CC5 & 09CC5	Re-tender SAP support contract (current contract ends October 2012)	-0.200	-0.203		-0.403
CS10	SAP support contract - additional savings	-0.350	-0.350		-0.700
CS11	Review of ICT staff structure	-0.074	-0.074	-0.074	-0.222
CS13	Reduced refresh of desktops & laptops, extension of replacement schedule, virtualisation of the desktop estate				
	- Ongoing Savings		-0.100		-0.100
	- One off savings	-0.300	0.450		0.150
CC12	Customer Services Centre - project savings targets	-0.260	-0.135	-0.068	-0.463
CS16	Additional project savings	-0.017	-0.017	-0.019	-0.053
CS17	Additional Access Team savings (transfer from SCS MTFP)	-0.034			-0.034
CC18	Savings resulting from a review of Procurement Services			-0.030	-0.030
CEF23	Family Information Service	-0.010	-0.020		-0.030
	Total Savings identified in MTFP 2011/12 - 2015/16	-8.663	-3.605	-2.957	-15.225
	Total Previously Agreed Savings	-9.799	-5.952	-3.303	-19.054

#### **Chief Executive's Office**

#### Cabinet - 20 December 2011

Ref	Description	2012/13	2013/14	2014/15	Total
		£000	£000	£000	£m
	Savings Identified - MTFP 2011/12 - 2015/16				
	Changes in Terms & Conditions - Freeze Increments & reduction in mileage rate		0.081		0.081
12CES16	Reduce annual contribution to the Change Fund		-0.100		-0.100
08CC10 & CC11	Review of the provision of Human Resources services	-0.081	-0.068		-0.149
12CES4	Reduce the organisational development budget	-0.080			-0.080
09CC22	Reduction in the number of ex Berkshire County Council pensioners	-0.042			-0.042
09CC23 & CC14	Savings in early retirement costs in 2010/11 Corporate Finance budget - reduce over the medium-term	0.001	0.002		0.003
CC15	Restructure Corporate Finance	-0.010			-0.010
12CES7	Collaboration with Buckinghamshire County Council enabling retention of skilled resource but less audit days to reflect smaller organisation	-0.036	-0.036	-0.035	-0.107
12CES8	Reduction in posts in Corporate Finance to reflect smaller	-0.030	-0.020		-0.050
09CC25	Further increase in Section 106 income	-0.017	-0.017		-0.034
09CC26	Reduce use of counsel	-0.010	-0.010		-0.020
CC22	Early retirement costs cease - Law & Governance Services	-0.030			-0.030
09CC33 & CC28	Reduce members' services budgets (including IT & training)	-0.007			-0.007
12CES11	Reduce number of council members from 74 to 64 following the 2013		-0.057	-0.011	-0.068
CC34	Review of contracted services with voluntary sector	-0.020			-0.020
CC35	Review of town partnership support	-0.020			-0.020
	Total Savings identified in MTFP 2011/12 - 2015/16	-0.382	-0.225	-0.046	-0.653
	Total Previously Agreed Savings	-0.382	-0.225	-0.046	-0.653

#### Changes to Business Strategy and Variations to 2011/12 to 2015/16 MTFP

Directorate	Variation to MTFP - Change Year on Year						
	2012/13 £m	2013/14 £m	2014/15 £m	Total £m			
Children, Education & Families	-0.725	0.125	0.245	-0.355			
Social & Community Services	4.094	-0.279	-0.254	3.561			
Environment & Economy	-2.600	-0.254	-0.967	-3.821			
Chief Executive's Office	-0.400			-0.400			
Subtotal (a)	0.369	-0.408	-0.976	-1.015			
Funding Changes and Allowed Variations (b)	0.584	4.378	0.856	5.818			
Total Year on year variation (a+b)	0.953	3.970	-0.120	4.803			
Cumulative Shortfall	0.953	4.923	4.803				

#### Children, Education & Families Cabinet - 20 December 2011 Changes to Business Strategy and Variations to 2011/12 to 2015/16 MTFP

MTFP Line Ref	BS & Page (*)	Variations to Existing MTFP Savings	2012/13 £m	2013/14 £m	2014/15 £m	Total £m	
CEF21 (P1.12)	CEF p9	Bring Forward Home to School Transport saving	-0.500	0.300	0.200	0.000	Saving being achieved earlier than planned - underspend reported in Financial Monitoring Report throughout 2011/12.
CEF9 (P1.12)	CEF p9	Remove further saving for Early Intervention Service	0.500			0.500	Operation of the new Early Intervention Service commenced 5-6 months later than originally planned and has only just commenced operation in a stable situation. There may also be a need to transfer some resources between hubs.
CEF8 (P1.12)	CEF - p11-12	Remove unachievable Special Educational Needs (SEN) saving	1.000			1.000	Residential ASD provision was planned to provide savings of £1m per annum from 2012/13 but the building originally envisaged as appropriate did not become available. The original savings target is now unachievable but the capital programme now includes basic needs funding for alternative accommodation.
CEF26 (P 1.12)	CEF p12	Remove unachievable Schools Budget saving		0.500	0.195	0.695	Overhead costs of Local Authority run Children's Centres could not be eliminated however no longer appear in the Schools Budget.
CEF2 (P1.12)	CEF p14	Remove provision for potential double counting of savings	-0.500	-0.100	-0.150	-0.750	The impact of double counting across multiple savings has been eliminated so provision can be removed.
13CEF1	CEF p13	New duty to support Young People on Remand	0.150			0.150	From April 2012 Local Authorities will be responsible for the costs of young people remanded in custody as a consequence of a court appearance.
13CEF2	CEF p10-11	New duty to provide 25 hours education to unwell children	1.000			1.000	From September 2011 the authority has a duty to ensure that all young people of statutory school age receive 25 hours of education per week. This will be managed through the Hospital School.

#### Children, Education & Families Cabinet - 20 December 2011 Changes to Business Strategy and Variations to 2011/12 to 2015/16 MTFP

MTFP	BS &	Variations to Existing MTFP Savings	2012/13	2013/14	2014/15	Total	
Line Ref	Page (*)		£m	£m	£m	£m	
13CEF3	CEF p10-11	25 Hrs Education Pressure - to be met from Dedicated Schools Grant (DSG)	-1.000			-1.000	Cost of 25 Hour provision should be met from Dedicated Schools Grant
13CEF4	CEF p11	Use of Centrally Retained DSG	-0.300			-0.300	ldentify budgets which should be funded from Dedicated Schools Grant
13CEF5	CEF p14	Asylum Budget	-0.300			-0.300	Reduced budget required due to reducing client numbers
13CEF6	CEF p13	Corporate Parenting Restructure	-0.050			-0.050	Restructure corporate parenting on same principles as remainder of CEF
13CEF7	CEF p12	Connexions	-0.250	-0.250		-0.500	Reduce central support as responsibility for all age careers service moves to schools
13CEF8	CEF p13	Youth Offending Service	-0.300			-0.300	Restructure youth offending service on same principles as remainder of CEF
13CEF9	CEF p12	Children's Centres	-0.175	-0.325		-0.500	Protect services and reach to families provided by the county's 44 children's centres whilst making modest savings from eradicating duplication, sharing best practice and exploring innovative management and administrative solutions.
		Total Variations to Existing MTFP Savings	-0.725	0.125	0.245	-0.355	
		Existing MTFP Savings	-6.432	-0.719	-1.197	-8.348	
			-0.432	-0.719	-1.137	-0.340	
		Revised MTFP Savings	-7.157	-0.594	-0.952	-8.703	

(\*) CEF = Children, Education & Families Business Strategy

#### Adult Social Care Cabinet - 20 December 2011 Changes to Business Strategy and Variations to 2011/12 to 2015/16 MTFP

MTFP Line Ref	BS & Page (*)	Variations to Existing MTFP Savings	2012/13	2013/14	2014/15	Total	
& page (#)			£m	£m	£m	£m	
		Older People					
S5 (p2.25)	ASC p6 & p12	Rephasing of Community Transport Saving	1.100	-0.300	-0.100	0.700	The revised proposal is to provide transport for people who meet the eligibility criteria and require transport to access services. For those who are not eligible they will need to access services either through their own means or pay for transport provided by the council or other organisations.
S31 (p2.27)	ASC p6	Locality teams recalculated savings estimate	0.648			0.648	Savings from the reorganisation of the adult social care locality teams and the introduction of the brokerage service have not realised all of the planned savings within the anticipated time.
SC71 (p2.25)	ASC p6, p16- 18	Learning Disabilities Review of Internal Learning Disability Service	0.500	-0.250	-0.250	0.000	The plan to reduce funding to the internal supported living and day services by £1m over 2 years has partly been achieved through a management restructure. The remaining savings will now be achieved over 3 years through purchasing the service from external providers to enable the service to be provided more efficiently.

#### Adult Social Care Cabinet - 20 December 2011 Changes to Business Strategy and Variations to 2011/12 to 2015/16 MTFP

MTFP	BS &	Variations to Existing MTFP Savings	2012/13	2013/14	2014/15	Total	
Line Ref & page (#)	Page (*)		£m	£m	£m	£m	
13SCS1	ASC p7	Autism	0.050	0.100		0.150	The Autism Act 2009 and the subsequent statutory guidance requires local authorities and the NHS to seek to improve services for adults with autism, their families and carers. It is envisaged that further investment will be needed to meet the potential demands particularly of the needs of people at the higher end of the autistic spectrum and ensure a robust pathway exists, Work is underway to predict costs, which will include identifying areas where savings can be made through improving this pathway.
		Dhusiaal Disakilitiaa					
13SCS2	ASC p6-7	Physical Disabilities Additional demography	0.800	0.206	0.206		The calculation for demographic pressures for adults with a physical disability and or brain injury is below those forecast elsewhere and needs to be brought in line with the national average. In
13SCS3	ASC p6-7	Acquired Brain Injury	0.254			0.254	addition, it looks likely that the budget has become unrealistic due to the lack of demographic funding in the past.
		Total Variations to Existing MTFP Savings	3.352	-0.244	-0.144	2.964	
		Existing MTFP Savings	-10.346	-4.128	-6.667	-21.141	
		Revised MTFP Savings	-6.994	-4.372	-6.811	-18.177	

(#) Where these are changes to the existing MTFP the reference provides the relevant page(s) of the "Service and Resource Planning: Service Analysis 2011/12" publication available on the Council's website.

(\*) ASC = Adult Social Care Business Strategy

#### Community Safety Cabinet - 20 December 2011 Changes to Business Strategy and Variations to 2011/12 to 2015/16 MTFP

MTFP	BS &	Variations to Existing MTFP Savings	2012/13	2013/14	2014/15	Total	
Line Ref & page	Page (*)		£m	£m	£m	£m	
		Community Safety					
12CS19 (page 2.29)	CSafety p15-16	Savings to be identified from an alternative model for the provision of a trading standards service		0.100	0.100		An options appraisal for shared Trading Standards services between Oxfordshire and Buckinghamshire has been developed. This assessment seeks to exploit economies of scale and further reduce staffing costs. A joint service delivery approach could deliver more effective and resilient services at a lower cost and ensure that the service is able to capitalise on opportunities arising from the Government's consumer protection landscape review. However, the options appraisal did not identify significant savings that could result from shared services.
13SCS4	CSafety p15-16	Trading Standards - Service Restructuring		-0.100	-0.100		See above re alternative delivery model 12CS19 - there will need to be some re-structuring to deliver the planned savings as they cannot all be achieved through sharing services
CS26 & CS27	CSafety p17	Trading Standards - grant funding	0.050				The MTFP includes an assumed £0.090m increase in grant income from 2012/13. Whilst some of this is achievable it is not expected to be possible to fully deliver this proposal.
13SCS5	CSafety p17-18	Gypsy & Traveller Service - income generation	-0.050				See above re grant income CS26 and CS27 - additional income will be used to offset grant income savings in Trading Standards that are not deliverable

#### Community Safety Cabinet - 20 December 2011 Changes to Business Strategy and Variations to 2011/12 to 2015/16 MTFP

MTFP	BS &	Variations to Existing MTFP Savings	2012/13	2013/14	2014/15	Total	
Line Ref & page	Page (*)		£m	£m	£m	£m	
		Fire & Rescue					
13SCS6	CSafety p21	Personal Protective Clothing	0.051			0.051	After extending its current PPE contract which commenced in 2001 for an additional two years, and deciding to step back from a South East contract that would have increased costs of OFRS in the region of £90k per annum on its current PPE budget, OFRS, via OCC procurement has successfully undertaken its own tender exercise and has awarded a new 8-year contract to Lion Apparel Systems. The resulting 'total care' contract will guarantee high-quality, comparable fire kit for OFRS firefighters, at a cost of £0.047m per annum less than the South East contract and avoiding some of the potential cost escalation contract clauses in that contract.
							Nevertheless, despite the clear value for money the OFRS contract offers, it is still £0.051m per annum more expensive than the current budget. The Fire & Rescue Service will manage this pressure from within its total budget.
13SCS7	CSafety p19	Implementation of the Part Time Workers (Prevention of less favourable treatment) Regulations 2000	0.100			0.100	Retained fire fighters are classed as part time workers under these regulations. Claims are in the process of being settled and a one-off cost figure of £0.190m has been established, followed by an estimated annual revenue cost of £0.100m over the next few years, which may change depending on operational workloads and future settlements in terms of pensions, linked to equal pay.

Annex 2

#### Community Safety Cabinet - 20 December 2011 Changes to Business Strategy and Variations to 2011/12 to 2015/16 MTFP

MTFP Line Ref & page	BS & Page (*)	Variations to Existing MTFP Savings	2012/13 £m	2013/14 £m	2014/15 £m	Total £m	
13SCS8	CSafety p10	Fire Control - remove double funding	-0.117			-0.117	Notification of Fire Grant was received after Council agreed the 2011/12 budget. The additional budget was retained in Fire & Rescue, subject to a decision on Fire Control. This double funding can now be removed.
13SCS9	CSafety p19	Fire & Rescue - retained & wholetime pay budgets	-0.151			-0.151	See above re part time workers regulations and Personal Protective equipment - see above - this will offset pressures on the budget for retained firefighters who are classed as part time workers and the pressure on the costs of the new personal protective equipment budget.
		Total Variations to Existing MTFP Savings	-0.117			-0.117	
		Existing MTFP Savings	-0.444	-0.420	-0.100	-0.964	
		Revised MTFP Savings	-0.561	-0.420	-0.100	-1.081	

(#) Where these are changes to the existing MTFP the reference provides the relevant page(s) of the "Service and Resource Planning: Service Analysis 2011/12" publication available on the Council's website.

(\*) CSafety = Community Safety Business Strategy

#### Community Services Cabinet - 20 December 2011 Changes to Business Strategy and Variations to 2011/12 to 2015/16 MTFP

MTFP Line Ref & page	BS & Page (*)	Variations to Existing MTFP Savings	2012/13 £m	2013/14 £m	2014/15 £m	Total £m	
		Community Services					
13SCS10	CServ p19	Restructure libraries network	0.850	-0.064	-0.139	0.647	Change to planned saving
13SCS10	CServ p19	Further proposals as set out in report to Cabinet (item CA6) on 12 December 2011	0.009	0.029	0.029	0.067	reflecting public consultation
		Total Variations to Existing MTFP Savings	0.859	-0.035	-0.110	0.714	
		Existing MTFP Savings	-1.817	-0.412	-0.032	-2.261	
		Revised MTFP Savings	-0.958	-0.447	-0.142	-1.547	

(#) Where these are changes to the existing MTFP the reference provides the relevant page(s) of the "Service and Resource Planning: Service Analysis 2011/12" publication available on the Council's website.

(\*) CServ = Community Services Business Strategy

#### Environment & Economy Cabinet - 20 December 2011 Changes to Business Strategy and Variations to 2011/12 to 2015/16 MTFP

MTFP Line Ref	BS & Page	Variations to existing MTFP Savings	2012/13 £m	2013/14 £m	2014/15 £m	Total £m	
EE1/EE2	E&E p24	Highways & Transport Organisational restructure refinement	0.246	0.188	0.127	0.561	Refinement of management
(p3.15)							structure
09EE1/E E5 (p3.15)	E&E p22	Early realisation of Public Transport Contract savings			-0.176	-0.176	Increased level of contract savings
NP-A1	E&E p19	Pressures associated with the Atkins Contract (including capitalisation)	0.200	0.300		0.500	Refinement of partnership arrangement and impact of changing capital programme
CF	E&E p19	Use of the directorate's carryforward underspend from 2011/12	-0.425	0.425		0.000	One off use of forecast underspend to support Business Strategy.
NS1 &2	E&E p24	Ongoing impact of changes in park and ride parking charging policies		-0.650	-0.100	-0.750	Long stay charging, facility income and on street parking charges
NS-A1	E&E p22	Concessionary Fares - payments to bus companies	-0.200	-0.100		-0.300	Saving on bus company re- imbursements
AS1		Concessionary Fares second phase funding now not required	-1.200			-1.200	Second phase funding assumed in MTFP now not required
NP1	E&E p12 & 21	Energy cost pressures - Street Lighting (inflationary pressure 15% 12/13 10% thereafter) *	0.312	0.203	0.217	0.732	impact of energy cost inflationary pressures estimated at 50% over 5 years
		Growth & Infrastructure					
EE49/EE 34 (p3.17 & 3.14)	E&E p10	Revised Waste Recycling Centre Strategy - as agreed and publicised earlier in 2011	-0.015	-0.064	0.298	0.219	Impact of retaining Redbridge at weekends and on bank holidays
EE35 (p3.14)	E&E p10	Delay in Waste Treatment saving - planning		0.244	-0.244	0.000	Delay in operational implementation of Energy from Waste Facility
EE46 (p3.16)	E&Ep5	Partially met Directorate Integration saving - due to change in operating model	0.242			0.242	Impact of changed directorate operating model
NR3	E&Ep14	Economic Growth	0.200			0.200	Increased support in the Local Economic Partnership (LEP) in helping to address ongoing economic challenges
NR5	E&E p15	Transition to Community Infrastructure Levy (CIL) *	0.100		-0.100	0.000	Transition from the current developer contribution regime
NS4	E&Ep9	Waste Management cost saving due to increased recycling/composting performance (also see AS2).	-0.500			-0.500	increased recycling and composting performance
AS2	E&Ep9	Waste Management cost saving (reduced tonnage and better performance) from 2010/11 previously used to fund one-off treatment bid and planning costs. At risk as this assumes tonnage remain low in the	-1.000			-1.000	Combined reduction in the overall tonnage disposed of resulting from the impact of the economic climate and increased performance
	1	future.	ge 98				

#### Environment & Economy Cabinet - 20 December 2011 Changes to Business Strategy and Variations to 2011/12 to 2015/16 MTFP

NS-C1 E&I p9- NR4 E&I NR6 NS-D1 E&I	9-10	Landfill Allowance Trading Scheme (LATS) budget - reduce by 50% the budget available for LATS due to better waste performance - substantial element is temporary for 2-years as it forms part of the VfM valuation for the Waste Treatment contract. OWP Financial Arrangements - rebasing the target	-0.500	-0.600	0.325	-0.175	Better recycling/composting performance and reduced levels of tonnage disposed has reduced the pressure associated with LATS fines/ trading
p9- NR4 E&I NR6 E&I NS-D1 E&I	9-10	the target		-0.600			
NR6 NS-D1 E&I	&E p11					-0.600	Rebasing of the recycling targets based on better actual performance
NS-D1 E&I		Property Asset led reviews and Big Society	0.150			0.150	Pilot programme locality reviews
NS-D1 E&I		Conditions Surveys	0.050			0.050	
NP2 E&I	&E p11	Increased realisation of Portfolio Reduction savings (net of dilapidation costs & requires business case approval in 2012/13)	0.000	-0.100	-0.450		Realisation of additional savings relating to the asset rationalisation programme
	&E p12	Energy Reduction - Revenue investment	0.250		-0.250	0.000	Further contribution to invest to reduce our energy consumption
CC12 E&I (p3.20)	&E p29	Oxfordshire Customer Services Re-profiling of Customer Services savings	-0.210	0.078	0.087	-0.045	Re-profiling of Customer Services savings targets
	)	Pressure on existing OCN services - loss of schools income - requiring capital investment (will rise to £0.545m by 2016/17)		0.172	0.213	0.385	Cost of schools pursuing other solutions to the Councils Oxfordshire Community Network (OCN)
NS7 E&I		OxOnline Project (replacement of OCN infrastructure) - <u>requiring capital investment</u>			-0.564	-0.564	Reduced revenue costs of operating the OxOnline project
NS-E1 E&I		Telephony Strategy (assumes all budgets transfer to ICT) - requires funding from the Efficiency Reserve.	-0.200	-0.200	-0.200	-0.600	Reduced reliance of fixed line desk based telephony
NS-F1 E&I		The New OCS Operating Model	-0.100	-0.150	-0.150	-0.400	Extending the model for Human Resources and Finance
		Total Variations to Existing MTFP Savings	-2.600	-0.254	-0.967	-3.821	
		Existing MTFP Savings	-9.799	-5.952	-3.303	-19.054	
		Revised MTFP Savings	-12.399	-6.206	-4.270		

(#) Where these are changes to the existing MTFP the reference provides the relevant page(s) of the "Service and Resource Planning: Service Analysis 2011/12" publication available on the Council's website.

(\*) E&E = Environment & Economy Business Strategy

#### Chief Executive's Office Cabinet - 20 December 2011 Changes to Business Strategy and Variations to 2011/12 to 2015/16 MTFP

MTFP Line Ref & page (#)	BS & Page (*)	Variations to Existing MTFP Savings	2012/13 £m	2013/14 £m	2014/15 £m	Total £m	
		Chief Executive's Office	İ				
13CEO1	CEO p15	Support for the military in Oxfordshire	0.100			0.100	Replace Local Authority Business Growth Incentive (LABGI) grant and other one off funding.
13CEO2	CEO p6	External Audit Fee (10% reduction)	-0.027			-0.027	Reduction in 2012/13 fee payable to the Council's external auditors as notified.
13CEO3	CEO p15	Structural Changes	-0.173			-0.173	Changes across the CEO Personal Office and Strategy & Communications
13CEO4	CEO p15	Funding for consultations including libraries	-0.300			-0.300	Being utilitised to reduce the shortfall in savings on libraries
		Total Variations to Existing MTFP Savings	-0.400	0.000	0.000	-0.400	
		Existing MTFP Savings	-0.382	-0.225	-0.046	-0.653	
		Revised MTFP Savings	-0.782	-0.225	-0.046	-1.053	

(#) Where these are changes to the existing MTFP the reference provides the relevant page(s) of the "Service and Resource Planning: (\*) CEO = Chief Executive's Office Business Strategy

CA7



# Business Strategy 2012/13 to 2014/15

## **Children, Education & Families Directorate**

Page 1 of 17

### Introduction

- As outlined in the Business Strategy agreed for 2011/12 to 2014/15 the context for Children's Services has changed significantly in the last two years and will continue to change over the period leading up to 2015/16. In the last year there have been significant changes affecting all aspects of our work. The **Council's Business Strategy** and our **Business Strategy** were devised to support us in proactively meeting the challenges in the last year and enabling us to react swiftly to unexpected changes affecting our work in the years to come.
- 2. In order to deliver required savings the Business Strategy was designed to fundamentally rethink how we could meet our statutory responsibilities and duties in a different way. In the first year of our Business Strategy significant aspects of service and structure have been redesigned. We have been shaping our services and structure in a more co/ordinated way, based on research of what interventions work and how the most cost effective use of resources can be made. Our aim has been to deliver services that are more efficient *and* effective. We have been implementing change that aims to:
  - Deliver good outcomes for all children and young people;
  - Secure for the poorest and most vulnerable in society, the ability to improve their outcomes by effectively targeting resources to those most in need;
  - Engage non state providers, communities or partnerships in delivering those outcomes locally;
  - Continually strives to improve the economic efficiency and effectiveness of our activities.
- 3. Over the last twelve months the Directorate has:
  - kept a sustained focus on delivering savings and improving performance;
  - designed, consulted on and implemented service and structural changes which have delivered the savings within the Medium Term Financial Plan (MTFP) for 2011/12 and made significant progress on the delivery of savings for 2012/13 onwards;
  - kept focus on improving outcomes for children, young people and their families ensuring delivery of improved service performance for 2011/12 to date in the face of considerable and sustained demand, particularly in children's social care;
  - supported schools, academies and colleges through a period of financial change and increased our ability to offer services to them that historically we had neither costed, charged for or traded.

4. As experienced by most Directorates within the Council there has been a significant number of Government commissioned reviews, consultations, and policy changes in the last year. These will inevitably require changes to the ways in which we work and these are taken into account in setting the priorities for the services in the coming months and years.

### **Priorities and objectives of the Directorate**

5. The three priorities for the Directorate and its partners for 2010-2013 outlined within the Children and Young People's Plan (CYPP) agreed by the Oxfordshire Children and Young People's Trust (OCYPT) are:

#### Keeping all children and young people safe

- Children and young people to grow up in safe, healthy and supportive environments.
- Children, young people and families to be able to access strong preventative and early intervention services before problems get worse.
- Children and young people, who suffer abuse or neglect, to receive the best possible service. This means that those at risk of harm, or who are suffering actual harm, will be a top priority for all agencies.

### Raising Achievement for all children and young people

- Children and young people to achieve their full potential by accessing outstanding learning opportunities, play and positive activities.
- Children and young people to feel happy, safe and to strive to do the very best they can.
- Children and young people to become confident to support themselves and actively contribute to their local community and beyond.

### Narrowing the gap for our most disadvantaged and vulnerable groups

- To narrow the gap in achievement by providing vulnerable children and young people who are missing out with greater access to high quality provision and services.
- To ensure that children, young people and families benefit from effective, early and targeted support when they face additional challenges, in particular, those with learning difficulties and disabilities.
- To ensure that organisations work together, in partnership with children, young people and families, to break the cycle of deprivation and low expectation, particularly for children living in, or on the fringe of poverty.

- The CEF Directorate's services, provision and influence make a major contribution to delivery of the objectives and targets in the CYPP. In order to have more impact on achieving those objectives, CEF has developed the new Early Intervention Service which is charged with contributing to targets that will 'Narrow the Gaps' in outcomes for vulnerable children and will contribute to raising achievement through enhancing school readiness and resilience.
- The new Strategic Plan for Education, currently being consulted upon, recommends new ways of working and a more focussed and accelerated range of actions that when combined have the potential to deliver a positive shift in educational attainment across all Key Stages.
- The Oxfordshire Children and Young Person's Plan produced in 2009 will require renewal with the introduction of the newly created Health and Wellbeing Board. This will need to reconsider priorities and introduce new ways of working as a consequence of the current rapidly changing landscape of public services.
- 6. The Directorate has contributed to the priority outcomes of the Council in the following manner:

### Thriving Oxfordshire

The introduction of early intervention hubs has focused resources in areas where priority needs have been identified. This has enabled assets to be maximised whilst focusing on what research identifies as the most crucial points in children's lives so as to ensure they achieve best possible outcomes. In addition the child protection and family support service of the County Council working with key partners, under the auspices of the Local Safeguarding Children's Board, help to keep children safe from harm in the range of settings they live, learn and play in.

### Healthy and Thriving Communities

The Directorate is committed to keeping all children and young people safe; raising achievement for all children and young people and narrowing the gap for the most that are most disadvantaged and vulnerable. To achieve this, the service will ensure that organisations work together, in partnership with children, young people and families, so as to break the cycle of deprivation that has such a negative influence on their lives and lives of their families.

The Directorate will work with communities and local partners to broker new ways of working so as to deliver aspects of services that can no longer be funded through mainstream Council revenue budgets. Consultation and engagement with young people through "sounding boards" and other related mechanisms will be central to these ways of working.

Page 4 of 17

All universal services available for children and families are aimed at promoting resilience and independence. There are a range of effective preventative services in place whose main objective is to avoid the need to escalate to more formal statutory levels of intervention. Where additional needs occur these are identified early to ensure that appropriate support can be provided to meet those needs. For children and families with specialist or complex needs services are provided to effectively meet their needs, reduce the risk of family breakdown and appropriately safeguard their welfare.

#### Efficient Public Services

The business strategy proposes the development and delivery of simpler structures, where possible combining the functions of teams and significantly streamline management and administrative functions. The ambition of the strategy is to creating lean teams, with decision making devolved whenever possible to the front-line. The intention is to make better and more effective use of resources. The recent establishment of a Joint Commissioning team will contribute to the delivery of the corporate business strategy by creating a single support service across adults and children's directorates. A review of the commissioning and contracting function will follow to ensure that contracted services are managed efficiently. The review will be carried out with a view to enabling further integration with Oxfordshire Clinical Commissioning Group, subject to approval from the nascent Health & Wellbeing Partnership.

### **Delivering the Business Strategy**

### **Directorate Statement**

Directorate	Children, Education & Families
2011/12 Gross Budget	£540.447m (Including a Schools Budget of £381.092m)
2011/12 FTE	FTEs

Year on Year changes as per 2011/12 – 2015/16 MTFP	2012/13	2013/14	2014/15	Total
	£m	£m	£m	£m
Previously Agreed Pressures and Funding	-0.460	-0.693	0.210	-0.943

### Variations to MTFP Savings

Year on Year	2012/13	2013/14	2014/15	Total
	£m	£m		
Previously Agreed Savings	-6.432	-0.719	-1.197	-8.348
Variations to 2011/12 MTFP	-0.725	0.125	0.245	-0.355
Savings				
Revised Savings	-7.157	-0.594	-0.952	-8.703

- 7. The business strategy last year outlined the significant transformation required in order to deliver our financial and performance objectives. All of the work that we have delivered has aligned to the Corporate Business Strategy strands:
  - Customer Focus;
  - Reshaping Management by 25%;
  - Changing the way we work;
  - Supporting Customer Service Centre;

- Supporting Asset Management Strategy;
- Information, Communication & Technology (ICT);
- Supporting community self-help & Big Society;
- Service and Structure Re/design.
- 8. The Directorate has implemented significant changes to the design and structure of the service. We have created an entirely new way of delivering our statutory responsibilities and designed our services based on research evidence to deliver a new Education & Early Intervention Service (EIS), redesigned some of our Social Care teams and started the redesign of our performance, quality assurance and commissioning arrangements with Social and Community Services (SCS).
- 9. We undertook a public service consultation and staff consultation on our structure in February April 2011. Cabinet approved the reorganisation proposals in April.
- 10. The changes and reduction in staffing has involved a major commitment from the Directorate and colleagues from HR and Finance. There have been a number of challenges to resolve but overall the implementation of new organisational arrangements has been achieved without a major reduction in the performance of the service. Of significance:
  - The highest levels of reductions have been in management tiers leading to a leaner more focused management group. As we have undertaken our staffing restructure we have reviewed and amended the terms and conditions of some of our staff moving them where appropriate to Green Book conditions.
  - There has been no loss of frontline social work posts
- 11. These changes do not include staff in the Quality and Compliance Service who are just commencing their restructuring with their colleagues in SCS as part of the new Joint Commissioning Service.
- 12. We have taken a consistent approach to pay protection using the economic efficiency calculations and have held our protection at the equivalent of one grade for one year only. We believe this will reserve our position against potential changes in the economic position of the Council.
- 13. Our Business Strategy outlined the importance of ensuring that new structures are supported through good organisational development and training in order to realise the benefits of new ways of working. As a consequence of our work in appointing between May and September we have not been able to commence our entire programme of organisational development

because staff have only recently been appointed. We are asking for these funds to be carried forward for 2012/13. We do not recommend that these funds should be taken as a saving because the success of our revised structure is dependent on supporting staff and managers to work differently through a well-resourced and sustained programme of development and training.

### Early Intervention Service

- 14. One of the best examples of strands of the Corporate Business Strategy being delivered alongside the CEF Business Strategy is implementation of the new Early Intervention Service (EIS). The programme to set up the EIS Hubs and Satellites has involved a full range of partners including the Police, Health, Schools and children, young people and parents/carers. From a position of having 26 young people's centres, all part of the Council's asset and provision, we now have nearly all of them secured either as a hub, satellite or through a Big Society sustainable solution.
- 15. Colleagues from Environment & Economy (E&E), ICT and Finance were part of the work streams to ensure that asset management issues, finance and ICT were provided on budget and on time to support the opening of the new EIS. All but one of the hubs were ready for the 1 September 2011 commencement. Health in particular have been part of the work streams designed to bring the hubs on line and they are currently working on how they can further integrate their work alongside the EIS.
- 16. Our Early Intervention Service (EIS) is an innovative way of working and we have drawn up a comprehensive Performance Management Framework which links all data collection to key outcomes for children, young people and families. These include:
  - Improving children's school attendance and engagement;
  - Improving young people's engagement in Education, Employment & Training (EET);
  - Preventing young offending;
  - Reducing Under 18 conceptions;
  - Maximising take up of early years;
  - Ensuring improved educational outcomes for LAC
  - Reducing referrals to social care and providing sustained support for families leaving social care
  - Reducing level of young people admitted to hospital for non/accidental injuries including self/harm;
  - Improving early years foundation stage profile results for vulnerable and disadvantaged groups;

- Promoting health and well/being;
- Supporting young carers.
- 17. The establishment of the seven new EIS hubs has been a mammoth piece of work accomplished through a project board with a number of separate task and finish groups. This work has all been completed on time and as initially envisaged for the 1 September 2011. All of the new hubs have been fully operational since 1 September and 6 of the 7 hubs are fully established in their permanent premises. Only the Witney hub is currently operating from temporary premises due to site difficulties and other delays to building works required at their permanent location. The new hubs are operating in line with the restructured budgets for their activities.
- 18. Over 391 individual families transferred to the EIS as of 1 September. We have sustained the number of youth work sessions across the period of our restructuring. Before the restructuring there were 201 sessions of youth work, we are running the same amount of youth work sessions and planning to increase from that baseline. Since 12 September we have increased sessions from 67 evening and weekend open access sessions to 78 sessions evening and weekend open access sessions, this represents an immediate 14.2% increase. These figures do not include all the targeted sessions that are also taking place so the offer of sessions to youth overall exceeds 78. Comprehensive timetables of activities are in place in all the hubs.
- 19. Monthly monitoring for September 2011 forecasts that Home to School Transport costs will be lower than the reduced budget. This includes the effect of re/tendering and reorganisation of routes for the September 2011 school admissions round. The Directorate proposes that the further savings on Home to School Transport previously planned for 2013/14 and 2014/15 should be brought forward by one year. There should be no impact on current service delivery.
- 20. Whilst the required savings for 2011/12 are on track to be met, the future years' proposals present some challenges. Firstly, the medium term financial plan 2011/12 to 2014/15 included £0.5m further savings from the Early Intervention Service during 2012/13. As indicated above, operation of the new Early Intervention Service commenced five to six months later than had originally been envisaged and has only just commenced operation in a stable situation. Differing needs are being identified in each hub area which may give rise to a need to transfer some resources between hubs. Due to these two factors it is now thought inappropriate to set a further significant savings target for the Early Intervention Service. It is proposed to remove this proposed variation from the 2012/13 financial plan.

#### Education

- 21. As part of our restructuring we have redesigned our Education service and brought it together with the Early Intervention Service under one Deputy Director. The role of the Local Authority (LA) in school improvement remains uncertain. The Education Bill is currently progressing on its passage through Parliament and the House of Lords. All of the grants supporting additional resources for the LA were removed in addition to the funding from National Strategies which was already due to end and which was known prior to the last general election.
- 22. Funding uncertainties for schools and the LA may affect both CEF and Council. Oxfordshire Schools are in the lowest quartile of per pupil funding in England. The recent Local Authority Central Services Equivalent Grant (LACSEG) consultation could have a significant financial impact on us; however DfE has not yet published any outcomes from the consultation. Assuming the government mechanism to deduct funds from local authorities to pass on to academies is unchanged from proposals in their consultation, if all maintained schools nationally converted to Academies this could give a £24m consequence for us through the LA Formula Grant allocation based on 2012/13 budget values. Since the potential deduction exceeds the amount spent by the Directorate on the relevant services, estimates of the potential impact in each year have been built in to corporate budget assumptions for the authority as a whole.
- 23. The Schools Strategic Funding Review has delivered a methodology for the Early Years Single Funding Formula and is awaiting further developments on the Schools Funding mechanism to complete its work. Financial modelling has been made and once we know the outcome of the reviews nationally we will be in a good position to move forward with local funding formula changes.
- 24. As part of the Directorate's engagement with schools we are committed to challenging poor attainment levels. We are ambitious as part of our community leadership role to work with parents, governors and the local media to ensure that in Oxfordshire we are more aspirational for all of our children in young people. The Lead Member for School Improvement will in 2012/13 ensure a targeted focus on improving those schools who are below floor targets or who are seen to be "coasting". Actions have where appropriate been taken to sustain current provision and arrangements. The on/going impact for the Directorate and Schools will be addressed within the planned Education Strategy.
- 25. During July DfE implemented a long unused provision of the Education Act 1996. This extends our duty to provide education for children out of school with medical needs to 25 hours per week with effect from September 2011. We have been working to quantify the pressure, and find different ways to deliver differently with the Hospital School and Home Tuition service. We have

Page 10 of 17

cautiously estimated a pressure of £1.0m. This cost falls within matters that can be met from the Dedicated Schools Grant however Schools Forum will need to formally consulted on our proposals to meet this duty. If the duty can be met by increasing the budget and activities of the Hospital School there should be no impact on the regulatory Central Expenditure Limit (CEL). For budget setting purposes it is currently assumed that this £1.0m cost can be met within the DSG.

- 26. Education of young people of statutory school age is a legitimate charge on the Dedicated Schools Grant. Schools Forum must be consulted before such a charge can be made. Making this provision through the Hospital School would ensure that the budget was included in the total delegated budget of the authority, thereby avoiding additional costs falling on centrally retained budgets. The Central Expenditure limit would therefore not apply. Schools Forum has very helpfully supported a proposal that the costs of making this provision during 2011/12 can be met from DSG balances. As there is sufficient available funding within the DSG to meet all formal requirements such as the Minimum Funding Guarantee for schools as well as the provide the increased budget for the Hospital School budget proposals currently assume that this pressure will be met from DSG in 2012/13 and beyond. However it is important to note that Schools Forum has not yet been formally consulted on this proposal and consideration will need to be given to their views once they are known.
- 27. The directorate is trying to determine the costs associated with the new duty to provide free early education for 'most disadvantaged' 2 year olds. We have yet to see the guidance on what constitutes the most disadvantaged and therefore cannot accurately predict the resource consequences for us. We estimate the costs will over time build up to between £1m and £2m. Indications from government are that a new grant "Fairness Premium" will be introduced from April 2013 which should be used to provide early education for all disadvantaged 2 year olds. Oxfordshire's allocation from this grant has not yet been announced. At present it is assumed that the cost of the required provision will be met in full by the new grant.
- 28. We have been building up our ability to trade services to schools. An example of this is our Educational Psychology Educational Service which has generated an income of £0.438m in its first year of trading.
- 29. It is proposed reallocate the funding source for a number of central budgets to improve the clarity of the use of DSG, and at the same time to reduce some existing DSG contingency allocations. Overall these adjustments will result in a £0.300m reduction in funding required from the authority's base budget.
- 30. We had planned as part of the Business Strategy to deliver an Autistic Spectrum Disorder (ASD) unit within Oxfordshire to meet the special educational needs (SEN) of children and young people who are currently placed outside of the County. This would give us financial savings and be more effective for children and young people. Our number of ASD children placed outside of

the county is higher than statistical neighbours and the needs are growing for ASD SEN children and young people. We had originally planned to utilise a property asset realised through the plans for local Libraries. However, this has not been possible and this has delayed some of our planning, we continued our search and also held consultation meetings with parents/carers and other groups including the voluntary sector. (Cross reference CEF 8 in last year's plans). Members of the Capital Investment Board (CIB) have approved a proposal for a capital investment for basic needs and feasibility study based at the Ormerod special school site (CIB Minute 9 August 2011). This has resulted in us seeking to re/profile the saving for forthcoming years. Current proposals simply remove the existing £1m saving target from 2012/13. The replacement saving is not yet modelled in these papers however should contribute part year effect in 2014/15 with full effect by 2015/16 The Directorate will bring forward proposals to meet the 2013/14 shortfall during 2012, alongside considering the impact of other major changes affecting local authority funding.

- 31. It was originally intended to reduce the LA contribution to centrally retained elements of the Schools Budget so as to provide £1m savings in 2011/12, a further £0.5m in each of 2012/13 and 2013/14 and £0.195m in 2014/15. In fact the whole of the LA contribution has been removed from the Schools Budget in the 2011/12. Some £0.5m represented overhead costs of the local authority run children's centres and as part of the changes this money is now held within the Children's Centres budget of the authority. Consequently one of the tranches of £0.5m savings cannot be achieved. In effect £1.7m of the total planned saving has been realised during 2011/12. The Directorate proposes to remove the future savings associated with this proposal from the medium term plan.
- 32. The coalition government has made schools responsible for providing an all age careers service since September 2011 however OCC has continued to fund some transitional support for schools through 2011/12. It is proposed to further reduce that extra support during 2012/13 and cease support from April 2013. It is intended that the Early Intervention Service will pick up responsibility for tracking and assisting young people who are not in employment, education or training.
- 33. Work has commenced to review the management structure and commissioning arrangements currently in place for Children's Centres. This review would seek to align the service provision along the hub model ensuring a seamless service for children and their families from birth to 19 years old. Savings with the review are expected to be £175k in 2012/13 with a further £325 in 2013/14. This will protect services and reach to families provided by the county's 44 children's centres whilst making modest savings from eradicating duplication, sharing best practice and exploring innovative management and administrative solutions.
- 34. The cost of the City Schools Re/Organisation (which was implemented during 2003/04) was repaid in full ahead of schedule during 2010/11, therefore releasing a saving earlier than previously anticipated.

### Children's Social Care (CSC)

- 35. The reorganisation of services has been completed and new managerial arrangements have been put into place. Teams (although not changed in size) have changed the way in which they are organised. CSC has continued to work with increased and sustained demand for child protection services over the last year.
- 36. The £0.050m savings required from the corporate parenting budget will be met from the reorganisation work currently underway. It is intended that current management arrangement within the service be reconfigured so as to create better fit, improve management arrangements and reduce staffing costs. This will be achieved without recourse to redundancy.
- 37. As part of 2012/13 business strategy refresh we will be re/designing the Youth Offending Service (YOS). Work to review the YOS was already underway and we paused this work during the YOS inspection. We are undertaking benchmarking of the service against other YOS in order to assist our review and redesign. Redesigning management and staffing structures consistently with the restructuring of other parts of the Directorate is estimated to save £0.300m per annum. Changes in regulations will require local authorities to pick up the remands to custody costs for young people sentenced by the youth courts. This is likely to take affect from April 2012. On the basis of previous sentencing patterns it is estimated that the additional revenue cost that will fall to local authority are likely to be in the region of £0.150m.

38. The demand for CSC has continued to increase year on year:

- **Contacts** to CSC have increased year on year, in 2008/09 they were 10,208, increasing in 2009/10 to 12,046 and we estimate based on the first six months of this year will increase to 16,265
- **Referrals** have increased from 4,928 (2008/09), to 5,501 (2009/10) and we estimate based on the first six months of this year will increase to 6,398.
- Initial assessments have increased from 2,715 (2008/09), to 3,292 (2009/10) to 3,373 (2010/11) and we estimate based on the first six months of this year will increase to 3,521.
- **Core assessments** have increased from 880 (2008/09), to 1,317 (2009/10) to 1,859 (2010/11) and we estimate based on the first six months of this year will increase to 2,210.
- 39. The service will need to implement the recommendations of the Professor Eileen Munro Reports and will continue to work closely with the Oxfordshire Safeguarding Children Board to ensure adequate provision of safeguarding services.

- 40. The number of children with a child protection plan has increased and the number of care proceedings has seen a corresponding increase. Legal services will quantify these pressures in their contribution to the Chief Executives Star Chamber. The service is meeting increased demand, and sustaining performance improvements this is a significant achievement although clearly increased demand may lead to additional resource and capacity pressures.
- 41. Over the past 12 months, the number of eligible young people for the Unaccompanied Asylum Seeking Service have reduced, with the trend likely to continue in the upcoming years. The expected current year underspend is proposed to be carried through to the rest of the financial plan as an additional £0.300m savings.

#### **Cross Directorate Delivery**

- 42. The creation and transfer of The Business & Skills Team has replaced our 14-19, 16-19 and Oxfordshire Education Business Partnership arrangements. The budget and savings targets associated with this team were transferred to Environment & Economy on 1 October 2011. Savings targets for 2010/11 are forecast to be achieved and budget planning show that savings will be met as agreed for 2011/12.
- 43. As part of the service and resource planning last year, the Music Service was transferred to CEF. A saving for the Music Service to achieve a greater saving as part of this year's Business Strategy was set and is on target to be met. Our approach has been consistent with the Outdoor Centres, in that we expect the Music Service to be self-funding. The Music Service has a plan to deliver and will be assisted to deliver further reductions, for example any new appointments for music tutoring will be made on Local Government terms and conditions unless a qualified teacher is required for the role.
- 44. In addition to the above, due to the complexity of the restructuring proposals for Children's Services during 2011/12, the medium term financial plan included a provision for the potential impact of double counting across multiple savings proposals. As the restructuring nears completion it is now becoming clear that the impact of double counting was much less than was provided for. Accordingly this provision is no longer required for future plans and will also be removed.

#### **Performance Achievements**

45. During 2011/12 the Directorate has sustained performance in most areas and delivered a number of key performance improvements including:

Ofsted Inspections:

- Unannounced Inspection of Referral and Contact arrangements (November 2010) no priority actions.
- Safeguarding and Looked After Inspection (May 2011) Judgement Overall Good (20 summary judgements of good, one outstanding, one adequate, none inadequate)
- Children's Homes (July 2011) Good with outstanding features
- Adoption Inspection (July 2011) awaiting publication.

Performance improvement in

- The proportion of CP plans lasting 2+ years has decreased from 8.8% (2009/10) to 5.5% (2010/11)
- The timeliness of LAC reviews improved during 2010/11 (from 88.4% to 93.7% which is 0.7% above target)
- The number of children adopted in 2010/11 was 21 and over 90% of them were adopted within 12 months of agency decision. This compares favourably with similar authorities.
- The LAC population has reduced from 450 (Mar 2010) to 430 (Mar 2011) even though there has been a rise in care proceedings indicating that the needs of the LAC population are elevated, but the LAC population has been well/controlled by our edge of care services.
- More families have been supported by our Family Information Service (FIS) during the first quarter of the 2011/12 business cycle (April / June 2011); we supported 105 vulnerable families with the provision of in/depth, brokerage support.
- The percentage of care leavers in employment, education and training (EET) has held up well and improved during 2010/11, up from 76.5% in Q1 to 78.4% (well above the national average) by Q4, this is despite the difficult economic climate.
- The proportion of 16-18 year olds not in education, training or employment (NEET) fell from a high of 8.1% in 2010/11 to 5.7%, despite the continuing difficult circumstances. This is below the national rate of 6.0% and the latest figures show some of our statistical neighbours are as high as 19%.
- We have had particular success this year with 71% of our Early Years / Childcare providers being judged Good or Outstanding. The number of childminders getting a good grading on their first inspection has improved and there are improved ratings for childminders who previously had inadequate inspection results.

- The percentage of Key Stage 2 pupils attaining the threshold Stage 2 achievement of level 4 or above in both English and Maths remains above the national average, at 75%.
- Progression rates from Key Stage 1 to Key Stage 2 have improved to above the national average.
- Rates of teenage pregnancy have fallen for the last two years, with a 13% reduction from last year to a rate of 26.1 conceptions per 1000. This is the lowest level since the start of the Teenage Pregnancy Strategy in 1999. Our latest figures show a continuing improvement in 2010.
- Permanent Exclusions have been reduced by over half in two years (81 in 2008/09, 44 in 2009/10, 36 in 2010/11). There were two permanent exclusions from Primary schools in 2010/11, compared to six in 2008/09. There were no special school permanent exclusions in 2010/11 compared to two in 2009/10. There have been no permanent exclusions of Looked After Children in the last three academic years.
- 46. We have increased the number of centres offering Duke of Edinburgh (DoE) awards from 37 to 53. There has been a 13.59% increase in the number of active participants with 3294 young people now engaged on a programme. Within the overall growth is an increase of 190% for vulnerable young people, this includes a 6.25% increase of young people with disabilities and a 75.25% increase in Black & Asian Minority Ethnic participants. The number of adult volunteers has risen by 10.45%. These figures raise Oxfordshire to above the national average with numbers still on the increase.
- 47. We have successfully run a pilot of the National Citizen Service within the county. 34 young people successfully completed their National Citizen Service in Oxfordshire in the summer 2011, and a further 17 young people completed the initial phases of the programme. The programme reached a wide and diverse range of young people including 11 young people in the care system and 14 with disabilities. The 6 week programme involved completing an outdoor adventure residential, an in/county residential exploring the concept of 'social action'; and 3 further weeks planning and undertaking social action projects in 4 areas across Oxfordshire:
  - Witney young people raised £484.17 for Witney Community hospital by holding a fundraiser day
  - Abingdon young people raised £245 for The Abingdon Bridge project by holding a fundraiser day Oxford young people raised £304.05 for Oxford Homeless Pathways by doing a 12 hour fast, dressing up in fancy dress and completing challenges to "Make Oxford Smile"
  - Banbury young people raised £785 for Katharine House Hospice by undertaking a "Teen Zoo" 30 hours sitting in a cage which they constructed in the centre of Banbury dressed as zoo animals.

48. We have developed, with over 250 young people a new website (OXME), for children and young people in Oxfordshire. This has reduced thirteen separate websites into one and it now has space for different ages of children and young people.

#### Conclusion

- 49. This report outlines the current position of the Directorate in relation to its current operational and financial performance along with the key risks that must be addressed. It provides proposals to address the financial challenges facing the service in 2012/13 along with details of how variations to the agreed medium term financial plan will be managed.
- 50. There have in recent months been considerable challenges for the Directorate, in particular, the reorganisation of our services, the delivery of significant savings and the outcomes of a number of major service inspections from our regulators. These have in large part been met and place ourselves in a position to move positively forward in 2012/13.
- 51. There is a need to refresh the current business plan in order to capture current Government thinking and address the priorities and ambitions of the County Council. This needs to be done against a backcloth of reducing resources and new relationships with partner organisations. It is intended to develop this work in the coming months and present to Cabinet in March of 2012 for consideration.

Jim Leivers Acting Director of Children, Education and Families

2 December 2011

Page 17 of 17

Page 118

This page is intentionally left blank



# **Business Strategy**

2012/13 - 2014/15

Social & Community Services Adult Social Care

Page 1 of 28

Annex 3b

### **Directorate Statement**

The Social & Community Services vision is to support and promote strong communities so that people live their lives as successfully, independently and safely as possible.

CA7

There are four key elements of our overall Social & Community Services strategy as explained below:

### 1) Prevention "keeping people well"

By supporting people early on some individuals may not need to use adult social care services. Other people may need less support or not need it until later. Savings will be delivered through developing long term support options that prevent more people from having to go into hospital or a care home. We can also create other ways to care and support people safely which will save money at the same time.

#### 2) Personalisation "promote choice and control"

Personalisation is a new way of working which the council was developing before the most recent changes to public spending. It is a way of working which makes sure people have more choice and control over the way they are supported in living their lives. One part of this is called self directed support. Using this new way of working people who are eligible for social care support from the council, can decide how they want to be supported through their personal budget. People are allocated a personal budget which is calculated using a formula called the Resource Allocation System. Savings are possible through providing services more efficiently. Personalisation is also about developing services that can be used by anyone and not only people who have care and support needs.

#### 3) Protection "keeping people safe"

We have to ensure that people do not have to worry about becoming vulnerable. We have to ensure that they can live a life free from both abuse and the fear of abuse and can have care and support which meets their needs. We will treat people as individuals and with dignity and respect.

### 4) Partnerships "working together"

We will achieve our overall strategy and efficiencies through working together with people who use services, carers and the wider community alongside our partners in the

• health sector

Page 120

Page 2 of 28

- district, parish and town councils
- community, voluntary and faith sector
- fire & rescue and police services
- independent sector

### **Adult Social Care**

### The Adult Social Care Strategy

In partnership with the Health Service, Social & Community Services delivers crucial care services to the adult population of the county. We support the health and wellbeing of all adults by managing, designing and delivering/ procuring adult care services – this includes services for older people, adults with learning disabilities, adults with mental health problems and those with physical and sensory impairments. The key elements of the strategy over the next 5 years are:

 Keeping people well through investment in services that prevent some people from needing to access social care services and by reducing or delaying the need for care for others. The types of services include information and advice, reablement (short term help people to recover their abilities to look after themselves after an operation or accident), falls prevention, continence services, dementia services, carers support services, services for social isolation, employment, assistive technology, occupational therapy, equipment and day opportunities.

- 2) To ensure people can live a life free from abuse and the fear of abuse and can have care and support which meets their needs. We will treat people as individuals and with dignity and respect. We will take action to protect people where appropriate.
- 3) Ensuring people have more choice and control over the way they are supported in living their lives. Self directed support is the means by which people are allocated a personal budget, based on their needs, to arrange and purchase their own care and support. Most services are purchased from providers external to the County Council and this will increase over the next 2 years. The Resource Allocation System uses a formula to calculate personal budgets for people who are eligible for support from adult social care. This personalisation stream will significantly change both our workforce and our relationship with service users and providers. We need to manage demand and unit costs and we need to do this in partnership with service providers to ensure that personal budgets will be sufficient to enable people to purchase their care from a range of providers and still meet their needs.
- 4) To develop long term support options that increasingly reduce the number of people admitted to care homes and increase alternatives to care and support that continue to keep people safe in their own homes. This will provide better outcomes for people as well as

Page 3 of 28

### Annex 3b

achieving efficiencies for the council. We have to reduce the number of people going into residential care and we are generally low users of residential care except for older people. In the past, we have had very little Extra Care Housing. We have a major programme to significantly increase provision in Oxfordshire. We are also developing other models of care.

5) To promote services that can be used by everyone and that support the development of communities and opportunities for meaningful occupation

We will achieve this strategy through working together with people who use services, carers and the wider community alongside our partners in Health. There is scope for much closer working with Health and in genuinely pooling resources which could achieve more effective use of public resources.

### Adult Social Care Overview

### The Budget

Page

122

The table below represents the gross budget for adult social care in 2011/12 and the proposed net savings from 2011/12 to 2014/15. It also confirms the total number of adult social care employees in 2011/12 and the planned reductions in staff.

	Directorate	Adult Social Care
)	2011/12 Gross Budget	£229.940m (includes £16.197m of Support Charges and £158.685m contribution to Pooled Budgets with the
)		NHS)
	2011/12 FTE	<b>975.65 FTE</b> (as of the 30 <sup>th</sup> June 2011). This does not include those employed by externally purchased services but does include internally provided services. Nearly all of these are being transferred to other organisations or in the case of the Internal Home Support service being closed down

Year on Year changes as per 2011/12 – 2015/16 MTFP	2012/13	2013/14	2014/15	Total
	£m	£m	£m	£m
Previously Agreed Pressures and Funding	6.338	4.089	5.504	15.931

Includes the effect of National Insurance variations and savings relating to terms and conditions now allocated to Directorates

#### Variations to MTFP Savings

Year on Year         2012/13         2013/14         2014/15	Total
--	-------

### Annex 3b

	£m	£m		
Previously Agreed Savings	-10.346	-4.128	-6.667	-21.141
Variations to 2011/12 MTFP Savings	3.352	-0.244	-0.144	2.964
Revised Savings	-6.994	-4.372	-6.811	-18.177

### Adult social care comparative spending in 2011/12

Overall Oxfordshire is a low spending authority on adult social care. Final figures for 2009/10 show the county to be the 10<sup>th</sup> lowest spending authority out of the 150 authorities with adult social care responsibility, with provisional 2010/11 figures ranking Oxfordshire as the 9<sup>th</sup> lowest spending authority. Authorities are split into families of similar demographic characteristics. Oxfordshire was the 4<sup>th</sup> lowest spending authority in our family of 16 authorities in 2009/10 with a provisional ranking of 5<sup>th</sup> for 2010/11.

### **Annual Adult Social Care Performance**

Overall adult social care is a low spending, but high performing service. In February 2011 questionnaires were sent to over 2000 people who used services purchased by adult social care and 558 responses were received. 90% of people who responded were satisfied with the services they received, compared to only 3% of people who expressed dissatisfaction with services. In some client groups there are waiting lists for assessments, for new services and for reviews. Significant additional funding has been made available to ensure delays are reduced across the system combined with a renewed focus on assessment and reviews. There is also a question of whether there are emerging demands for health and social care which are greater than we had anticipated.

### Adult Social Care Statutory offer

The offer that we are obliged by statute to offer can be summarised as:

- Statutory requirement to assess and meet care needs providing people meet our eligibility criteria
- Individuals have to pay towards their care if they have the means to do so (this will continue if the Dilnot report commissioned by the government is implemented but there will be a cap on contributions)
- The council can arrange care directly if people do not wish to do so themselves
- Care plans cannot be changed by the Council without a reassessment of need
- Offering Direct Payments if individuals want one
- Keeping people safe but also supporting people to make their own decisions providing they are capable of doing so
- Support informal carers to care
- Advocacy and Involvement e.g. Local Involvement Network

### **Overview of Adult Social Care progress in 2011/12**

Oxfordshire County Council's overarching goal is to ensure 'a thriving Oxfordshire', by maximising growth, enhancing the environment and sharing the benefits of growth as widely as possible. Adult Social Care continues to support 'a thriving Oxfordshire' by promoting strong communities so that people live their lives as successfully, independently and safely as possible.

CA7

The key elements of the adult social care strategy remain the same. Adult social care continues to promote services that keep people safe, give people more choice and control and keep people well whilst preventing people from needing to access social care services and delaying the need for care for others.

- Overall, adult social care service will achieve its savings in 2011/12. Whilst people who receive services say they are satisfied, there have been significant pressures due to increasing demand. The development of new locality teams and the performance management arrangements that accompany them will improve the capacity of teams and enable to them to have a greater focus on assessments and reviews as well as bringing decision making closer to where people live.
- and reviews as well as bringing decision making closer to where people live.
   Working with the Oxfordshire Clinical Commissioning Group, work is being carried out to understand what is happening to demand across the health and social care system and to invest in the right new developments which will deliver the strategy. Progress has been supported by targeted extra money from the NHS which has contributed to a significant increase in the level of adult social care.
  - The budget for the internal home support service has been reduced and there are no unanticipated impacts or delays.
  - We are developing alternative long term support through extra care housing and other supported housing models to reduce the number of people admitted to care homes.
  - Partnerships with providers of services in Learning Disability and Mental Health have enabled a joint approach to delivering savings which are on target.
  - A joint commissioning strategy will be developed with Health to improve the commissioning arrangements for people with a physical disability and/or brain injury. However, there is an underlying pressure on this budget which needs to be resolved.
  - We have negotiated and agreed fees with individual service providers for 2011/12. Further assessment, negotiation and consultation with those providers about fees will be necessary for each forthcoming year of the Business Strategy.

### Service areas where proposals agreed in the 2011/12 Business Strategy need to be revised

The majority of the savings proposed in last year's detailed Business strategy are in the process of being delivered. The following are a few areas where savings need to be revised:

- We have delivered significant savings from reducing the number of employees directly employed by the Council as more people take up the option to arrange and purchase their own care through a personal budget. However, the potential savings from the reorganisation of the adult social care locality teams and the introduction of the brokerage service were overstated last year by mistake. This leaves a shortfall of £0.648m which needs to be funded.
- Transport we plan to provide transport for those who meet eligibility criteria and require it to access services. For those who are not eligible they will need to access services either through their own means or pay for transport provided by the council or other organisations. This approach which is a change to the proposals set out in the Business Strategy for 2011/12 2014/15 will deliver fewer savings than anticipated previously and will take longer to deliver the savings.
- The plan to reduce funding to the Learning Disability internal supported living and day services by £1m over 2 years has partly been achieved through a management restructure. The remaining savings will now be achieved over 3 years through purchasing the service from external providers to enable the service to be provided more efficiently.

### Potential financial pressures in 2012/13

age

125

There are challenges involved in delivering the existing proposed efficiency savings and some of the pressures have been reviewed as more information has become available.

- **Demography** Oxfordshire identified demographic pressures of £4.3m for 2011/12 in line with the national average of £4.1m. The current pressures for older people and people with a learning disability in the medium term financial plan appear to be robust. Although some authorities identify a demographic pressure for adults with mental health problems, Oxfordshire does not and can see no compelling case for doing this. The calculation for demographic pressures for adults with a physical disability is below those forecast elsewhere and is believed to be unrealistically low and needs to be brought in line with the national average. The calculation should be worked out based on the numbers of people receiving mobility allowance. This would increase the pressure by £0.204m and restore the link to the proper demographic level.
  - The low level of **demographic funding for adults with physical disability** has led to the current budget being out of line with spending despite the pursuit of potential savings. It will require an additional £0.596m extra in 2012/13 (on top of the £0.204m set out above) to bring the budget to a realistic level. In addition, it will be necessary to find resources to eliminate the overspending that is expected on this budget during the current year.
  - The number of people with an **acquired brain injury** has increased and the budget needs to be increased accordingly.
  - Autism The Autism Act 2009 and the subsequent statutory guidance requires local authorities and the NHS to seek to improve services for adults with autism, their families and carers. It is envisaged that further investment of £0.050m in 2012/13 rising to £0.150m in 2014/15 will be needed to meet the potential demands particularly of the needs of people at the higher end of the autistic

Annex 3b

spectrum and ensure a robust pathway exists, Work is underway to predict costs, which will include identifying areas where savings can be made through improving this pathway.

CA7

• We are working with the **Oxfordshire Care Partnership** to explore ways of meeting long term care needs in a way which reduces the cost of providing services and achieve savings. This proposal has been subject to an extensive review. Further work is still required. However, we expect to be able to deliver most of the £3.8m savings set out in the existing Service and Resource Plan. Any shortfall will have to be managed within the overall budget for older people.

### The Directorate is making the following contributions towards delivering the Council's business strategy

**1. Changing the way we work** - Adult Social care is contributing to new ways of working by re-structuring services, merging support functions with the Children, Education and Families directorate and implementing an upgraded information system which supports efficiency and improved data recording.

**2. Reshaping Management** - all of the teams within adult social care have been reorganised or are in the process of being reorganised and streamlined and some of the services provided by the Council will now be provided by organisations outside of the County Council. A new joint commissioning service that creates a more efficient service across adults and children's services is in the process of being established.

**3. Customer Services Centre** - the Social and Health care team has moved into the corporate customer services centre and is providing the first point of contact for people regarding social care and support.

**4.** The **Asset Management strategy** – the strategy for Adult Social care is focused on preventing the need for people to be admitted to care homes and the development of extra care housing which supports people to live in their own homes.

**5.** Customer Focus – Adult social care supports an annual event ("Hearsay") where service users and carers meet with senior managers to discuss the issues that are important to them. An action plan is then developed and monitored to ensure customers views are heard and enacted upon. The transformation of adult social care has resulted in service users having greater control over how their needs are met by directing their own support through a personal budget. The Director of Social & Community Services is working closely with health colleagues to develop future partnership approaches to support effective customer focused commissioning of services.

6. Streamlined Service and Resource Planning processes and delivery of efficiencies by Directorates – the Social & Community Services and Children, Education and Families directorates are streamlining the service and resource planning process through greater integration and working together.

Page 126

Page 8 of 28

**7. Big Society** – The move towards personalisation and personal budgets within adult social care is enabling a joint approach to supporting the development of communities. This builds on the longstanding use of volunteers such as in day services.

**8. ICT** – the Council has invested in an upgraded adult information system to significantly streamline the current processes and an information system that will support a central resource of information for service users that will provide a more efficient way of identifying the right service to meet needs.

### Detailed plans for 2013/14 and 2014/15

The total planned savings for adult social care for the four years of the current Business Strategy are £38m. Of this £28m is planned for 2011/12 and 2012/13. This leaves £10m to be delivered in 2013/14 and 2014/15. Proposals to achieve these savings have been identified.

The broad and high level proposals put forward in the Business Strategy are set out to assist members in giving consideration to the likely budgetary provision that will be necessary for the Directorate. Many of the proposals have or will required detailed work. They will be subject wherever appropriate to formal consultation with the public/stakeholders and an equality impact assessment culminating in a formal report to Cabinet for a final decision. A determination of the likely demand on the Council's budget for the Directorate should not be taken as any form of final decision on any operational policy changes.

### General risks and opportunities

- The strategy assumes a reliance on informal carers to continue caring. The value of the contribution from carers is several times greater than the resources spent by the local authority. Spending on carers has been protected in recognition of their contribution.
- The Government's proposals on the future funding of adult social care are expected in April 2012. The proposals of the Dilnot Commission have been widely welcomed. However, if they are implemented they will need to be properly funded at a national level and implemented effectively. Dilnot will not address the demographic pressures that we face.
- The implications of the NHS White Paper. This is a major opportunity which encourages joint working across health and social care that focuses on the best outcomes for individuals and ensures the best use of limited public resources. Extra health funding available in 2011/12 and in the medium term represents a real opportunity for assisting closer working with Health.
- Impact of changes in partner organisations such as the restructuring of the PCT, eligibility for continuing health care and the reduction in partners' budgets will have implications for adult social care and may distort the council's spending priorities.

CA7

Annex 3b

### Annex 3b

• The health and social care system is under considerable pressure. Demand for services for older people this year is greater than demographic growth. In some budget areas one client with high needs and therefore high costs can have a significant impact on budgets and this cannot easily be predicted or mitigated against in that service area. Greater demand can lead to delays.

CA7

- The market may not deliver the capacity and quality of care at the price available to service users through the personal budget allocation. This will become clearer over time as new providers become established and service users more familiar with the new arrangements.
- We want to encourage more people who fund their own care to explore alternative options to care homes.
- Management capacity to cope with the scale of change that we are managing will continue to be a challenge.
- Current information systems need reviewing and updating.

### Activity Area - Older People

Service Area	Older People
2011/12 Gross Budget	£100.138m (including £80.288m contribution to Older People, Physical Disabilities and
	Equipment Pooled Budget)

Year on Year changes as per 2011/12 – 2015/16 MTFP	2012/13	2013/14	2014/15	Total
	£m	£m	£m	£m
Previously Agreed Pressures and Funding	2.007	1.646	2.247	5.900

#### Variations to MTFP Savings

	Year on Year	2012/13	2013/14	2014/15	Total
		£m	£m		
F	Previously Agreed Savings	-5.470	-2.931	-3.704	-12.105
	Variations to 2011/12 MTFP Savings	1.748	-0.300	-0.100	1.348
	Revised Savings	-3.722	-3.231	-3.804	-10.757

### <u>Current service activity</u>

The service supports older people (people aged over 65 years) and their carers to live healthy, safe and valued lives through the provision of information, professional assessment and support, rehabilitation, reablement, brokerage and the implementation of support plans that promote independence and keeping well.

The service also ensures there is an adequate supply of good quality, cost-effective services that people want to purchase and that meet the needs of older people and their carers. There is a focus on developing a range of preventative approaches aimed at keeping people well. The budgets for residential and nursing home placements, home support, initial assessment and enablement, day services and equipment are within a pooled budget with Oxfordshire Primary Care Trust. Specialist care management activity is funded from budgets outside of the pooled budget. This pooled budget is a budget that includes services for older people and people with a physical and sensory impairment.

#### Proposals to deliver efficiencies

To be able to deliver cost effective services and deliver efficiencies we need to work jointly with the NHS to support strong and safe communities, develop services that everyone can access, reduce demand and provide more for less. The strategy has therefore focused

Page 12

Page 11 of 28

on reducing demand and reducing costs of services. A significant opportunity exists to make large scale savings whilst continuing to meet people's needs with good individual outcomes. This is to stop people needing and choosing a care home to meet their needs.

### **Plans for Efficiencies**

1) Deliver a change of policy for long term support in line with the 'Ageing Successfully' framework that potentially reduces the number of older people admitted to care homes and increases alternatives to care and support that keep people safe and well in their own homes. This will provide better outcomes for people as well as achieving efficiencies for the council. The plan is to provide alternative services that will allow people to live in their own home rather than a care home e.g. extra care housing, more equipment and assistive technology.

The net cost to the council of placing a person in a care home is currently £338 per week compared with £216 in extra care housing and a potential £197 per week through 2 hours per day of traditional home support. Diverting one person per week from a care home placement to extra care housing at the current costs would save in the region of £0.165m per year.

The work being done to achieve savings:

- Review of the Oxfordshire Care Partnership care home and extra care housing contract. We are working with the Oxfordshire Care Partnership to explore ways of meeting care needs in a way which reduces the cost of providing services and leads to developments to achieve efficiencies.
- Continue with our major programme of extra care housing as an alternative to care homes
- Continue to develop assistive technology (telecare and telehealth) to keep people at home safely
- Continue to improve availability of equipment and practical support at home
- Develop adult family placement services (Shared Lives) as an alternative to care homes
- A significant proportion of care home placements funded by adult social care each month are people who have chosen to purchase a place with their own funding often before they really needed it and then their funding has run out. We need to provide information before self funders make this choice and encourage them to choose options in the community.

We will focus resources on prevention and early intervention so we can limit unnecessary need for adult social care whilst continuing to keep people safe. Improving information so that individuals and their families can plan better is crucial.

2) The Resource Allocation System uses a formula to allocate personal budgets to people who are eligible for support for adult social care. Efficiencies from the move to self directed support and personal budgets will result in more efficient delivery of care. Costs included in the Resource Allocation System reflect best practice nationally.

The medium term target is to reduce the unit cost of an hour of home support to £15 per hour in line with other Local

Page 12 of 28

Authorities. A survey conducted by the Association of Directors of Adult Social Services (ADASS) identified that the average cost of home support was approximately £15 per hour. In 2010/11 the average cost in Oxfordshire was £23 per hour. The budget for 2011/12 was built on an assumption of £18 per hour. In August the unit cost of an hour of home support was £19.57. This has reduced from £21 per hour the month before and is reducing month by month as individuals transfer across to the new providers.

As a consequence of the introduction of self directed support and the high unit costs of internal home support combined with pressure for efficiencies it has been agreed that the Council will cease to fund the internal home support service by April 2012. Most of the funding would be transferred to personal budgets. Services currently provided by the council could be purchased directly by service users or re-commissioned through external contracts at a reduced cost. The council is facilitating the availability of personal assistants directly employed by service users.

**3)** Reduce the number of care packages through continuing to deliver the prevention strategy – Preventive services are those that prevent ill health across the whole population so that people are healthier for longer, and services that prevent or delay the need for more costly and intensive health and social care services. The reablement strategy is about ensuring that there are effective and efficient services in place in Oxfordshire so that most older people do not need care packages after their stay in hospital or accident or illness and sufficient support to learn or relearn the skills necessary for daily living. Regular reviews of support that focus on enabling people to be independent will also reduce the need for care. Another goal is to improve the stroke, dementia and continence pathways and enable more people to be independent.

We will also continue to develop the 'Whole System' approach to test a new health and social care model of care that aims to prevent hospital admission, provide care closer to home and facilitate quicker discharge from hospital. This whole systems approach is now known as the Appropriate Care for Everyone (ACE) programme. It aims to reduce demand and therefore costs to adult social care. It is led by Dr Stephen Richards, the Chief Executive of the Oxfordshire Clinical Commissioning Consortium and is supported by the Oxford University Hospitals Trust, the Primary Care Trust, Oxford Health and the County Council. It was initially piloted in Abingdon and will be repeated across the rest of the county in 2012/13.

4) Work to keep costs of contracted services down by working with providers to make efficiency savings in the way they provide services and manage inflation.

**5)** Support carers to continue caring – the value of the contribution from carers is several times greater than the resources spent by the local authority.

6) Maintain spending on day opportunities for older people and ensure that they are more effective and efficient and meet the needs of local people and communities – We believe there is room to increase the proportion of service users who use their

personal budgets for day opportunities providing that the services provide good outcomes and are well marketed.

7) Transport for day services – we plan to provide transport for those who meet eligibility criteria and require it to access services. For those who are not eligible they will need to access services either through their own means or pay for transport provided by the council or other organisations. We will work with providers to support their transport offer to their services.

### Additional resources available to help us deliver this agenda

In 2011/12, £6.1 million of additional funds from the Department of Health (DH) was made available for social care, via the Primary Care Trust. These funds were used to relieve immediate pressures on hospitals through funding additional home support hours to enable people to go home more guickly and in the short term additional care home placements, than were originally planned. The rate of additional funding for 2012/13 is £5.9 million. The NHS Operating Framework published in November 2011 has confirmed that this additional funding is available until 2014/15 (the end of the Spending Review period).

Page The additional funding has also funded the following services which will have on-going commitments in future years

- £0.300m for the Alert Service (personal alarms and other forms of technology to allow people to remain safely at home) which is supporting 20% more older people as a result.
- £0.500m to set up and maintain a new emergency home support service
   £0.750m for additional community equipment to support people in their own home and reduce demand for care packages

The table below summarises the commitments that have been made this year together with the expected resources available from the NHS for adult social care and the additional resources provided by the County Council for demography. This table shows that there are resources in hand within the older people budget in each of the first three years (although the amounts involved are relatively small in the context of the budget of approximately £100m). There will inevitably be pressures on this budget over the next three years if demand increases in a similar way to that experienced this year, if costs should increase more than expected or if savings are not realised in full. On the other hand, if the whole systems work described above starts to reduce demand especially for more expensive bed based care then this will increase the resources available. The table assumes that the additional money from the NHS comes to an end at the current spending review period. Whether this happens or not will depend on the outcome of the Government's next Spending Review scheduled for the summer of 2014. If the additional resources do not continue then this will increase the pressures on the older people budget.

	2012/13	2013/14	2014/15	2015/16
Costs of additional activity (£m)				
Alert Service	0.300	0.300	0.300	0.300
Emergency Home Support Service	0.500	0.500	0.500	0.500

Page 14 of 28

Α	١	۱r	lex	3	b
				· · ·	

Additional community equipment	0.750	0.750	0.750	0.750
Cost in future years of additional care home placements agreed in 2011/12. (The costs	2.063	1.135	0.624	0.343
fall as people die)				
Additional home care capacity (11/12) clearing current waiting list and supporting people	2.430	1.458	0.875	0.525
at home in line with the strategy				
Additional home care capacity - maintaining current injection of activity over future years.	1.596	5.427	7.726	9.105
This will help increase the number of home care hours available each week.				
Total	7.639	9.570	10.775	11.523
Additional Funding (£m)				
DH additional funding for adult social care from the NHS	5.900	5.900	5.900	
Demography	2.154	4.050	6.497	9.289
Total	8.054	9.950	12.397	9.289
Shortfall (+) / Resource in hand (-)	-0.415	-0.380	- 1.622	2.234

## People will be encouraged to choose options in the community

People will be encouraged to choose options in the community to meet their long term needs as opposed to a care home. The strategy is

intended over time to encourage people to be more independent and more able to direct their own support. Although service users will

have sufficient budget to meet their eligible care needs this will involve them working with the brokerage service or their social worker or

independent adviser to design support in a more efficient and effective way. Any delays could increase the need to protect people but we have good safeguarding processes and we have enhanced our risk management arrangements.

#### Impact on providers

Ð

Self-directed support and the changes in the way services are commissioned means that there will be few if any guaranteed block contracts. We are working with providers to ensure there is sufficient quantity and quality services available at an affordable price for people with a personal budget. Care home providers could be impacted upon by Social & Community services purchasing less care home placements.

### Impact of the proposal on other council services

We will need to work in partnership with Environment and Economy to deliver transport savings not only in terms of the impact on the Integrated Transport Unit but also in the way that voluntary transport is supported. To deliver Extra Care Housing we will need to work jointly and creatively with Property and Facilities, especially in terms of the way that we use land owned by the County Council.

### **Capital implications of proposed changes**

### 1) Review of the Oxfordshire Care Partnership (OCP)

Since the commencement of the Oxfordshire Care Partnership contract the commissioning strategy for Older Persons residential care has changed. This has given rise to a review of what should be delivered under the next phase of the 'Homes for Older People' programme. The main aim of the new strategy is to stop people needing and choosing residential care and encourage the use of Extra Care Housing (ECH). However, it is recognised that there is a need for some specialist care homes and some preventative bed-based services. As a consequence it is proposed to replace 8 residential care homes, that have not already been refurbished, with 4 new Extra Care Housing developments and 1 new care home delivering specialist and preventative nursing care in an area of the county that currently has low capacity and I refurbished home delivering residential dementia care.

### 2) Development of Extra Care Housing (ECH)

There are 1,400 Extra Care Housing units planned by 2015. This is crucial to our strategy to make revenue savings from the older person's budget from avoiding the use of care homes if at all possible.

### 3) Day Opportunities Strategy and Transport Strategy

Social & Community Services currently funds a range of day services for older people that are building based and rely on an integrated transport service. The planned model assumes three tiers and will include a review of the way transport is provided. The capital implications of this strategy are additional capital resources may be required to develop Resource and Well Being Centres in Didcot and Wantage. We are working with the PCT on potentially combining the day hospitals in those towns with the existing County

### 4) Supported Housing

Council owned Day Centres.

Adult social care is currently preparing a supported housing strategy that will identify the housing needs of people known to adult social care and the types of housing with support that people need to enable people to remain living in the community.

### 5) Adult Social Care Systems Capital Investment

The Adult Social Care Systems review confirmed that the system is dated and has suffered from a lack of development. Our current system will not adequately sustain the changes required by the service or the efficiencies and savings being demanded from the service generally. It was agreed to purchase an upgraded Adult Information System which is in the process of being implemented.

Page 13

### **Activity Area - Learning Disability**

Service Area	Learning Disabilities
2011/12 Gross Budget	
	(including £64.613m contribution to Pooled Budget)

Year on Year changes as per 2011/12 – 2015/16 MTFP	2012/13	2013/14	2014/15	Total
	£m	£m	£m	£m
Previously Agreed Pressures and Funding	4.206	2.389	3.239	9.834

#### Variations to MTFP Savings

	Year on Year	2012/13	2013/14	2014/15	Total
		£m	£m		
J	Previously Agreed Savings	-2.973	-0.023	-2.410	-5.406
2	Variations to 2011/12 MTFP Savings	0.550	-0.150	-0.250	0.150
)	Revised Savings	-2.423	-0.173	-2.660	-5.256

# Page 13

### **Current service activity**

The Learning Disability Service supports people with learning disabilities aged 18 and over and their carers to live healthy, safe and valued lives. There are approximately 2,000 people over age 18 with severe to moderate learning disabilities known to services in Oxfordshire. Learning Disability is defined as a significantly reduced ability to understand new or complex information, combined with a reduced ability to cope independently which started before adulthood having a lasting effect on development (Valuing People 2001). Learning disabled people with additional physical or mental health needs come under the remit of the Learning Disability service, as do older people with Learning Disabilities. The team provides professional assessments, care planning, social work support and information and ensures there is an adequate supply of good quality, cost effective services. The team supports 1,185 people to live in the community and 265 people are supported in a permanent residential placement.

### Proposals to deliver efficiencies

#### **Plans for Efficiencies**

Page 17 of 28

CA7

The Resource Allocation System allocates personal budgets to people who are eligible for support from adult social care. Efficiencies from the move to self directed support and personal budgets has resulted in more efficient delivery of care. As more cost-effective services and supports are developed, we aim to reduce people's personal budgets to reflect this. People will still receive enough funding to purchase support to meet their eligible needs. Plans are aimed at reducing reliance on paid services and reducing unit costs of services through a wide range of activities so that people continue to be able to meet their eligible needs within the reducing budget through for example -

- employing personal assistants
- focusing on support that enables people to be independent through regular reviews
- a review of transport
- investing in developing independence skills and confidence, including work with teenagers

Contracts are being retendered to providers who hold framework contracts. These contracts are based on a zero number of hours but establish an agreement with providers of lower costs for people to spend their personal budgets to be able to manage unit costs.

Limit contract inflation - work to keep costs of contracted services down by expecting providers to make efficiency savings.

Externalisation of internal independent living services

Increase the availability of assistive technology and equipment options that enable people to stay in their own homes and reduce the need for paid staff

Delay admissions to more costly supported living through improved respite and shared care services

Reduce the cost of supported living through the supported accommodation review

### Impact of the proposal on service users and communities

The strategy is intended over time to encourage people to be more independent and better supported to direct their own support. Although service users will have sufficient budget to meet their eligible care needs, this will involve service users working with the brokerage service or their social worker to design support in a more efficient and effective way that meets their needs. The Council is working closely with providers to identify ways of reducing costs whilst retaining good quality services. Any delays could increase the need to protect people but we have good safeguarding processes and we have enhanced our risk management arrangements. Pressures may result in a need to return to providing support in larger groups or larger properties or clusters of smaller properties. There is a chance that informal carers may need to provide more support to meet need so carers' assessments will continue to be a priority and we would seek to involve carers in circles of support and explore the use of volunteers and wider family members.

### Impact on providers

Page 136

# Annex 3b

Self directed support and the changes in the way services are commissioned means that there will be few if any guaranteed block contracts. We are working with providers to ensure there is sufficient quantity and quality services available at an affordable price for people with a personal budget. Providers have been involved in discussions with commissioners around developing more cost effective approaches of support and some innovative approaches are being pursued.

CA7

## Impact of the proposal on other council services

Any increased need to protect people will increase demands upon the Learning Disability teams and the safeguarding team.

## Capital implications of proposed change

Delivery of the savings through the Supported Accommodation Review is dependent on the availability of previously agreed prudential borrowing. It will also be dependent on successfully re-negotiating the legal charge on properties previously owned by the health service so that they can be reconfigured.

# Activity Area - Physical Disability and Sensory Impairment

Service Area	Physical Disabilities and Sensory Impairment						
2011/12 Gross Budget	£7.490m						
	(includes £6.880m contribution to Older People, Physical Disabilities and Equipment Pooled Budget)						
Year on Year changes as	per 2011/12 – 2015/16 MTFP	2012/13	2013/14	2014/15	Total		
£m £m £m £m							
Previously Agreed Pressu	res and Funding	0.060			0.060		

## Variations to MTFP Savings

	Year on Year	2012/13	2013/14	2014/15	Total
)		£m	£m		
	Previously Agreed Savings	-0.276	-0.119	-0.098	-0.493
	Variations to 2011/12 MTFP Savings	1.054	0.206	0.206	1.466
)	Revised Savings	0.778	0.087	0.108	0.973

Page

## **Current service activity**

The Physical Disability Service supports disabled people and their carers to live healthy, safe and valued lives by enabling people to make choices while maintaining dignity and respect. The team provides professional assessments, rehabilitation, care planning, social work support, brokerage and information services to people aged over 18 years (primarily aged 18-64 years) with a permanent physical impairment and/ or sensory impairment and/or brain injury and their family/ carers. The team also provides services to children aged 0 – 18 years with visual, hearing or dual sensory loss and their families. The budgets for residential and nursing home placements, home support, initial assessment and enablement, day services and equipment are within a pooled budget with Oxfordshire Primary Care Trust. Specialist social work activity is funded from outside the pooled budget. This pooled budget is a budget that includes services for older people and people with a physical and sensory impairment.

## Proposals to deliver efficiencies

## **Plans for Efficiencies**

Oxfordshire spends less than the national average on services for people with a physical disability and/or brain injury. The current

key issue is that the current budget does not support the number of adults with a physical disability and/or brain injury with eligible needs and people who use the service are reporting lower levels of satisfaction compared to other groups in Oxfordshire (User Survey 2011).

There is no nationally agreed method for identifying demographic pressure for adults with a physical disability/ brain injury and it is clear that the way that demography has been calculated in previous years has understated the increasing demand for services. The low level of demographic funding has led to the current budget being out of line with spending despite the pursuit of potential savings. It will require an additional £0.596m extra in 2012/13 (on top of the £0.204m outlined on page 7) to bring the budget to a realistic level. In addition, it will be necessary to find resources to eliminate the overspending that is expected on this budget during the current year.

## The proposals are to

- 1) Develop a joint commissioning strategy with Health to ensure more effective and efficient commissioning arrangements for people with a physical disability and/or brain injury.
- 2) Continue to promote self directed support and personal budgets

## Pag Impact of the proposal on service users and communities

The strategy is intended over time to encourage people to be less dependent and more physically and psychologically able to direct their own support. Although service users will have sufficient budget to meet their eligible care needs, this will involve service users working <del>Δ</del> with the brokerage service or their social worker or independent adviser to design support in a more efficient and effective way. Any delays could increase the need to protect people but we have good safeguarding processes and we have enhanced our risk management arrangements.

## Impact on providers

Ð

ശ

Self-directed support and the changes in the way services are commissioned means that there will be few if any guaranteed block contracts. We are working with providers to ensure there is sufficient quantity and quality services available at an affordable price for people with a personal budget.

## Impact of the proposal on other council services

To deliver supported housing we will need to work jointly and creatively with Property and Facilities especially in terms of the way that we use land owned by the County Council.

## Capital implications of proposed change

# Annex 3b

To achieve greater efficiencies there is a need to develop a range of supported housing options that will enable people to live in their own homes in the community.

CA7

Page 22 of 28

## Activity Area - Mental Health

Service Area	lental Health					
2011/12 Gross Budget	27.682m					
	(including £6.903m contribution to Pooled Budget)					
Year on Year changes as	per 2011/12 – 2015/16 MTFP	2012/13	2013/14	2014/15	Total	
		£m	£m	£m	£m	
Previously Agreed Pressu	res and Funding	0.001			0.001	

#### Variations to MTFP Savings

Year on Year	2012/13	2013/14	2014/15	Total
	£m	£m	£m	
Previously Agreed Savings	-0.255	-0.216	-0.334	-0.805
Variations to 2011/12 MTFP Savings				
Revised Savings	-0.255	-0.216	-0.334	-0.805

## Current service activity

Almost all of Social & Community Services investment in mental health is managed within a joint commissioning pooled budget by Oxfordshire PCT. The County Council contribution purchases professional assessment (including mental health act assessments), support, and care planning, that promote recovery and keeping well within integrated teams within Oxford Health NHS Foundation Trust. It funds residential placements, direct payments to support independence and support for carers managed by the Trust. It also contributes to day and housing support services that provide universal information, preventative and recovery services that are largely delivered by the voluntary and community sector. The Better Mental Health in Oxfordshire Strategy 2009-12 is reviewing this provision in line with Creating a Healthy Oxfordshire and Transforming Adult Social Care. We are redesigning services along a pathway that helps people take control, stay well, maximise the use of mainstream activity to support well-being and provide more intensive support to enable people to self-manage long term conditions.

## Proposals to deliver efficiencies

**Plans for Efficiencies** 

Page 14

## 1) Supported into Independent Living

This will be managed by the creation of a housing pathway that supports people to move through from hospital to supported living to independent accommodation and makes the most efficient use of resources. The pathway pools adult social care, health and Supporting People investment in housing for people with mental health problems. The new services were introduced in March 2011. It will deliver efficiencies over time by reducing the number of small contracts and by moving people who are receiving support towards self-management of their care with the support of Keeping People Well

#### 2) Workforce restructure

A review of the structure of the community mental health and specialist teams. It is currently subject to consultation. Detailed plans to support these efficiencies have not yet been agreed.

### 3) Personalisation

As part of the mental health strategy we will offer self directed support to eligible people that supports greater independence and self-management of care within a recovery pathway. We plan to achieve sayings through the move to self-directed support and the use of brokerage

# Page 4) Keeping People Well

The creation of a pathway in day services that both prevents people becoming so unwell that they need to use adult social care services and promotes recovery so that people can self-manage their own care in the wider community. New services were introduced in March 2011.

# 142

#### Impact of the proposal on service users and communities

The strategy is intended over time to encourage people to be more independent and more able to direct their own support. It is intended to facilitate an environment where communities can grow. The focus on prevention and recovery will mean that fewer people need to use adult social care, and those that are will be able to move on to self-management of their care. Services will work to help people remain in or move towards mainstream lifestyles and activity both by helping people plan to meet their needs and by helping develop more inclusive communities where it is easier for people living with mental health problems to participate fully.

#### Impact of the proposal on other council services/ providers

All services are currently being re-commissioned. The potential impacts of this are being mitigated through co-ordinated transition plans. The current procurement activity under Supported to Independent Living and Keeping People Well will have a significant impact on the provider market place. There may be an impact on carers services and on brokerage contracts to support self directed support. The pathway developments in Supported to Independent Living and Keeping People Well will support the development of the clinical pathway within mental health.

# Annex 3b

# Service Area – Services that support all client groups

Service Area	All Client Groups							
2011/12 Gross Budget	£4.751m							
Year on Year changes as	per 2011/12 – 2015/16 MTFP	2012/13	2013/14	2014/15	Total			
_	-	£m	£m	£m	£m	l		
Previously Agreed Pressu	res and Funding	0.064	0.054	0.018	0.136	i		

#### Variations to MTFP Savings

Year on Year		2013/14	2014/15	Total
	£m	£m		
Previously Agreed Savings	-0.174	-0.129	-0.121	-0.424
Variations to 2011/12 MTFP Savings				
Revised Savings	-0.174	-0.129	-0.121	-0.424

## **Current service activity**

The service supports all client groups and their carers to live healthy, safe and valued lives through the provision of information,

professional assessment and support, rehabilitation, reablement, brokerage and the implementation of support plans that promote independence and keeping well. This budget now includes all social work staff apart from those working with adults with learning disabilities. This reflects the reorganisation of Adult Social Care which has taken place during the course of this year. There is a focus on developing a range of preventative approaches aimed at keeping people well.

## Proposals to deliver efficiencies

## **Plans for Efficiencies**

**Occupational Therapy Services** 

A range of initiatives to allow people to be more independent, be in control and make decisions about how they meet their own needs, such as the selection and purchase of small items of equipment and prescriptions for equipment now needs to be reviewed as there has been an increase in demand for equipment to enable people to stay living in their own home. Restructure of the adult social care locality teams – the need for staff directly employed by the council is reduced as more

Page 25 of 28

people take up the option to arrange and purchase their own care through a personal budget.

Impact of the proposal on service users and communities The adult social care restructure introduces a locality approach to service delivery.

### Impact on providers

Greater access to equipment and technology.

## Impact of the proposal on other council services

Social & Community Services will no longer be a provider of services which will change the market in Oxfordshire.

Page 26 of 28

Annex 3b

## Service Area - Strategy & Transformation

(To be redeveloped as part of the new Joint Commissioning service and the revised Business Systems and Change Management Services)

Service Area	Strategy & Transformation
2011/12 Gross Budget	£34.511m
	(including £16.197m Support Charges)

Year on Year changes as per 2011/12 – 2015/16 MTFP	2012/13	2013/14	2014/15	Total
	£m	£m	£m	£m
Previously Agreed Pressures and Funding				

#### Variations to MTFP Savings

	Year on Year	2012/13	2013/14	2014/15	Total
σ		£m	£m		
ag	Previously Agreed Savings	-1.198	-0.710		-1.908
Je	Variations to 2011/12 MTFP Savings				
<u>~</u>	Revised Savings	-1.198	-0.710		-1.908

# 145

## **Current service activity**

The key elements of this work are: facilitating the development and delivery of the directorate strategy and key partnerships; analysis of the population of Oxfordshire and performance management; facilitating 'involvement' in service development and monitoring; supporting delivery of future systems and technology to deliver the long term service strategy; managing comments, complaints & compliments; facilitating change management; maintaining supply of services through contract management and market development; developing and monitoring housing related support for vulnerable people; supporting the directorate in its relationship with internal service providers e.g. shared services, customer service centre, property and facilities and asset management ensuring that needs are met, changes are facilitated and standards are upheld.

## **Proposals to deliver efficiencies**

The County Council is moving towards being a predominantly commissioning organisation rather than one directly providing services. Adult social care has been developing its approach to commissioning since the early 1990s; commissioning of children's services, within children's social care and schools, is a more recent development. Consequently it has been decided for the commissioning of adults and

CA7

# Annex 3b

children's services to be carried out in one place so that experiences and knowledge can be shared to improve the outcomes for people who receive services.

CA7

The restructure of Strategy & Transformation has developed into a wider reorganisation which establish a joint commissioning team (with children services) to improve our commissioning and contracting arrangements and strengthen our capacity to work with NHS partners. This will mean that commissioning functions from older people and learning disabilities will transfer into this area and the whole section will be renamed 'Joint Commissioning'. The business systems team and the change management teams will also be reviewed.

#### Impact of the proposal on service users and communities

The development of the joint commissioning team will improve the focus on outcomes for people who receive services and enable greater involvement in commissioning decisions. It will deliver an improved and more joined up approach to information and performance management and quality assurance.





# **Business Strategy**

# 2012/13 - 2014/15

# Social and Community Services -Community Services

Page 1 of 22

Annex 3c

# **Directorate Statement: Service Area Community Services**

Directorate	Community Services
2011/12 Gross Budget	£11.797m
2011/12 FTE	288.08 FTE

Year on Year changes as per 2011/12 – 2015/16 MTFP	2012/13	2013/14	2014/15	Total
	£m	£m	£m	£m
Previously Agreed Pressures and Funding	-0.162	-0.002	-0.001	-0.165

## Variations to MTFP Savings

Year on Year	2012/13	2013/14	2014/15	Total
	£m	£m		
Previously Agreed Savings	-1.817	-0.412	-0.032	-2.261
Variations to 2011/12 MTFP	0.859	-0.035	-0.110	0.714
Savings				
Revised Savings	-0.958	-0.447	-0.142	-1.547

NB: the budget and savings are for the whole of Community Services including Heritage, Victoria County History and Arts funding. Savings in these areas have been delivered or are on track to be delivered. This document concentrates on the delivery of the strategy in the Libraries, Museums and History services together with the Mill Arts Centre.

The Social & Community Services vision is:

"To support and promote strong communities so that people live their lives as successfully, independently and safely as possible."

## The directorate therefore has two primary functions:

- the delivery of targeted services to the most vulnerable members of the community of Oxfordshire to keep them safe and well
- the delivery of universal community services to the whole population in Oxfordshire.

# There are four key elements of our overall Social & Community Services strategy which Community Services work towards:

## • Prevention "keeping people well"

Through targeted investment in support for example reading for health schemes and heritage reminiscence work we will reduce the need for more intensive and expensive services later on. Creativity and cultural opportunities for engagement and participation: demand currently outstrips our ability to respond.

## • Personalisation "promote choice and control"

Through Self Directed Support we will allocate people – a personal budget – to exercise choice and control, and to arrange and purchase their own care and support to meet their assessed eligible needs.

Personalisation is also about developing universal community services that are available to the whole population and support the development of communities and ensure opportunities for participation and involvement e.g. library services providing reading and information services; day opportunities; support to carers; volunteering and opportunities that can improve quality of life through cultural and community activity. Older people are choosing to access cultural services rather than traditional day care services and recognise the value and benefits of creative activity.

## • <u>Protection</u> "keeping people safe"

We have to ensure that people do not have to worry about becoming vulnerable and that they can live a life free from both abuse and the fear of abuse and can have care and support in accordance with their needs. We will treat people as individuals with dignity and respect and take action to protect people where appropriate. Cultural and creative projects and services provide positive activities for young people – diverting from otherwise possible negative behaviour. Intergenerational work breaks down barriers that exist between younger and older people and promotes greater understanding, respect and builds cohesive communities.

## • Partnerships "working together"

We will achieve our overall strategy through working in partnership with service users and the wider community alongside our key partners e.g. in health with the book gifting scheme, Bookstart; parish, town, city and district councils e.g. in providing museum services, the voluntary sector e.g. in delivering home library services; and the independent sector . Many of the heritage and arts partnerships are longstanding and have been built up through mutual trust, hard work and commitment – and in many cases they are examples of the 'Big Society' already in action.

## Overview of progress 2011/12

The original business strategy included the Music Service which has since transferred to the CEF directorate. There is some limited grant funding for arts organisations which in future will be focused on only three countywide arts and cultural organisations (Oxfordshire Theatre Company, Oxfordshire Youth Arts Partnership, and Oxfordshire Visual Arts Development Agency) and Pegasus Theatre

## Service areas where proposals need to be revised

In general many of the savings proposed and accepted in last year's detailed Business strategy are in the process of being delivered. These include those for the History Service which brought together the services of The Oxfordshire Record Office and Oxfordshire Studies on one site at St Luke's, Cowley; the restructure of the Museums Service and the reduction in arts grant

Page 4 of 22

funding. Cogges Manor Farm Museum has now transferred to an external trust and the Victoria County History reduction in staffing and funding has been achieved.

CA7

The two areas which deserve most attention are Libraries (with proposals to be considered by Cabinet (Item CA6) on 12 December 2011 following completion of the consultation process and therefore detailed plans have yet to be approved) and The Mill Arts Centre where there is still doubt about the future redevelopment of the site.

#### Detailed plans for 2013/14 & 2014/15

Within the Museum Service, although the proposed efficiency savings will impact on the type of service being offered they are on track to be delivered. Staff consultation on the proposed new structure has taken place and the final structure has been costed to ensure it delivers the savings for 2012/12 and 2013/14 whilst continuing to deliver the core service albeit reduced in depth and extent and reliant on the successful recruitment of volunteers.

The potential to further develop partnership working with the University Museums and other local authority providers through the Oxfordshire Heritage Partnership has been strengthened by the development of the Accessories Project (completes March 2012) funded by Renaissance via the University Museums and managed and delivered by the County's Museums Service.

Demolition work has started at The Oxfordshire Museum to prepare the site in advance of a start on site for the construction of the new Soldiers of Oxfordshire Museum in the spring of 2012 which will work alongside The Oxfordshire Museum.

#### Pressures

The proposals in respect of the library services will require additional funding in excess of that included within the current Medium Term Financial Plan. That additional funding amounts to £0.859m in 2012/13 reducing to £0.714m by 2014/15.

## The Council's Strategic Objectives

Our overarching goal as a council is to ensure 'A thriving Oxfordshire', by maximising growth, enhancing the environment and sharing the benefits of growth as widely as possible.

#### World Class Economy

Oxfordshire Library Service provides free access to books, information and knowledge, to support the recreational, cultural and educational needs of those who live, work, visit or study in Oxfordshire.

Oxfordshire Libraries deliver services and activities, often in collaboration with partners, to encourage adults and families to use libraries for learning and to promote libraries as places where people can improve their educational attainment, skills and economic prospects and so contribute to their local economy.

Oxfordshire Library Service provides:

- A comprehensive countywide collection of books and online resources, accessible to all, that support reading and literacy; learning; economic wellbeing and healthy living.
- Public access computers, deployed across the building network, that provide access to online information, encourage and support digital citizenship and combat digital exclusion.
- Online and telephone based remote services that provide access to library services across the county.

## Healthy and Thriving Communities

Library services support the corporate vision to promote and sustain strong and thriving communities, enabling people to live independent, successful lives. Library services support children's, young people's and family's literacy and learning, support older people's independence, provide a focus for community life and promote activities to reduce inequality.

The Library Service works with local partners and other service providers on local initiatives, such as 'Brighter Futures for Banbury'. Service delivery is informed by demographic change and population shift.

Oxfordshire Library Service:

- Has a commitment to involve local people in shaping and delivering services at a local level. The County Council is currently seeking to work more closely with communities and Friends Groups to engage wider community participation.
- Engenders community cohesion by offering and exploiting library services that are accessible to everyone and that add
  value to community life family learning and literacy activities; job search and computing sessions; home library services for
  those unable to leave their homes; services for carers and library services for people at risk of exclusion and by developing
  strong links with community groups and other service providers to deliver their services in the library building.
- Targets work to support and increase the literacy of children and adults, digital inclusion and employability.
- Works with community groups and other service providers to widen the participation in library services Children's Centres, Adult Learning Centres, Early Intervention Hubs.
- Increase the confidence and enjoyment of reading for everyone and can be tailored to meet specific need (Rhymetimes; Summer Reading Challenges; Six Book Challenges; Pictures to Share to encourage people with dementia to enjoy books and engage in conversation; Reading Groups; Bookfeast TeaBook Groups for older people and those for whom travelling is difficult). Library services and activities that provide access to books and information to support mental health and general wellbeing (Unwind your Mind; Get into Reading).

CA7

- Supports learning, attainment, aspiration and achievement (family learning; activities for children, young people and families, partnerships with children's centres, schools, colleges, universities and wider initiatives such as World Book Capital).
- Offer choice of access appropriate to need and available to all self service; staff assistance; building based; online access; home services.
- Involve local people in service delivery so offering opportunities for people to contribute to their community and benefit from volunteering. Volunteers traditionally have supported the work of the Library Service by helping in their local communities and adding value to existing library services.

#### **Efficient Public Services**

The 2011/12 Business Strategy for Community Services brought forward plans for all service areas to develop more efficient ways of working in order to meet the required level of savings. These will continue to be delivered through to 2015 with new models still to be developed for the Library Service and the Mill Arts Centre.

Page 7 of 22

Annex 3c

CA7

## **Delivering on the Council's Business Strategy**

## 1. Changing the way we work

- Self Service, installed in 15 libraries (and potentially all libraries if the proposal to be considered by the Cabinet on 12<sup>th</sup> December is agreed) will enable customers to manage their own library transactions and free up library staff to assist them in providing advice.
- The Library Service will further develop e Platforms and support for digital citizenship, introducing new services that will support existing customers and attract new customers. This work includes: the implementation of an eBook and eAudio service for Oxfordshire library users; the development of direct communication with the public and library customers through social media; the development of the Library Service website; the investigation into free WiFi provision across the network.
- The Library Service will support the Council's objectives for the use of volunteers. There is a commitment to involve local people in shaping and delivering services at a local level. The County Council is currently seeking to work more closely with communities and Friends Groups to engage wider community participation.
- We will continue to work collaboratively with community groups and other service providers and will look to develop the use
  of our libraries as community resources and to deliver services in other community buildings (Children's Centres; Adult
  Learning Centres; Early Intervention Hubs) where people already access services.
- All History Services have been brought together on a single site (Oxfordshire History Centre) creating economies and
  efficiencies of scale: integrated availability of all resources; single public consultation area to staff instead of two; joined-up
  knowledge base. All staff being on one site means there is no need to duplicate administrative systems e.g. there is one
  procurement system, one business continuity plan, etc. History Services have always delegated a good deal of decision
  making to the front line level, retaining overall strategy at senior management level. Investment has been obtained from
  external bodies to digitise major collections to enable customers to have access to them at home.

Museum Services have -

- Significantly reduced staffing means that the level of public service in all areas including outreach, formal and informal education, exhibitions, and public information services will be significantly reduced. In an attempt to mitigate the impact of this we are actively seeking to extend partnership working both within and beyond the sector.
- In addition to improving storage conditions for the collection and providing for future storage needs, the recent extension to the Museums Resource Centre will improve access to collections and enable staff and volunteers to work more effectively and efficiently. The temporary availability of additional managed storage space will enable income generation to continue as we store collections on behalf of other museums.
- Currently the Museums service generates income through the provision of technical services also collections storage and care to our local authority Partners and other museums and heritage services in Oxfordshire and beyond. The new structure to be implemented from April 2012 sees the establishment of a Business Unit whose key focus is to generate income from the delivery of these services to external partners on a cost recovery basis. This will enable us to retain staff and with them greater breadth and depth of skills, knowledge and expertise which can be used to the continuing benefit of the County Service as well as our Partners.
- The Museums Service is working actively with the University and other major providers of museum services in Oxfordshire to develop an agreed strategy for Museum provision countywide with the intention of maximising the benefits to be gained from working in Partnership. To this end a draft Heritage Strategy is being prepared and will shortly be made available for comment.

## 2. Reshaping Management

The current library management, professional and support services structure needs to be changed to make it more efficient. Current structures will not meet the requirements of the service as it develops for the future. A new structure is being proposed which will see a reduction of senior management posts in the service from 15 posts (full time equivalent) to 9 posts (full time equivalent)– a reduction of 40%.

In the History Service the management team is being re-shaped to align with the new service being provided. In museums the leadership and direction of The Oxfordshire Museum will be transferred from the Curator to the Museums Service Manager and the former post replaced by an Assistant Curator who will take curatorial responsibility for the Museum. At the Museums Resource

Page 9 of 22

Centre the post of Collections Officer will combine the functions of Curator of Social History and the current post of Museums Resource Centre Manager will be made redundant

#### 3. Customer Service Centre

This work stream aims to deliver the next-generation of Shared Services, by evaluating different operational models and developing a cost-effective solution which will deliver high levels of customer service. Community Services will benefit from this work stream. All these areas have key front line customer facing staff who need to work in an integrated way with our developing customer service centre. Sharing and providing information with other services and members of the public will become a key area for development over the next few years which already support the provision of Concessionary Bus Passes.

CA7

## 4. Developing a comprehensive Asset Management strategy

A key partner in the development of any property strategy in this area will be the district councils and other local service providers. The Library Service is updating its Property Strategy to ensure it works closely with the Asset Led Locality Reviews, looking at opportunities for co-location and linking with other public sector properties. The revised briefs for library new builds and refurbishments aim to reflect the continued evolution in provision, in particular the opportunities to incorporate complementary services such as coffee facilities and to develop the use of libraries as community facilities.

In the History Service all documentary and published history resources are now in a single building designed to protect them, instead of spread across buildings which cannot meet the necessary storage conditions. However, within the next 6 to 8 years this building will be full and new storage will have to be found. Plans for Banbury's Cultural Quarter have been prepared in partnership with Cherwell District Council and The Mill Management Committee. This joint approach has secured the commitment of necessary land, a new access bridge and substantial additional funding towards the project. The vision for an integrated Library, learning and Arts Centre offers the prospect of significant savings in revenue costs as well as meeting the expectations of the public in an innovative way

Museum services with colleagues from Property and Facilities are reviewing the future use of Swalcliffe Barn as a facility for accessible storage of large objects from the collections.

Discussions are continuing with the Soldiers of Oxfordshire to ensure the most effective use of the range of facilities at the Oxfordshire Museum site in Woodstock.

## 5. Customer Focus

- Library staff will be supported to deliver the highest level of service for customers in this current period of uncertainty for the Service.
- The Library Service will maintain the high quality of the customer experience drawing on its customer focused interventions customer comments, customer engagement activities and consultation.
- Service planning will reflect customer need; demographic, user and performance data informs the planning process.

Direct service to the public has always been a high priority, and the History Services continue to score well above average in national surveys. In partnership with ICT, the Mill Management Committee has introduced a new online booking system which has generated increased revenue and positive customer feedback. Student evaluations of the classes and workshops programme have also demonstrated high levels of satisfaction.

The key focus for the Museums Service is to develop a dialogue with the public. If people are to engage with, enjoy and understand our collections we need to engage with them to ensure that they are able to understand the potential of our collections and how they can best access, use and contribute to them.

Our concerns for the future is that the budget reductions will seriously impact upon our capacity to maintain a flow of information to the public in a way which will engage their interest and enable them to appreciate the potential of our services and collections.

## 6. Streamlined Service and Resource Planning processes and delivery of efficiencies by Directorates

Service and Resource planning is being led across Social & Community Services and Children, Education and Families by a newly appointed Strategy and Performance Manager. A governance scheme has been developed for monitoring savings delivery, with the support of the finance business partner, ensuring that progress is effectively monitored at Directorate Leadership team.

In museums, plans are in place, ratified by Finance, to make the savings required by 2014/15. In introducing these savings we have attempted to maintain as wide a range of skills, knowledge and expertise as possible. The continuation of this breadth and depth, particularly in respect of collections care and knowledge will, however, be dependent upon the future success of the Business Unit in attracting externally funded work to meet the costs of their salaries.

However the result of these savings may result in a level of service reliant on our success in involving volunteers in ever greater numbers to undertake a much wider range of tasks. To this end a temporary Volunteer Project Officer will be appointed for 6 months to drive forward recruitment and training of volunteers.

Page 11 of 22

#### 7. Big Society

The Library Service currently offers opportunities for people to contribute to their community and benefit from volunteering by helping in their local libraries. Work is continuing to extend volunteer activity that adds value to existing library services, especially to support reading and digital skills initiatives.

CA7

There is a commitment to involve local people in shaping and delivering services at a local level. OCC is currently seeking to work more closely with communities and Friends Groups to engage wider community participation and expand the use of volunteers. The Library Service would, if the proposal that has emerged from the consultation process is to be taken forward, work with communities and Friends Groups to develop community led library services that are responsive to local need.

The History Service has a long track record of using volunteers. Currently there are 24 volunteers against 16 staff. The Mill's operations are underpinned by the involvement of many individual volunteers and community based organisations. The voluntary Mill Management Committee is responsible for approximately 70% of the Centre's turnover and enables the Centre to act as a community resource for partnership projects such as The Banbury Job Club.

There is a long history of volunteer/community engagement in the Museums Service- this is a huge strength which can be used effectively but it requires careful nurturing and diplomatic leadership. The role of Oxfordshire Museums in supporting the Oxfordshire Museums Council, providing Curatorial Advisors to support smaller community museums and managing the Museum Development Officer are demonstrating how this can be done - in the latter case with funding from Arts Council England (which has absorbed the Museums, Libraries and Archives Council).

**8. ICT** underpins many of these projects and will be crucial in ensuring we can transform into a more modern, effective organisation. The use of Radio Frequency identification (RFID) in libraries to provide self-service is a key example of where ICT has been used to transform service provision through offering quicker transactions (less queuing), more privacy for borrowing and additional customer space. The Library Service is also piloting the introduction of WiFi. ICT is key to the History service moving forward: online access to materials enables people to access information at any point in time.

## Activity Area – Museum Services

Activity Area	Museum Services
2011/12 Gross Budget	£1.167m

Year on Year changes as per 2011/12 – 2015/16 MTFP	2012/13	2013/14	2014/15	Total
	£m	£m	£m	£m
Previously Agreed Pressures and Funding				

### Variations to MTFP Savings

Year on Year	2012/13 £m	2013/14 £m	2014/15	Total
Previously Agreed Savings	-0.199	-0.100		-0.299
Variations to 2011/12 MTFP				
Savings				
Revised Savings	-0.199	-0.100		-0.299

#### **Current service activity**

The core responsibility of the County Museums Service is the long term care and preservation of the County collection of Oxfordshire archaeology and history material – these collections are unique and represent the material culture of Oxfordshire over the last 5,000 years. These collections are held in trust for the people and communities of the county – and for future generations. The collection is stored at the Museum Resources Centre, Standlake. The collections are used throughout the county in museums provided by Oxford City Council (Museum of Oxford), Cherwell District Council (Banbury Museum), Abingdon Town Council (Abingdon Museum), the Vale and Downland Museum Trust (in Wantage), as well as at The Oxfordshire Museum, owned and managed by Oxfordshire County Council, and at other independent museums. The Oxfordshire Museum, founded in 1964, has been rejuvenated in recent years with funding from the Heritage Lottery Fund, investment from the County Council and support from the Friends organisation. The museum site currently attracts about 170,000 visitors per year (cost per head £1.17). There is a

learning and outreach service which uses heritage and arts collections in schools and with community groups – its work with older and vulnerable adults, stimulating creativity and promoting independence – has been particularly valued. Since 1995 the museums service has been working with an independent group now known as Soldiers of Oxfordshire, representing all the armed forces. In 2008 Oxfordshire County Council agreed to provide a site within The Oxfordshire Museum site for Soldiers of Oxfordshire to build a major new museum. Soldiers of Oxfordshire launched a major fund raising campaign and has raised over £4 million enabling the new museum to be built.

## Proposals agreed in order to deliver efficiencies

- a. To restructure the museum service: aiming to maintain basic collection care; continue partnership arrangements with other museums throughout Oxfordshire and maintain/increase income for those services; retain a learning and outreach service (including that for Oxford Castle) and services to schools and target groups (in partnership with other providers and particularly with the emerging Oxfordshire Museums Partnership this partnership, with Oxford University and other local authorities, aims to establish Oxfordshire as a 'core' museum to receive funding, possibly £2 million per year, direct from government to meet County Council objectives (raising achievement in schools, stronger communities and promoting independence for older people). There will be a heavy reliance on volunteers to maintain basic services.
- b. To maintain the Oxfordshire Museum, with a small core staff (3 full time equivalent), and with a significant increase in the role of volunteers in partnership with Soldiers of Oxfordshire and the Friends of the museum.

## Impact of the proposal on service users and communities

The aim of these agreed proposals has been to minimise the impact on service users and communities whilst making the necessary savings. The emerging Oxfordshire Museums Partnership with the University Museums and other local authorities could provide an opportunity to build on the learning and outreach. The involvement of volunteers throughout the service will increase community engagement.

## Impact of the proposal on other council services

Other local authorities in Oxfordshire providing or supporting museums are reliant on access to the county council's collections at the Museums Resources Centre. The learning and outreach team provide important opportunities for creative learning in schools and help to promote confidence and independence in older people. There could be opportunities to develop the learning and outreach services in a new partnership with Oxford University museums, funded by central government.

### Capital implications of proposed change

The Cabinet has now agreed to the development of a site within the grounds of the Oxfordshire Museum by The Soldiers of Oxfordshire for a new museum illustrating the story of the armed services and their families in Oxfordshire. Soldiers of Oxfordshire has raised £4 million to enable that new museum to be built and work has already started on the site.

CA7

# Annex 3c

## Activity Area - History Services

Service Area	History Services
2011/12 Gross Budget	£0.606m

Year on Year changes as per 2011/12 – 2015/16 MTFP	2012/13	2013/14	2014/15	Total
	£m	£m	£m	£m
Previously Agreed Pressures and Funding				

## Variations to MTFP Savings

Year on Year	2012/13 £m	2013/14 £m	2014/15	Total
Previously Agreed Savings	-0.086	-0.046	-0.012	-0.221
Variations to 2011/12 MTFP				
Savings				
Revised Savings	-0.086	-0.046	-0.012	-0.221

## **Current service activity**

History Services are now provided mainly from the new History Centre at St Luke's, Cowley. The service acquires, cares for and provides public access to the documentary and printed heritage of the county – it includes one of the largest county photographic archives and a significant collection of oral history recordings.

## **Proposals to deliver efficiencies**

Combining the services on one site at St Luke's enables savings to be made whilst retaining the public services, with a view to extending opening to 5 days per week, and continuing to care for the collections in secure conditions meeting BS5454 environmental standards. Public access to the unique history resources is now managed in one public 'search room' under the supervision of specialist staff. Essential cataloguing and documentation processes can be maintained and some digitisation work continues, though at a lower level. The capital funding, already agreed, allows the creation of sufficient additional storage space.

Page 16 of 22

The Central Library will retain a broad reference collection of local and family history secondary sources integrated with its general reference collections on the top floor of the library; the space vacated by the unique collections of Oxfordshire Studies can be used by Central Library to expand its study space.

## Impact of the proposal on service users and communities

The combination of services at St Luke's will improve the conditions in which the collections are housed, preserving them for future users; provide facilities for historical research on a single site, avoiding duplication and establishing clarity on where to access this material for users; and enable the services to maintain their full range of collections.

### Impact of the proposal on other council services

The release of some space on the top floor of Central Library has provided an opportunity for the library to relocate its reference collections to that floor following the reconfiguration of the ground floor to allow for library self service and to offer desperately needed increased study space for users.

## Capital implications of proposed change

Work started in December 2010. The joint service became operational in summer 2011.

Annex 3c

CA7

# Annex 3c

## Activity Area - The Mill Arts Centre

Service Area	The Mill Arts Centre
2011/12 Gross Budget	£0.224m

Year on Year changes as per 2011/12 – 2015/16 MTFP	2012/13	2013/14	2014/15	Total
	£m	£m	£m	£m
Previously Agreed Pressures and Funding				

#### Variations to MTFP Savings

Year on Year	2012/13 £m	2013/14 £m	2014/15	Total
Previously Agreed Savings		-0.090		-0.090
Variations to 2011/12 MTFP				
Savings				
Revised Savings		-0.090		-0.090

## **Current service activity**

The Mill is a major cultural and community resource for Banbury and North Oxfordshire. As well as offering a wide range of arts and learning opportunities, the Centre is home to many groups and organisations. The Mill is open for 100 hours a week for 50 weeks a year attracting over 120,000 visitors, students and audience members per annum. The Mill's operation is based upon a "mixed economy" with a partnership approach including the Mill Management Committee and the District Council as well as the County Council. Under this arrangement the Mill Management Committee takes responsibility for the Mill's main trading and operational functions, employing some of the staff and generating significant income to support the overall work of the Centre. The Mill also has a service level agreement for Adult Learning which produces income for the County Council through the contract with the Skills Funding Agency. The current financial model sees the value of the County Council's investment considerably increased through other fund raising.

### **Proposals to deliver efficiencies**

Savings can only be achieved through reviewing management posts within Oxfordshire County Council and the provision of learning opportunities, workshops and community events on a self financing basis. Management arrangements will need to be reviewed in order to deliver the majority of these savings.

Increasing fees and charges are also being considered – the Mill already raises around 70% of its gross budget from such sources and intends to bring them into line with the rest of the County.

A strategy of revamping the governance to a new independent status is being considered though this will need to be supported by any capital development.

## Impact of the proposal on service users and communities

These proposals would deliver the required savings without having a significant impact on those using the Mill.

## Capital implications of proposed change

The future development of The Mill including the potential for Banbury Library to be relocated to this site needs to be included in the regeneration of Banbury and provides an opportunity to review governance, management and funding arrangements, increase income and benefit from economies of scale and increase collaboration.

Cherwell District Council has made a firm commitment to the development of The Mill and has set aside a contribution of £2 million towards the capital costs together with provision of land and a new access bridge. The redevelopment of the Mill is being considered in the context of the redevelopment of that area of Banbury town centre.

CA7

# Annex 3c

## Service Area - Library Service

Service Area	Library Service
2011/12 Gross Budget	£8.720m

Year on Year changes as per 2011/12 – 2015/16 MTFP	2012/13	2013/14	2014/15	Total
	£m	£m	£m	£m
Previously Agreed Pressures and Funding	-0.001	-0.001	-0.001	-0.003

### Variations to MTFP Savings

Year on Year	2012/13	2013/14	2014/15	Total
	£m	£m		
Previously Agreed Savings	-1.338	-0.195	-0.020	-1.553
Variations to 2011/12 MTFP	0.859	-0.035	-0.110	0.714
Savings				
Revised Savings	-0.479	-0.230	-0.130	-0.839

#### Current service activity

The Library Service provides access to books, information and knowledge, to support the recreational, cultural and educational needs of those who live, work, and study in Oxfordshire. Our customers are all those who live, work, visit and study in Oxfordshire. The current service provides a network of library buildings (43) and vehicles (7); a comprehensive countywide collection of books, online resources and other items, accessible to all, and exploited to support: reading and literacy; learning; economic wellbeing; community cohesion and healthy living; targeted work to support children's and adult's reading, learning and digital skills; online and telephone based remote services; public access computers, deployed across the building network, used to provide access to online information; help people develop digital and information skills; and combat digital exclusion. The service provides and manages the Rural Children's Centre on behalf of Children, Education and Families and two prison libraries on behalf of the Prison Service.

#### Proposal to deliver efficiencies

As part of the budget setting for 2011/12 - 2014/15 the library service was tasked with delivering a £2m saving by 2014/15. To achieve this saving it was proposed that the council would cease to fund 20 of the county's 43 libraries with local communities being asked to come up with innovative ideas to run those libraries.

CA7

As a result of some late grant funding from Central Government which reduced the savings required to £1.7m and also in the light of feedback from communities and individual members of the public, a revised proposal has been out for public consultation from 27 May 2011 to 30 September 2011. Under this proposal, the Council would retain a core comprehensive and efficient library network of 22 libraries and would continue to provide significant financial support for the remaining 21 libraries although they would require voluntary support from within their local community as Community Plus and Community libraries.

The proposal would deliver a saving of £313k from reduced staffing in those 21 libraries. In addition, the service has made in 11/12 a saving of £0.256m from the introduction of self service in the larger libraries which has allowed staffing levels to be reduced in those libraries. Future savings of £0.273m will come from a restructure of the management and professional staffing; £0.084m from moving to single staffing on the 4 mobile libraries which are currently double staffed; £0.050m from the book fund through better procurement and a £0.010m reduction in the contribution to the vehicle replacement programme. If the proposal to move to Community Plus and Community libraries is accepted on the basis set out in the Cabinet report, savings of £0.986m will be delivered, leaving a shortfall of £0.714m to be taken into consideration as part of the Service & Resource Planning process. The County Council set aside £0.300m in the service and resource plans agreed in February 2011 to fund potential costs arising from consultations. This is no longer required and, if approved, this can be used to reduce the additional resources arising from consultations.

resources required to £0.414m. This assumes that full year effect savings will be achieved by 2014/15. However the proposal has offered communities three years from April 2012 to reach the level of volunteering required. It may therefore be 2015/16 before the full year effect saving is reached from the community libraries proposal.

The Cabinet (Item CA6) will consider this matter on 12<sup>th</sup> December 2011.

The service will move to single staffing across the remaining 4 mobile libraries as part of a review of the Mobile Library service which will get underway early next year once any implications for that service arising from the outcomes of the consultation on Community Libraries are known. Work has already begun to analyse the known data, make comparisons with other library authorities and draw up possible service model options so that the review will be able to start as early as possible in 2012. The

Page 21 of 22

new structure has been drawn up for the Management, Professional and Support services which will see a reduction of senior management posts from 15 posts (full time equivalent) to 9 posts (full time equivalent) – a reduction of 40%

### Impact of the proposal on service users and communities

A detailed Service and Community Impact Assessment has been produced to accompany the analysis of the outcomes of the consultation and the report to the Cabinet.

#### Impact of the proposal on other council services

The service together with Property and Facilities Services is actively looking for opportunities to co-locate services and develop partnership ways of delivering services.

## Capital implications of proposed change

The implementation of the proposal for community libraries depends upon the introduction of self-service across the library network – it is already installed in 15 libraries; that programme being funded mainly through S106 developer funding. The Cabinet will need to consider how it wishes to fund the extension of self-service into the remaining 28 libraries, estimated at circa £0.965m, through potentially utilising any further available developer contributions and by a revenue contribution to capital from the Efficiency Savings Reserve.

Page 22 of 22

Annex 3c

CA7



# **Business Strategy**

# 2012/13-2014/15

# 'Safer by Design' Fire and Rescue, Emergency Planning and Community Safety

Page 1 of 23

Annex 3d

	S/(I		
	Fire & Rescue Service, Emergency Planning and		
	Community Safety		
2011/12 Gross Budget	£29.313m		
2011/12 FTE	410.38 FTE		

Year on Year changes as per 2011/12 – 2015/16 MTFP	2012/13	2013/14	2014/15	Total
	£m	£m	£m	£m
Previously Agreed Pressures and Funding	0.208	0.307		0.515

## Variations to MTFP Savings

Year on Year	2012/13 £m	2013/14 £m	2014/15	Total
Previously Agreed Savings	-0.444	-0.420	-0.100	-0.964
Variations to 2011/12 MTFP	-0.117			-0.117
Savings Revised Savings	-0.561	-0.420	-0.100	-1.081

# Introduction

The "**Safer by Design**" Business Strategy covers the Fire & Rescue Service, Emergency Planning and Community Safety and is a document which recognises the successful movement of Services from the former Community Safety and Shared Services Directorate into the Social and Community Services Directorate. The Strategy has been updated in order to capture the medium term vision for all of the Services identified, as well as where their aims meet the current priorities of the wider County Council.

CA7

In addition, this strategy also highlights how the various services can add extra value to local communities, above and beyond their traditional role, by becoming more 'integrated' i.e. proactively assisting other Directorates and partners in delivering their community safety objectives.

As stated in the 2011/12 budget process, savings made in the Fire and Rescue Service would not adversely impact on front-line service provision to the public

Page 2 of 23

## CA7 OCC Strategic Objectives

The strategy links directly with the Corporate Strategic Objectives centred on delivering a Thriving Oxfordshire:

**World Class Economy** - supported via our contribution to the sustainable development and protection of a thriving local economy by provision of advice and support to enable local businesses to successfully compete in the marketplace, ensure their business continuity and minimise the likelihood of emergencies (e.g. fires). The services also protect the environment through reducing both carbon emissions and emergency incidents, as well as through partnership working with partners such as the Environment Agency to help minimise the effects of flooding, pollution incidents and fire-fighting actions, as well as promoting quicker recovery.

**Healthy and Thriving Communities** - supported by our actions to help reduce crime, anti-social behaviour and the fear of crime, by supporting and protecting those at greatest risk from doorstep crime, domestic abuse and hate crime. In addition, we safeguard our communities from fire risk through the provision of protection, risk reduction, intervention and provision of information. We also provide (directly or with partners) preventative programmes for children and young people at risk of offending. We manage and deliver the Junior Citizen Programme countywide as well as the Consumer Challenge Quiz for children with special needs. Trading Standards Service is a key player in the development and delivery of the 'Support with Confidence' approval scheme enabling social care clients to make safer choices about the care they receive. Emergency Planning helps to develop service, organisational and community resilience through education, training and the development of community led planning.

Finally, all the services strive to deliver **Efficient Public Services** through their efficiency programmes and providing value for money in general. For example, the Fire & Rescue Service benefits from working within the South East Fire Improvement Partnership and with neighbouring FRS's on various collaborative activities, as well as developing data-led, targeted prevention activities, aligned to locality working, which promotes the increased use of volunteers and partnership working.

# Safer by Design

"Safer by Design" is our vision for more self-reliant, safer communities - with Oxfordshire County Council (OCC) working in partnership with a range of third parties - as both provider and/or commissioner - to help enable communities to better help themselves. Intelligence-led, locality-specific approaches will identify practical preventative measures delivered through internal resources and via community-based partnerships, which will aim to address many of the emerging societal risks.

The "Safer by Design" vision for the Fire & Rescue Service, in particular, has four main strands of activity which are:

- a) Growing in confidence a strategy for safer young people
- b) Living in confidence a strategy for the residents of Oxfordshire
- c) Travelling in confidence a strategy for those on the move
- d) Working in confidence a strategy for business.

Furthermore, as an "Integrated Fire & Rescue Service", we also intend to proactively support the broader community safety agenda – not only the priorities of OCC but also our local partners, such as the Police and Health Service – in order to tackle a much wider range of community safety issues. Through the delivery of this approach we will add public value and be able to demonstrate continuous improvement and enhanced value for money.

Although the Fire & Rescue Service (and, to a lesser extent, Emergency Planning and Trading Standards), will always maintain a reactive/999 response to calls for assistance, the main emphasis of the Council's approach towards delivering a safer society is through preventative and educational measures - delivered by multi-skilled employees, voluntary agencies and other partners who can take practical actions as extra eyes and ears (and where appropriate hands) of the County Council. Such an approach promotes risk awareness, self-help, safeguarding and the sign-posting of specialist assistance and support when required. It is specifically designed to embrace the preventative agenda and reduce the call upon other OCC services such as Adult Social Care.

Those services involved in regulation, such as Trading Standards and Licensing, will seek to move forward in conjunction with District partners to deliver an integrated approach to regulatory services. As this approach develops, Trading Standards will extend locality specific services, supporting communities to address local issues and building preventative partnerships.

Approximately 90% of the overall Directorate budget relates to the Fire & Rescue Service and therefore the main delivery arm of the strategy is via this Service. However, the approach proposed is equally effective for all other services. The main capital and revenue issues associated with the services are the creation and maintenance of 'capacity to respond'. However, the services have varying degrees of ability to make productive use of the 'capacity to respond' in intervening periods between safety-related incidents and events occurring.

Our future approach will focus on extending our prevention agenda and, therefore, minimise the call on emergency response resources. Trading Standards Animal Health team is an example where the 'capacity to respond' (e.g. to a foot and mouth outbreak) is also productively used to monitor day-to-day animal welfare issues e.g. inspecting animal markets to reduce the risk of outbreaks of disease. The Fire & Rescue Service, despite its historic 'low cost and high performance' status, has been less able to achieve full productive effectiveness of its 'standing assets' due to the extensive use of Retained Duty System (RDS) staff. The Fire and Rescue Service has received investment through additional fulltime Watch Managers whose role is to support RDS fire

Page 4 of 23

Annex 3d

stations, personnel and to improve the operational availability of fire engines. Going forward, we intend to further utilise these resources in localities across the county to deliver a broader suite of community safety initiatives.

Successful delivery of this strategy will require the effective management the following key challenges:

- the scale of the financial savings
- potential further reductions in government grant funding
- increasing staff understanding and connection with other teams and wider corporate initiatives
- engaging the public and third parties in voluntary service provision
- the potential closure of Consumer Direct service
- growth in demand for reactive services reducing capacity to deliver preventative work streams

The Cabinet has already endorsed Fire & Rescue response targets (80% incidents attended in 11 mins, 95% in 14 mins). The current targets can reasonably be expected to be met, with a minimum station disposition (using predominantly RDS staff) of 24 fire stations and 34 front line fire appliances. From now until 2016/2017 the services will continue to:

- Focus predominantly on 'Prevention and Protection' activities to minimise the need for 'Response' resources
- Remain committed to operational excellence, measured by the speed and weight of response to incidents and staffed by competent employees or partners
- Maximise productive use of the 'standing assets' (capital assets, people and 'brand') delivering directly or co-ordinating third party actions designed to improve community safety
- Develop a range of specific activities (minimum one scheme in each of the 14 localities) designed to meet local needs to improve community safety
- Implement wider corporate and community use of Fire Stations
- Use volunteers and other partners to:
  - Increase the number of referrals from other agencies identifying potential threats to or vulnerable people requiring services (Rogue Traders, Domestic Violence Reports, Home Fire Safety Checks)
  - Conduct specific activities on behalf of the OCC, e.g. Home Fire Safety checks fitting smoke alarms/security products
  - Provide youth programmes, e.g. Junior Citizen activities
  - Extend good neighbour and Neighbourhood Weight Watch<sup>1</sup> schemes

<sup>&</sup>lt;sup>1</sup> Bridge and road weight limit schemes

# Annex 3d

- Develop and implement effective data sharing protocols with Social and Community Services (SCS)
- Successfully transfer selected Community Safety Services into SCS and Children, Education & Families (CEF) Directorates.
- Exploit synergies between the Fire and Rescue Service and SCS support services allowing for integration where effective
- Deliver excellent Customer Service by exploiting the 'can do' attitudes of response staff
- Use intelligence-led customer analysis to target support to 'at risk' and vulnerable groups and communities
- Facilitate the most efficient contribution to local community safety priorities from County resources
- Develop an integrated Road Safety team working with partners to maintain the reduction of those killed and seriously injured on Oxfordshire's roads.
- Work collaboratively with partners to maintain the reduction of those killed and seriously injured on Oxfordshire's roads<sup>2</sup>

## **Delivering on the County Council Savings Priorities**

To deliver the OCC Business Strategy, the following work streams have been brought together to manage the Council's approach to releasing the estimated £119m of savings required by 2015:

**OCC Priority 1 - Changing the way we work -** Driving cultural change across the organisation to equip and empower staff to do their jobs differently.

**OCC Priority 2 - Reshaping Management -** Enabling the organisation to become more streamlined and deliver more costeffective services, by reducing the numbers of managers by 25%, rationalising management layers and ensuring there is support for employees leaving the organisation.

**OCC Priority 3 - Customer Service Centre -** Delivering the next-generation of Shared Services, by evaluating different operational models and developing a cost-effective solution which will deliver high levels of customer service.

**OCC Priority 4 - Asset Management Strategy -** Ensuring OCC property assets are properly planned for, used and managed to support the work we do and will enable significant savings to be made.

**OCC Priority 5 - Customer Focus -** Ensuring we achieve better customer service and effectively manage the Council's reputation in difficult financial times.

Page

174

<sup>&</sup>lt;sup>2</sup> E.g. Fire and Rescue Service collaborative initiatives in Thames Valley

## Annex 3d

**OCC Priority 6 - Service and Resource Planning -** Developing a 'light touch' process that ensures delivery of previous year's savings are managed, new savings identified and re-invested savings are challenged.

**OCC Priority 7 - Big Society -** Reducing barriers so that individuals and communities are more able to help themselves, as well as facilitating joint working to enable partners and voluntary organisations to support this.

**OCC Priority 8 - ICT -** Underpinning many of these other projects and transforming OCC into a more modern, effective organisation.

# Annex 3d

### CA7 Fire & Rescue and Emergency Planning

Activity Area	Fire & Rescue and Emergency Planning
2011/12 Gross Budget	£24.825m
2011/12 FTE	344.04 FTE

Year on Year changes as per 2011/12 – 2015/16 MTFP	2012/13	2013/14	2014/15	Total
	£m	£m	£m	£m
Previously Agreed Pressures and Funding	0.208	0.307		0.515

#### Variations to MTFP Savings

Year on Year	2012/13 £m	2013/14 £m	2014/15	Total
Previously Agreed Savings	-0.177	-0.346		-0.523
Variations to 2011/12 MTFP	-0.117			-0.117
Savings				
Revised Savings	-0.294	-0.346		-0.640

\* The figure of 344.04 includes 6.48 FTE's in the road safety team that has transferred from the Environment and Economy directorate. There are also 356 retained fire fighters. FTE for retained equates to 120 hrs per week, many retained staff only offer cover for part of this period. The figure of 356 given is the **total number** employed at Q1 in 2011. The number of employees has increased by **2.97 FTE** and the number of retained firefighters has reduced from **364 to 356**.

In Fire & Rescue, 11 out of the 16 Retained Service Support Officer (RSSO) posts have been created during 2011/12. These support the recruitment, training and competency of retained firefighters. Additionally, there were 6.48 FTE posts transferred from Environment and Economy's Road Safety Team to Fire & Rescue. This means that Fire & Rescue and Emergency Planning would have reduced by 14.51 FTE posts had these additional posts not been included.

Proposals to deliver efficiencies in Fire & Rescue Service:

- Service Review, including current Integrated Risk Management Plan (IRMP) projects, the national strategic review of the Fire & Rescue Service and synergies with Children, Education and Families (CEF) and Social and Community Services (SCS) Directorates. This includes:
  - o Removal of one fire engine already implemented
  - Reduction of one Technical Fire Safety managerial post- planned for 2012/13
  - Reduction of 2 whole time operational fire-fighters through an establishment review at Banbury and Slade Park (Cowley) fire stations - already implemented
  - Structural review to highlight any further efficiencies in relation to managerial posts, which takes into account the need to maintain a 24 hour a day 7 days a week 365 days a year emergency response services– planned for 2012/13
  - Incorporating the OCC Road Safety function from the Environment and Economy Directorate and identifying any potential for streamlining its workforce - implementation in progress
  - Remove the Retained Recruitment Officer post and transfer all functions to other managerial positions planned implementation April 2012
  - Reduce the Assessment Centre promotion and selection processes and medical related expenditure.- already implemented

The move into S&CS creates opportunities to consider how activities are currently undertaken, can be streamlined and merged. Service knowledge clearly indicates that we share a common customer base of those who are most vulnerable in society. The future integrated approach will allow a common customer database therefore allowing us to target our resources to those most at risk. Efficiencies realised as a result of this include:

- Removal of one managerial/support/clerical post- planned for 2013/2014
- Savings (for the Fire and Rescue Service and Emergency Planning) from more effective procurement (including directorate, regional and sub-regional initiatives)– on-going with savings scheduled for 2013/14
- Sharing data on vulnerable people to help targeted prevention activities- in discussion with Adult Social Care
- Explore opportunities to assist the Customer Services Centre in providing its out-of-hours service- in early discussions.

Additional efficiencies have also been considered. This has resulted in the following proposals:

Annex 3d

- Reduce initial firefighter trainee training volumes (by increased reliance on qualified fire-fighters transferring into the Service)– already implemented
- Progress opportunities to share properties and services with other OCC directorates and partners, such as South Central Ambulance Service and Thames Valley Police in progress based on specific projects
- Increase income<sup>3</sup> from selling spare places on internal courses to local organisations who also wear breathing apparatus / require specialist driver training- still being planned for 2012/2013.

(Oxfordshire Fire and Rescue Service has been subject to several external assessments and inspections all of which identified that we maximise the use of our human resources, so therefore there is very limited managerial capacity remaining). Notification of Fire Grant was received after Council agreed the 2011/12 budget. The additional budget was retained in Fire & Rescue, subject to a decision on Fire Control. This double funding can now be removed (£0.117m).

#### In relation to Emergency Planning, the following efficiencies have been identified:

- **Reducing Print Costs** using the intranet, TVLRF website and National Resilience Extranet (for Business Continuity purposes) to store emergency and business continuity advice and plans making updating easier, faster and cheaper. Planning internet pages to provide a one-stop location for advice and resources with a review of content and signposts offered- in planning.
- **Partnership Working with District Councils** Delivering a three-year Memorandum of Understanding (MoU) between OCC and the District Councils to develop Oxfordshire plans reducing duplication and encouraging all local responders to act together in response to alerts or events for a faster, more efficient response. in planning
- Online and Flexible Training on specific plans and in skill-sets to facilitate training in own-time and prevent travel. Where possible, sharing training with District partners, encouraging commonality of approach, offering courses at several locations to reduce travel and increasing opportunities for mutual aid in the future.- early discussions
- **Resilience During Emergencies** Working with the Customer Service Centre to identify opportunities to provide a more robust and customer-focused telephone and information system for use during an emergency to warn & inform the public of risks and assist residents to help themselves through an event– early discussions.
- **Community Emergency Plans** Support further development of community emergency plans across all Parish and Town Councils using an OCC template. Also promoting business continuity to the local businesses with partner agencies– on going.

Page

<sup>&</sup>lt;sup>3</sup> Limited to cost recovery and contributions to overheads only

- Annex 3d
- ICT Resilience supporting ICT resilience through liaison with the BCSG and ensuring that flexible BC plans are in place across the organisation- on going.

#### Impact of the proposal on other Council services

Staff within the Customer Services Centre may have to undertake additional 'co-ordinating' responsibilities due to the removal of the retained recruitment officer post, as well as the improvement in resilience during emergencies.

#### Capital implications of proposed change

The proposals listed above are not dependent on capital funding and will not release any capital assets.

## **Community Safety – Safer Communities Unit**

Service Area	Community Safety – Safer Communities Unit
2011/12 Gross Budget	£0.770m

Year on Year changes as per 2011/12 – 2015/16 MTFP	2012/13	2013/14	2014/15	Total
	£m	£m	£m	£m
Previously Agreed Pressures and Funding				

#### Variations to MTFP Savings

Year on Year	2012/13 £m	2013/14 £m	2014/15	Total
Previously Agreed Savings		-0.001		-0.001
Variations to 2011/12 MTFP				
Savings				
Revised Savings		-0.001		-0.001

During 2011, a review of the Oxfordshire Safer Communities Partnership was completed to ensure the partnership was ready for the changes likely to arise following the implementation of Police and Crime Commissioners – as they will hold most community safety funding in future. A key change to the partnership was the adoption of a strong business planning cycle designed to identify and tackle the most significant community safety risks for Oxfordshire. Going forwards, the Safer Communities Unit will have an important role in supporting the partnership to identify these risks and to plan effective interventions. The Unit will also need to support the process for fund bidding from the Police and Crime Commissioner, the success of which could be crucial in determining how much resources come into Oxfordshire.

Community Safety funding is in a state of flux. Police and Crime Commissioners are likely to be elected in 2012. Government proposals envisage that all community safety grant funding will be held by the Police and Crime Commissioners from April 2013.

Currently, the County receives the Community Safety Fund which replaced the Stronger and Safer Communities Grant and Young People's Substance Misuse Grant from April 2011. This grant will reduce by approximately 50% in 2012/13. In addition, it is possible that some of this funding may be allocated to Police and Crime Commissioners rather than directly to local authorities. From 2013/14, when Police and Crime Commissioners will hold all Community Safety grant funding, the element of the Safer

Page 12 of 23

## Annex 3d

# Annex 3d

Communities Unit budget which is used to fund Community Safety Partnerships could be removed. As a consequence, the County Council will still be a statutory community safety partner but will not be providing any funding to the Partnerships.

The recent Thames Valley Police Force restructure resulted in structures which support work at either at a Local Policing Area level (aligned with District Council boundaries) or at a force wide level. The Oxfordshire wide structure (Basic Command Unit) has been removed. As a consequence, in order to provide for clear links between Oxfordshire County Council and Thames Valley Police and to maintain strong county-wide partnerships, a temporary joint Community Safety Manager position has been created. This position replaces the Safer Communities Unit manager post

Reduced funding will result in Community Safety Partnerships refocusing their resources and partnership activities. This will not affect the core service provided by the Safer Communities Unit but may affect joint funded projects posts that we host (e.g. the County Domestic Abuse Co-ordinator and Hate Crime Project Lead Officer). The Unit will work closely with the Community Safety Partnerships to mitigate the effects of any reduction in funding

#### Proposals to deliver efficiencies

The Safer Communities Unit budget includes an element which is passed through to local Community Safety Partnerships. For 2011/12 this was reduced by 21.6% to £0.511m (from £0.652m in 2010/11). The remainder of the Unit's budget (£0.232m) supports the establishment of 6.41 FTE) – already implemented.

Impact of the proposal on service users and communities

Any reduction in funding for Community Safety partnerships will have a direct impact on the community safety activities undertaken by the partnerships. However, from April 2013 at the latest specific community safety grant funding will be channelled via the Police and Crime Commissioner who will hold the responsibility for decisions on activities and projects to fund. The Community Safety Partnership will need to adapt to manage the service delivery changes that will arise from this new funding arrangement. The funding currently allocated to local Community Safety Partnerships by the County Council is used by partnerships to support community safety officer posts to coordinate and deliver community safety projects addressing identified local priorities. Partnerships will determine how to manage the impact of any reduction but an inevitable consequence is likely to be a reduction in coordinated County wide activities and partnership working.

#### Capital implications of proposed change

There would be no capital assets released as a result of the changes.

## **Community Safety – Trading Standards**

Service Area	Community Safety – Trading Standards
2011/12 Gross Budget	£2.623m

Year on Year changes as per 2011/12 – 2015/16 MTFP	2012/13	2013/14	2014/15	Total
	£m	£m	£m	£m
Previously Agreed Pressures and Funding				

#### Variations to MTFP Savings

Year on Year	2012/13 £m	2013/14 £m	2014/15	Total
Previously Agreed Savings	-0.267	-0.082	-0.100	-0.449
Variations to 2011/12 MTFP Savings	0.050			0.050
Revised Savings	-0.217	-0.082	-0.100	-0.399

The Trading Standards Service enforces approximately 80 Acts of Parliament and several hundred sets of subordinate legislation on behalf of the Council. The wide remit of the Service ranges from food safety to fair trading and fraud, illegal money lending to counterfeiting, farm animal health and welfare controls to under-age sales, product safety to overweight heavy goods vehicles, doorstep crime to the storage and sale of hazardous substances.

In respect of the duty to enforce legislation, no general minimum requirement is defined. However, the Service prioritises its response to alleged breaches of consumer protection legislation and only responds to complaints and intelligence that require a response to prevent harm (physical or economic). This is currently 42% of all complaints that on initial assessment suggest that a breach of legislation has occurred. In addition, the service already fails to meet the requirements of the national risk assessment scheme which should be used to determine the frequency of inspection of businesses within the county.

Page 14 of 23

#### Proposals to deliver efficiencies

In October 2010, the Government announced plans to put local authority Trading Standards Services at the heart of their consumer protection policies and to divert almost all central Government funding for consumer organisations to local Trading Standards Services and Citizens Advice. The Government's consultation on these proposals concluded in September 2011 and the final outcome will not be announced until spring 2012. It is likely that significant funding will be available for local authorities either individually or in collaborative groups for both short-term projects and long-term service provision. It is intended that Oxfordshire will seek to capitalise on these opportunities where they can provide income and support the achievement of outcomes in Oxfordshire – planning around government timetable.

The existing plans to deliver efficiencies still apply:

- Consumer Direct Citizen's Advice are planning to take on responsibility for the Consumer Direct service. This should
  ensure the plan to re-provision consumer advice through Consumer Direct is deliverable. However, our plans are now
  subject to successful development of the new service by Citizens Advice and agreement from them to accept Oxfordshire's
  call volumes since the agreement reached with the previous operator cannot be assumed to transfer. dependent on
  Citizen's Advice.
- Complex Citizen's Advice Cases it is expected that complex cases or those requiring face-to-face advice will be passed to local Bureaux and Trading Standards Services. Therefore, a new working relationship between local Bureaux and Trading Standards is developing.– dependent on Citizen's Advice
- Community Liaison Officer Posts Reducing these posts from 3 to 2. These posts engage with communities in order to
  identify their needs for our services and deliver events and projects designed to raise awareness of consumer issues. The
  reduction in posts will require the team to target work towards the most vulnerable areas and communities of Oxfordshire –
  in progress, planned for 2011/12.
- Managerial and Internal Restructure to support the business strategy principle of reducing the number of managers in the organisation In progress, planned for April 2012.

Earlier plans need to be revised in respect of:

• Adopting an Alternative Approach to the Provision of the Service - an options appraisal for shared Trading Standards services between Oxfordshire and Buckinghamshire has been developed This assessment, concludes that a joint service will not deliver significant savings but could deliver more effective and resilient services at a lower cost and ensure that the service is able to capitalise on opportunities arising from the Government's consumer protection landscape review. Informal

# Annex 3d

approval has been given to develop a full business case for Cabinet consideration in early 2012 with a view to implementation of the shared service during 2012/13 if approval is received. Implementation of a shared service will contribute to the savings required (£0.100m in 2013/14 and £0.200m from 2014/15 onwards) but further reductions in posts will be needed. The number of posts that would need to be deleted depends on whether any form of shared service is to be adopted and the extent of efficiencies that can be delivered through internal business process improvements.

CA7

Increasing Grant Income - current plans envisage an increase in grant income to £0.090m net from 2012/13. It has not been
possible to deliver this proposal. Grant income of at least £0.035m will be achieved in 2011/12 A similar level of grant
income is likely to be achievable in 2012/13 and given the opportunity to access additional grant funding arising from the
Governments' proposed changes to the consumer protection landscape and funding that is likely to be available to support
enforcement around the Olympics, additional income should be possible. Income across the Community Safety Services will
be sufficient to meet any shortfall in Trading Standards income for 2012/13 given the likely income levels of the Gypsy and
Traveller Service.

#### Impact of the proposal on service users and communities:

New funding opportunities and any shared service approach may mitigate some of the effects of the proposed reductions. The Service already operates a minimum service in respect of business inspections and in response to complaints. The proposed changes will focus resources more on reactive 'response' services. The reduction in Community Liaison Officer posts will result in a reduced community engagement and harm prevention activities (e.g. doorstep crime training for carers, promotion of the Stop Loan Sharks project, support for the Junior Citizen programme, proactive business legal advice). A reduction in managerial posts will result in a change in enforcement capacity and capacity to investigate complaints. The potential for partnering will enable some of this impact to be mitigated through shared resources and expertise.

#### Impact of the proposal on other council services:

Reducing prevention work may affect support for electric blanket testing and the Junior Citizen programme which may have an impact on the Fire and Rescue Service. The management restructure will impact on internal workloads and could have a knock-on effect on support provided to other services. Significant pressures could arise on managers when the volume of legal work is high.

#### Capital implications of proposed change

Depending on the outcome of partnership discussions there could be the potential for shared accommodation which could change the building requirements of Trading Standards. However, there are not likely to be any changes in the short-term.

Page 16 of 23

# Annex 3d

## **Community Safety – Gypsy and Traveller Service**

Service Area	Community Safety – Gypsy & Travellers
2011/12 Gross Budget	£1.095m

Year on Year changes as per 2011/12 – 2015/16 MTFP	2012/13	2013/14	2014/15	Total
	£m	£m	£m	£m
Previously Agreed Pressures and Funding				

#### Variations to MTFP Savings

Year on Year	2012/13	2013/14	2014/15	Total
	£m	£m		
Previously Agreed Savings		0.007		0.007
Variations to 2011/12 MTFP	-0.050			-0.050
Savings				
Revised Savings	-0.050	0.007		-0.043

The Gypsy & Travellers Service provides landlord services for some 80 families resident on the County Council's 6 permanent sites as well as safeguarding the county's settled communities from the problems associated with unauthorised encampments. The service also provides this function for Buckinghamshire County Council and Brent Housing Partnership which are generating additional income. Further contracts are being sought.

There is no statutory requirement on the County Council to provide permanent gypsy and traveller sites. However, we own the Oxfordshire sites and as such have a duty to maintain them. The cost of doing so is minimised by efficient running of the sites to collect rent and ensure high site occupancy.

In respect of unauthorised encampments, the team's work directly supports the Authority to discharge a range of statutory responsibilities, e.g. to provide for welfare and education needs of travellers and to deal with obstructions on the highways. In addition, the team's work minimises clean-up costs and promotes good relationships between the settled and traveller communities.

#### Proposals to deliver efficiencies

Annex 3d Income Generation - The Gypsy and Traveller Service already generates income of £0.800m, leaving a net cost to the service of £0.115m. Further contract or consultancy opportunities are being sought which may reduce the cost of the service furthercurrently being managed.

The Provision of an In-House Repairs and Maintenance Function – Traveller sites in Buckinghamshire have operated this approach since September 2010, resulting in reduced maintenance costs. However, it has not been possible to achieve the £0.020m saving in the existing Gypsy and Traveller Service efficiency plan that relied on providing the repairs and maintenance in Oxfordshire, as it has not been adopted to date. A business case will be prepared for extending this arrangement to Oxfordshire's sites based on the saving delivered in Buckinghamshire- business case dependent on results of the property and facilities procurement project.

#### Impact of the proposal on service users and communities:

As the proposals are income generating there are no negative impacts on communities. The provision of an in-house repairs and maintenance service could improve relations on sites.

#### Impact of the proposal on other council services:

The proposal to develop in-house repairs and maintenance for the Oxfordshire sites would lead to a reduction in demand from the service for minor repairs from property services.

#### Capital implications of proposed change:

There are no immediate capital implications from the proposals. Any increase in contracts for service provision could lead to an increased need for staff and associated office space.

Page 18 of 23

## External pressures

1.

External pressure	2011/12	2012/13	2013/14	2014/15	Total
Training for fire fighters using Breathing	0.050	0	0	0	0.050
Apparatus (£m)					

The report received following an inspection by the Health and Safety Executive (HSE) has resulted in 18 recommendations, one of which is to increase the amount of breathing apparatus training for fire fighters. The service has no control over the HSE which can issue improvement notices if it believes there is a significant breach of health and safety.

Funding has already been received for this pressure

2.

External pressure	2011/12	2012/13	2013/14	2014/15	Total
Part time workers (Prevention of less favourable	0	0.100	0	0	0.100
treatment) Regulations 2000					

Retained fire fighters are classed as part time workers under these regulations. Claims are in the process of being settled and a one-off cost figure of £0.190m has been established, followed by an estimated annual revenue cost of £0.100m over the next few years, which may change depending on operational workloads and future settlements in terms of pensions, linked to equal pay.

This cost of this funding pressure has now been clarified following agreement at national level. The Fire & Rescue Service expects to be able to manage this pressure from within the retained duty system budget by reducing the amount of community fire safety work undertaken by retained duty staff. There is a small risk to council balances as variances against this budget are met from or returned to balances.

#### Risks potentially leading to additional funding pressures

All our Services recognise the financial climate and the need to promote innovation and increased efficiency in addressing new challenges. There are numerous small scale examples where individuals and their managers have come up with minor service

Annex 3d

amendments which have either increased resilience, improved performance or made a financial efficiency. This approach will continue and, wherever possible, new pressures will be met within the services concerned.

However, there are also a number of financial challenges – some, as yet, are undefined - which may be beyond the scope of the services to absorb within current budgets. These include:

#### 1. Wholetime and Retained Duty System (RDS) firefighter pensions

A consultation regarding technical changes to the two current firefighter's pension schemes is underway and a further consultation regarding employee contributions as part of the Treasury cost reduction targets is anticipated this summer. Both of these are pre Hutton Report further changes anticipated later in the year which will be informed by the Government Actuary's Department (GAD) valuation of both firefighters' pension schemes as at 31 March 2011. In line with the 2007 valuation, the valuation will seek to:

- - review the demographic experience of the schemes
- · assess the cost of benefits accruing to firefighters in the future, and
- place a value on the benefits accrued by firefighters in respect of service up to the valuation date.

The outcome will assist the Secretary of State in determining the required level of contributions, including employer contributions, under each scheme.

GAD will not directly recommend increases in employee and / or employer contributions but it will say if the two pension schemes are fully funded or under funded. It will be for the Secretary of State, as part of the wider Hutton Report outcomes to decide on any increase in employer contributions so therefore we are not able to provide any definitive figures.

#### 2. Control - Call Receipt and Mobilising

Due to the government's cancellation of the mandatory regional control approach, there is now a degree of uncertainty concerning potential capital and revenue implications of the need to refresh, combine, or outsource our call facilities. CLG identified a potential £1.8m grant for this activity. However, up to £1m of that fund could be required for Airwave (emergency services radio scheme) licensing / facilities depending on the solution identified. At this time, subject to a successful bid to DCLG in November, and the agreement of a joint Thames Valley approach it is considered unlikely that significant funds would be required in 2012/13. Further certainty is not yet available.

#### 3. Warwickshire – Increasing Heath and Safety implications for Firefighters / Fire Service operations

Page 20 of 23

Following the four Warwickshire firefighter fatalities, the sector is awaiting detailed evidence from the HSE and Police during forthcoming trials. Three operational officers, as well as the Chief Executive, former Chief Fire Officer and the Chairman of the fire authority, are all currently under arrest and bailed to appear in court at a later stage with regard to their responsibilities for 'arrangements' of a safe and competent workforce. This matter has the potential to place an increased level of training burden on our retained workforce, as well as other operational requirements such as the provision of specialist equipment and levels of command and control at incidents.

#### 4. Firefighter Personal Protective Equipment (PPE)

After extending its current PPE contract which commenced in 2001 for an additional two years, and deciding to step back from a South East contract that would have increased costs of OFRS in the region of £90k per annum on its current PPE budget, OFRS, via OCC procurement has successfully undertaken its own tender exercise and has awarded a new 8-year contract to Lion Apparel Systems. The resulting 'total care' contract will guarantee high-quality, comparable fire kit for OFRS firefighters, at a cost of £0.047m per annum less than the South East contract and avoiding some of the potential cost escalation contract clauses in that contract. Nevertheless, despite the clear value for money the OFRS contract offers, it is still £0.051m per annum more expensive than the current budget.

#### 5. Trading Standards

Consumer Direct – there is £0.102m efficiency identified at the beginning of year 2012/13 with reference to re-provision of the Oxfordshire County Council Consumer Advice Service through re-directing county residents to the Consumer Direct national call centre. This includes the reduction of 3 posts. This efficiency was identified prior to the government's announcement of their intention to move the Consumer Direct helpline to a third party/voluntary sector to deliver. Citizens Advice will be providing this service from 1<sup>st</sup> April 2012. However there are some concerns that the timescale for developing the infrastructure to manage the contact volumes is very challenging. The delivery of our efficiency target may be affected by any delay to the Citizen's Advice procurement process for a commercial partner to provide a call handling service.

#### **General Risks**

#### 1. Fuel and Utilities

With on-going inflationary increases in the prices of fuel and utilities, Community Safety services continue to have additional pressures placed on them due to their reliance on diesel to deliver public services and to heat, light and power their buildings.

#### 2.Olympics

All Community Safety services are currently undergoing increased pressure on their staff in terms of resourcing Olympic planning. Additionally, 2012 coincides with the Queen's Jubilee, therefore, there is an expectation of increased crowd sizes and capacity due to many other events, such as Henley Regatta, as well as management of direct Olympic risks such as the torch relay and planning for significant emergency events in and around Oxford. The Fire and Rescue Service provides a specialist regional resource for potential Chemical, Biological, Radiological, Nuclear and Explosive incidents and Emergency Planning are actively involved as part of the wider Local Resilience Forum. Trading Standards has been approached to help support host authorities with enforcement of advertising restrictions and intellectual property controls. Whilst this pressure is associated with time only, it has the potential to deflect staff and management focus away from other areas including delivery of the business strategy.

#### 3. Maintenance of Buildings

The capital building stock of the Service is requiring regular - maintenance, – which, in conjunction with the rapidly developing urban areas across the county and the associated congestion of the road network, is putting increasing pressure on the Service to consider a major building programme that could see fire stations being relocated in order to better meet current response time targets. This pressure, however, may have longer-term benefits associated with it as the Service continues to proactively look to share assets with other OCC services and partners, such as Thames Valley Police, neighbouring Fire & Rescue Services, district councils and the Ambulance Service. – Therefore consolidating public sector capital assets in the county over time.

## **Summary**

The Services of the former Community Safety Directorate are embarking on a significant period of change as we continue to move towards integration with Social and Community Services and other partners. This, coupled with the national comprehensive strategic review of Fire & Rescue Services and the work within Trading Standards around forming external partnerships and a single regulatory approach with Districts, requires significant change management. This would have been challenging had there been no other external requirements.

Within Fire and Rescue, there is a significant challenge in order to meet the original £0.662m efficiency saving that remained 'to be identified' in the current MTFP. The Service's history of a low cost base and previous efficiencies means there is little capacity for the delivery of further savings without significantly causing detriment to the front line emergency response.

The previous announcements over the potential abolition of the Office of Fair Trading and the National Consumer Direct helpline creates uncertainty over government Trading Standards direction. However, the government appears to be wishing to pass responsibility for consumer protection and enforcement to the professional Trading Standards Officers at Local Authority level and, subject to accompanying resources, Oxfordshire County Council Trading Standards welcomes this future opportunity.

Our future approach will continue to involve re-engineering our existing working practices and through maximising the use of the councils assets (both human and capital), create an integrated service delivery to produce a safer, more informed society. "**Safer by Design**" is our vision for self-reliant safer communities, with enabling actions and resources provided or commissioned by Oxfordshire County Council, working in partnership with a range of third parties. Intelligence-led, locality-specific approaches will identify practical preventative measures delivered through internal resources and via community based partnerships, which will aim to address many of the emerging societal risks. Through a truly integrated approach, we will seek to improve the safety, awareness and confidence of those who choose to grow-up, live, work or travel in Oxfordshire.

Page 192

This page is intentionally left blank



# **Business Strategy**

# 2012/13 - 2014/15

# **Environment & Economy Directorate**

Page 1 of 32

Annex 3e

#### **Directorate Overview**

- 1. The new Directorate comprising Highways & Transport, Growth& Infrastructure and Oxfordshire Customer Services has an overall gross budget of £157.3m<sup>1</sup> and employs 2201<sup>2</sup> staff. 23 are hosted by the council but externally funded. Over 34% of what the directorate spend is delivered through contractors or with partners.
- 2. In 2010, the Environment and Economy Business Strategy set out clear proposals for radical change over the period 2010/11 2014/15 to establish a smarter, leaner and more cost effective operating environment, whilst at the same time reshaping services to fit the changed local and national policy environment. This strategy has held through the straightened financial scenarios initiated by the coalition government which served increasing the planned pace of change to meet new financial targets.

Year on Year changes as per 2011/12 – 2015/16 MTFP	2012/13	2013/14	2014/15	Total
	£m	£m	£m	£m
Previously Agreed Pressures and Funding	6.663	4.614	1.695	12.972

#### Variations to MTFP Savings

Year on Year	2012/13 £m	2013/14 £m	2014/15	Total
Previously Agreed Savings	-9.799	-5.952	-3.303	-19.054
Variations to 2011/12 MTFP Savings	-2.600	-0.254	-0.967	-3.821
Revised Savings	-12.399	-6.206	-4.270	-22.875

3. The Directorate is well on track to deliver the overall strategy and will over-achieve the target set for this financial year.

<sup>&</sup>lt;sup>1</sup>Before taking out recharges and excluding budget transfers from Children, Education and Families directorate

<sup>&</sup>lt;sup>2</sup> This figure includes Oxfordshire Customer Services but excludes Business & Skills staff transferring from Children, Education and Families directorate (as per 2011/12 Q2 Establishment Figures).

### **Operating Policy Context**

- 4. As in other areas of the council there have been an unprecedented number of government reviews, consultations and policy reviews over the last year from the Department of Business and Skills, Department for Transport, Department for Communities and Local Government and HMT, which impact on the directorate. Highlighting some of the key issues in particular:
  - The National Planning Policy Framework and the Local Government Resources Review signify a major shift in the operating context for the council in both its place shaping contribution to a thriving county and in its relationship with local businesses and the Oxfordshire economy, particularly in the future funding of local services and the priorities of infrastructure delivery. Proposals for the governance of New Homes Bonus incentives and Community Infrastructure Levies are accompanied by significant challenges in the delivery and funding of critical strategic infrastructure.
  - Proposals to re-localise the business rate and retain significant proportions of future growth in the business rate provides very
    immediate incentives to develop the economic offer within the County and increase the tax base through smart and targeted
    investment and interventions. This opportunity requires a sustained uplift in our resourcing to support economic growth in our
    key growth areas through the right physical, electronic and skills infrastructure.
  - Government also envisages key transport priorities and key capital investment decisions to be made through Transport consortia, with significant business direction from the fledgling Local Enterprise Partnerships (LEPs), rather than local Highways Authorities alone or in sub national partnerships.
- 5. In this emerging paradigm Oxfordshire is well placed, having successfully established a single LEP for Oxfordshire as a defined economic entity with key commercial sectors of national importance based on its tremendous science and technology networks. However, we need to retain sufficient capacity to be proactive and flexible to maximise our advantage in attracting additional funding and investment to deliver our objectives.
- 6. Over the next 12 months this agenda will continue to play out, in particular in ensuring that we provide infrastructure that supports and enables growth. Leading the preparation of a Strategic Infrastructure Framework for Oxfordshire is a priority for the Council. The infrastructure framework will be a powerful mechanism for maximising our ability to lever in funding from a range of sources, improve the cost-effectiveness of delivery, and align infrastructure funding programmes to support the Oxfordshire economy.

Annex 3e

- This chimes well with the Council's strategic objectives for "a Thriving Oxfordshire". The directorate plays a critical role in this 7. ambition, in particular by
  - Working with leading businesses and business networks to create the conditions that support new high value jobs and increased GVA
  - Providing the critical infrastructure necessary for Oxfordshire's economic growth and social development
  - Facilitating the balance between growth and environmental guality
  - Delivering the internal county council infrastructure through Oxfordshire Customer Services and the strategic management of the organisation's property assets.

#### **Delivering the Business Strategy**

- Our Business Strategy also outlines the significant transformation required to align our delivery to the corporate business strategy 8. themes 2011/12 : Page
  - Reshaping management

196

- Changing the Way We Work
- Improving Customer Focus
- Developing a Customer Service Centre Approach
- Creating a Strategic Asset Management Strategy
- Transforming Information, Communication & Technology (ICT)
- Supporting Community Self-help & Big Society
- Service & Structure Re-design
- Our broad approach to delivering the business strategy was established a year ago, and remains a central plank of the overall 9. authority ambition. Specifically our approach is centred around five key areas which we will continue to pursue through these changing times.
  - Generating efficiencies through procurement: By 2013 we will have re-tendered our key high value contracts in Highways, Waste and Property and Facilities. In each case we have or will be seeking contract efficiencies in excess of 20% and we have or will negotiate shared risk partnering arrangements.
  - Directorate Transformation & Re-structuring: The transformation and development of the new models of delivery will continue. As part of the Strategic Management Review, OCS was brought into the Directorate in January 2011, which has enabled us to look more comprehensively at the Council's focus on the customer and the business process re-engineering

Page 4 of 32

#### CA7

## Annex 3e

necessary to achieve step changes in working practices. This can be seen through the reshaping of the proposed procurement of Property & Facilities services to include the wider consideration of Quest Cleaning Services and Food with Thought. The procurement process has also highlighted that little value will be gained by externalising customer facing services (front of house & reception staff etc) which have already been restructured and could strategically strengthen the customer service centre approach.

CA7

The Directorate transformation is establishing leaner operational structures and enabling the delivery of our efficiency targets. The re-structuring of services and the business re-engineering has reduced the number of management layers, the number of senior service managers and the overall staffing numbers. In developing our models it has become apparent that some of the savings allocated to further integration will not be fully realised (See EE46) as we are pursuing alternative opportunities associated with the development of the enlarged directorate which may release greater savings yet to be fully worked through. These new operating environments will require significant levels of transitional expertise before the full benefits of the new business model are realised.

- Prioritisation of our services: Our focus remains on the delivery of statutory and high political priority services. We will
  therefore need to develop and maintain the strategic capacity necessary to support leadership by the Council and their partners
  in maximising the opportunities for economic development and smart growth.
- Review of Income: We have further reviewed the opportunity to generate income through our fees and charges. There are opportunities to generate income through management of charges. Additionally, bidding successes for external funding such as Local Sustainable Transport Fund has provided the investment needed to enable greater revenue from our strategic Park & Ride operations. Increasing momentum of schools wishing to become academies provides challenges for maintaining income generation for trading services such as Quest Cleaning Services. It is proposed that services continue to be offered to Academies and potentially free schools, in bespoke packages in order to maintain income levels and thereby unit costs of back office services to the benefit of the Council. The charges made will be subject to review, although many are limited by statute to cost recovery.
- Strategic management of property: Effective asset management is a central plank of the County Council's overall business strategy both in terms of its interdependencies with all of the service Directorates and the Council's relationship with local communities. We are on track to deliver the reduction in the revenue cost of the council's non-schools portfolio by 25%, increasing the amount of property that is Fit-for-Purpose and reducing our energy consumption. However, it is by fully adopting the Corporate Landlord approach that we will strategically address our presence in the community and achieve the real community and service benefits of co-location and fully serviced property assets. This will enable us to play a full part in the community self-help and Big Society Programmes being developed by communities and supported by the Council, i.e. asset led

Page 5 of 32

# Annex 3e

locality reviews are taking advantage of opportunities to improve co-working with other public sector bodies. During 2012/13, due to the success of our strategic approach to capital investment and clear prioritisation on need, there will be opportunities to have a more radical consideration of our office accommodation strategy, which might see significant further rationalisation around key sites.

- **10.** The agreed business strategy for 2011/12 included £14.462m of net savings. As of September 2011, we had already delivered 85% of the savings required for 2011/12 and will overachieve the target set for this financial year. Individual projects to deliver the Business Strategy are being managed well by staff across all areas of the directorate and these projects are achieving both the savings and service changes that we set out last year. We have firm foundations in place to achieve the longer term targets over the period to 2014/15.
- 11. Performance has been tracked through the Business Strategy Group and we have highlighted those areas where proposals will need to be re-defined or amended as it has become apparent that they will not deliver the target savings. For example, the partnight street lighting project is now closed because the business case does not justify the investment and will be replaced by an alternative proposal to deliver the agreed savings target. Similarly, the Household Waste Recycling Centre Strategy was revised following the public consultation and the associated revenue pressures of approximately £0.300m (from 2015/16).<sup>3</sup>

#### **12.** Changes to the Business Strategy and Medium Term Financial Plan(MTFP) Variations to the MTFP have been identified over the planned period. They are set

Variations to the MTFP have been identified over the planned period. They are set out in Annex 4 of the main report - Summary of changes to the Business Strategies and MTFP. Following a rigorous reappraisal of all budget lines, the Directorate is confident that the proposed variations considered in each service plan will be sufficient to deliver the overall financial target for the period.

#### **Uncertainties & Risk**

- 13. In the next year, we face particular challenges in the following areas:
  - <u>Contract Efficiency</u>: Following a successful market testing and procurement process the new integrated Highways contract has significant efficiency targets to meet. VFM and efficiency delivery will be subject of stretching performance measures and comparative benchmarking.

<sup>&</sup>lt;sup>3</sup> This is shown as  $\pm 0.219$  m in Annex 4 in 2014/15.

Annex 3e

• <u>Contract inflation pressures</u>: Our contracts have moved away from inflation based on industry indices (such as Baxter) and now operate on the lower RPI. However, the RPI is currently running at approximately 5% which is above the current built in figure.

CA7

- <u>Pace and expectation</u>: The corporate asset landlord function and the corporate information technology provider require us to consider both a strategic approach whilst remaining flexible to respond quickly to radical changes in Service directorate business models and the locality agenda places significant tensions on resources and workload planning. Often managers in these areas are juggling competing demands and priorities. Early engagement and clarification of needs is a prerequisite of a successful outcome. Lead-in times for the provision of infrastructure to enable changes of business delivery models and of location should be costed into the service directorates' business plans and realistic delivery timetables should be established if organisation reputation is to be preserved.
- <u>Organisation resilience –</u> the directorate has sought to move quickly and bring forward the new models of delivery early. This
  has achieved savings ahead of profile however it has become clear that the cultural change requirements require
  supplementary capacity and expertise to support key management areas through transition before full benefits can be
  realised in the new operating environment.
- <u>Transport in the Community</u> access to goods and services in a rural county where key public service are being developed around the personal choice and commissioning agenda is recognised as a priority cross cutting issue. Work has taken place over the year with Growth & Infrastructure Scrutiny Committee and cross scrutiny task groups in "Select panel" mode to develop a draft community transport strategy for consultation. Whilst not represented as a financial target within the business strategy, there are undoubted linkages with a number of policy decisions taken by other directorates, district councils and the health sector that require a comprehensive review of options.

## Annex 3e Service Statement

## **Growth and Infrastructure**

Employees (2011/12 Q2)	429.92fte (473.52 establishment – does <u>not</u> include transfer of Business & Skills from CEF [10.53fte, 16 establishment)
2011/12 Gross Budget (including recharges)	£55.279m ( excl. Business & Skills)

Year on Year changes as per 2011/12 – 2015/16 MTFP	2012/13	2013/14	2014/15	Total
	£m	£m	£m	£m
Previously Agreed Pressures and Funding	4.228	3.593	1.157	8.978

Page 200

#### Variations to MTFP Savings

Year on Year	2012/13 £m	2013/14 £m	2014/15	Total
Previously Agreed Savings	-4.182	-3.461	-1.671	-9.314
Variations to 2011/12 MTFP	-1.023	-0.520	-0.421	-1.964
Savings				
Revised Savings	-5.205	-3.981	-2.092	-11.278

- **14.** The context within which the Growth & Infrastructure service is operating continues to experience changes, some of which are driven by external factors, others internally driven.
- **15.** Through service transformation and prioritisation, and improving our strategic capability the service is moving to a new delivery model. Whilst restructuring of the Sustainable Development Service will be completed by the end of the 2011/12 financial year, changes to the structure of Property & Facilities will be taken forward in light of the outcome of the procurement process for the

Annex 3e

Single Service Provider. During the course of the coming year the Leadership Team will invest in developing the capability and culture of the service, in the process addressing concerns highlighted previously by members.

#### **16.** The vision for the service is :

To lead in the delivery of strategic infrastructure that supports Oxfordshire's ambitions for a thriving economy, delivering services that make the maximum contribution to achieving the Council's corporate objectives

- **17.** Key areas of the service where changes are most significant are:
  - **a.** Waste Management
  - **b.** Property & Facilities
  - **c.** Infrastructure Planning, including Economic Growth (supporting enterprise and innovation)

#### Update on the Delivery of the Business Strategy

**18.** Growth & Infrastructure is on track to deliver its £14.697m savings over the next four years, a third of which (£5.57m) will be delivered by the end of 2011/12. Proposals to achieve the remaining savings have been identified and are in the process of being implemented e.g. procurement of the new Property & Facilities single service provider, or are in the process of being developed e.g. revision of the Joint Municipal Waste Strategy. However, during the course of 2011/12 it has become clear that the service must also respond to additional external pressures which will be managed within the directorate. 201

#### Waste Management

Page

- **19.** The Joint Municipal Waste Management Strategy provides the framework for managing waste in Oxfordshire. Responsibility for the strategy rests with the County Council working in partnership with the district and city councils through the Oxfordshire Waste Partnership. The five year review of the strategy is now underway. As part of this the recycling and composting targets against which success is assessed will be reviewed.
- **20.** The success of the strategy is already evident in the increased rates of recycling and composting being achieved estimates indicate a county wide recycling and composting rate of over 62% this year (See NS4, NS5 and AS2). This success is built on the back of investment by the county, district and city councils in waste collection and management systems. The review of the strategy provides the opportunity to adopt even more challenging targets for waste management. With considerable investment already made in waste collection and recycling and composting technology, and the construction of another anaerobic digestion plant to open next year, there will be less need to invest in the next 4 years. Building on the back of this success, and in parallel

## Annex 3e

with the review of the Joint Municipal Waste Strategy, it is now appropriate to review the operation of the waste incentive payment scheme.

- 21. The non-statutory waste incentive payment scheme introduced to support the Joint Municipal Waste Management Strategy has clearly had a role to play in its successful implementation. We will need to enter negotiation with the District Councils to revise the recycling targets and baseline to reflect the current level of performance and to address the level of any discretionary incentive payments. In pressing for waste management targets that build upon our existing success and stretch our ambition, we will realise the need for efficiency savings identified as part of the Business Strategy (NS-C1).
- 22. The County Council as the Waste Disposal Authority has a statutory obligation to provide places for members of the public to deposit their household waste. The enhanced kerbside services already introduced by the district councils have reformed and reshaped waste collection. Every house in Oxfordshire now has a comprehensive kerbside collection scheme including food waste so the need for people to use their household waste recycling centre has reduced.
- In April 2011 the County Council approved a revised household waste recycling centre strategy. The agreed strategy included changes that arose out of public consultation, specifically the retention of facilities for dealing with residual waste at all household waste recycling centres and retaining a public facility at Redbridge at weekends and on bank holidays. These changes resulted in an additional pressure of approximately £0.300m per annum from 2015/16 (EE49/EE34). This pressure is to be funded within service and the combination of new savings within Growth & Infrastructure supports this approach (NS4/NS5/NS6).
  - 24. Implementation of the agreed strategy is now underway. The facility at Dean Pit has now been closed. Planning permission has been resolved to be granted for the construction of the new facility at Kidlington. The project team for Kidlington are working hard to reduce the cost of the project and ensure value for money and to manage any projected cost increase on the original budget locally.
  - **25.** Once the facility at Kidlington has been completed work will begin on refurbishing the existing facility at Redbridge (anticipated spring 2013). Further investigation has found that a minor refurbishment could keep the site open for approximately 15 years and be completed for approximately £0.250m. The County Council is committed to keeping Redbridge open at least at weekends and bank holidays. Soft market testing indicates that this should be possible within the current budget.
  - 26. The Notice to Proceed for the Residual Waste Procurement contract was issued on 15th November 2011. The start of the construction of the project has been delayed as a result of the legal challenges from local action groups. The implication of this delay on the timing of efficiency savings originally identified for 2014/15 (EE35) is being assessed.

#### **Property & Facilities**

- 27. Effective asset management is a central plank of the County Council's overall business strategy both in terms of its interdependencies with all of the service Directorates and the Council's relationship with local communities (as exemplified by its approach to asset transfer as part of the work on the Big Society Fund).
- **28.** The overarching vision remains one of delivering an effectively planned, used and managed property asset that makes the maximum contribution to achieving the Council's corporate objectives, whilst at the same time reducing its cost.
- **29.** The main areas of activity within the strategy's implementation programme include:
  - a) <u>Property & Facilities Procurement</u> a new Single Service Provider is scheduled to be in place from spring 2012: this will achieve efficiency savings of £0.550m. The organisational structure for Property and Facilities will be changed to reflect the revised operating model that is determined through the procurement dialogue process. Consultation with affected members of staff will take place in good time to enable any revision to the structure to be in place at the start of the new contract.
  - b) <u>Asset Rationalisation</u> a strategic review of our asset portfolio has led to a programme property disposals. This will deliver the revenue savings of £1.1m in the MTFP; potentially more depending on the outcome of detailed business cases for the major parts of the programme. In the process, this will realise capital receipts of approximately £3.2m. Implementation of the disposal programme will reduce the number of offices up to 40%. This will require funding up front (both capital and revenue), which will subsequently be recovered through the savings and further receipts realised. A self-financed capital proposal has been put forward to increase the allocation in the programme by £1.23m.
  - c) Locality Reviews a pilot programme of asset led locality reviews has begun through which further opportunities for rationalisation of the asset portfolio will be identified. The pilot programme comprises reviews for Berinsfield, Blackbird Leys, Banbury, Bicester and Didcot. Where appropriate each review takes into account other public sector assets in order to afford a comprehensive picture of the opportunities for co-location that exist. The pilot programme, although yet to be completed, has highlighted the need for additional technical resources. These are required in order to enable the opportunities identified by local members to be explored fully within an acceptable time frame: extension of the pilot programme to the remaining localities will require an enhanced level of technical resources in the short term. (see NR4)

Page 11 of 32

## Annex 3e

d) <u>Corporate Landlord</u> – from April 2012 Property & Facilities will be responsible for all property related issues, including countywide facilities management services. This approach fundamentally changes the relationship between Property & Facilities and Directorates, but provides greater opportunities to ensure the council's property assets are focused on core public service delivery.

CA7

- **30.** A number of interdependencies across the council will influence the success of delivering this strategy. Changes to the way in which we work and the move towards new models of service delivery for public services will challenge previously held assumptions on asset provision. For example, greater agility in the way members of staff work will reduce the need for desk space potentially providing opportunities for further reduction/consolidation in the property portfolio.
- **31.** Additional resources (both revenue and capital) are being provided to drive forward delivery of the asset rationalisation programme. As a consequence it will be possible to realise additional savings in the corporate property estate **(NS-D1)**.
- **32.** Alongside reviewing what is an appropriate level of presence in local communities through the property led locality reviews, the colocation of public services and alignment of approaches to asset management across the public sector portfolio would undoubtedly lead to further rationalisations. However, in order to take this forward there would need to be a broad agreement across the public sector as to the approach to be adopted, in particular the basis on which costs and savings might be attributed.
- A number of submissions to the Big Society Fund have involved requests from community groups to make use of County Council owned assets. This has two implications for the Property & Facilities team: firstly experience has shown the need for additional technical resource to support the processing of such submissions. Secondly, an increase in the number of properties being let will result in additional on-going work arising from the need to manage the leases covering the Big Society Fund initiatives.

#### Energy Strategy

**34.** As part of the Corporate Landlord function, from April 2012 all energy bills will be managed by the Property & Facilities team. The over-riding challenge facing the County Council is the need to improve its resilience to increasing energy prices. The County Council's current energy providers have confirmed a 10-15% increase in energy costs for 2012. They are also forecasting a 50% increase in energy prices over the next 5 years. If the Council's energy consumption remains static over this period these gross cost pressures (which include Carbon Tax) would manifest themselves in a £3m increase in energy costs for property and street lighting, and an increase of £4m for schools in their energy bills by 2015/16. There is net pressure for Street Lighting after assuming budgeted inflation increases (See NP1). The corporate energy cost increases should be covered by budget transferred from Directorates as presently the budgets held by directorates are in excess of the estimate outturn position.

# Annex 3e

**35.** Existing proposals set out in the current Business Strategy – including the rationalisation of property assets, investment in energy efficiency and installation of renewable energy sources – will offset no more than 20% of the increase in costs of energy (excluding schools). In addition to the direct impact of increased energy costs on our ability to deliver services, it is important to remember that the Council's overall level of energy determines its liability to pay the Energy Tax (Carbon Reduction Commitment tax).

CA7

**36.** In light of the pressures arising from increased energy costs there will be an on-going need for further capital investment in measures that will reduce our energy consumption. These could be realised through a combination of further reduction in our property asset and/or co-location of services as well as investing in measures that increase energy efficiency and/or increase our use of renewable energy. However, it is difficult to determine the exact programme of works to deliver the required level of cost avoidance across the next five year and not all works may be proven to be capital. Therefore, the financial summary also shows £0.500m revenue funding pressure (See NP2).

#### Infrastructure Planning including Economic Growth

205

- Page The success of our economy is fundamental to achieving broader ambitions for Oxfordshire. Without economic success we will lack the ability to generate the wealth that will in turn enable investment to be made more widely in society, and our ability to compete in a global market.
  - The importance of economic development will increase further as and when the proposed restructuring of local government 38. financing sees a significant proportion of any business rates coming back to the local councils. As a result future business growth will become an inexorably linked to the council's resource strategy.
  - **39.** The public sector has a leading role to play in facilitating and supporting sustainable economic growth, primarily by providing leadership in improving the co-ordination of investment to deliver a shared ambition.
  - **40.** Oxfordshire's success in securing support for a Local Enterprise Partnership is helping to redefine the relationship between public and private sectors. There is a need for a paradigm shift: our models of governance and implementation need to be refined further if we are to create a situation in which economic growth is encouraged but not at any cost. The need for such a shift is increasingly reflected in Government policy: for example the National Planning Policy Framework emphasises the importance of the planning system being there to enable and facilitate economic growth.

Annex 3e

- **41.** The Oxfordshire Local Enterprise Partnership has quite deliberately avoided the creation of an overly bureaucratic governance structure enabling the partnership to stay focused on key challenges facing the Oxfordshire economy:
  - Addressing skills deficiencies –addressed through the creation of the Oxfordshire Skills Board: the Board is responsible for preparing a local statement of needs that in turn will be used to shape the programmes offered by providers;
  - Business Support, including support for inward investment addressed in two ways: firstly through the active promotion of Oxfordshire as a location for business ('Enterprising Oxfordshire'); secondly through the development of a single portal that provides both prospective and existing businesses with a signpost towards the support that is already available;
  - Securing investment for infrastructure priorities being driven forward jointly with the Spatial Planning and Infrastructure Partnership, the preparation of an Infrastructure Framework for Oxfordshire is seen as the mechanism for aligning available investment in infrastructure and services.
- The work of the Local Enterprise Partnership is beginning to demonstrate the added-value that it can bring in support of the Oxfordshire economy. The Partnership's success in securing support for the Science Vale Enterprise Zone provides a further opportunity to implement a new model of delivery: one where a simplified planning system and retention of the financial benefits of growth (represented by the growth in business rates) are brought together to encourage business investment and economic growth.
  - **43.** The Growth & Infrastructure service plays a leading role in supporting the work of the Local Enterprise Partnership, primarily by providing the principal administrative and technical support. This has been an important factor to the Partnership's success, enabling rapid progress to be made in establishing the Partnership and in supporting the Partnership's work in its key areas of interest. Government initiatives and announcements continue to emphasise the importance of the Local Enterprise Partnership in shaping investment priorities and decision making at national and local levels.
  - **44.** Continuing to support the Local Enterprise Partnership remains a key priority for the Growth & Infrastructure service. Our experience to date has highlighted the potential of the Partnership to play the leading role in realising the opportunities for economic growth in our key spatial priorities Science Vale UK, Oxford (and its environs) and Eco-Bicester.
  - **45.** As the Partnership matures it will be increasingly important to ensure that it is adequately supported by both the private and public sectors. A priority over the next 12 months will be to ensure that our support for the Partnership is reflected by an enhanced level of support from the private sector. Nevertheless it remains in the County Council's interest to continue to actively support the

Annex 3e

Partnership and its objectives. Indeed, in the face of on-going economic challenges and the critical role that the Partnership has to play in addressing them, so there is a need for additional technical resources to be made available in support of it (See NR3).

- 46. In this regard the Growth & Infrastructure service is well placed to provide additional technical support specifically targeted at ensuring the Partnership secures additional funding for investment in business critical infrastructure and services, many of which are provided by the County Council.
- **47.** The Infrastructure Planning team has been established as part of the restructuring process to provide leadership in:
  - Ensuring that strategic infrastructure needs are identified and set out in an infrastructure plan for Oxfordshire that is agreed with the district/city councils;
  - Ensuring that those needs are reflected in the core strategies of local development frameworks prepared by district/city councils;
  - Working with the district/city councils to increase the financial contributions secured from developers towards meeting identified infrastructure needs, working with national delivery agencies to ensure that their investment priorities and plans are aligned with local needs:
  - Providing support for partnerships with external bodies that are focused on facilitating economic. ٠

207

Page Work on the Strategic Infrastructure Plan for Oxfordshire is being taken forward in partnership with the district and city councils through the Spatial Planning and Infrastructure Partnership. The ambition remains to have an initial, prioritised framework in place by April 2012. The framework will be the mechanism for seeking the commitment of national agencies and other public sector bodies to align their investment programmes in support of the Oxfordshire economy. In addition it will be the common framework that underpins the strategic input into the preparation of more detailed charging schedules at the local level in support of the Community Infrastructure Levy. In summer 2011 the County Council agreed to establish a forward funding mechanism that enables infrastructure to be delivered, taking advantage of the flexibility that exists within the planning obligations secured to date.

- **49.** The transition from the current developer contribution regime (via Section 106) to Community Infrastructure Levy will require careful management if opportunities to secure funding for infrastructure are to be realised. There is a strong likelihood that there will be a degree of overlap between the two systems in the period to 2014. Additional technical resources is required during this transition period as a consequence (See NR5).
- **50.** The availability of the Strategic Infrastructure Framework will enable the Growth and Infrastructure service to focus on ensuring that the preparation of Local Development Frameworks take into account the infrastructure and service needs of the County Council. In this context the need for detailed and extended negotiations in respect of individual planning applications should be reduced. This shift in focus has been a key driver in enabling the restructuring of the planning teams to be taken forward. It will serve to reinforce

## Annex 3e

the importance of working with the district and city councils through the Spatial Planning and Infrastructure Partnership to reach agreement on investment priorities.

CA7

- **51.** We are looking to introduce charges for pre-application advice where we are not the Local Planning Authority. A protocol will be produced before the end of 2011/12 for full implementation from 2012/13 onwards.
- **52.** Superfast broadband is seen by both the public and private sectors as a business critical piece of infrastructure. During the course of the last 12 months the County Council has been providing leadership in the development of a digital strategy for Oxfordshire. Implementation of this strategy will require a combination of central Government (made available through Broadband Delivery UK), County Council and private sector funding. A detailed proposition is being prepared that will set out the business case for the County Council to make a capital investment in support of the delivery of the digital strategy.
- 53. The new Natural and Historic Environment team will increase awareness of the work we do to protect and enhance our assets. The quality of our natural and historic environment is an integral part of the 'offer' that makes Oxfordshire an attractive place to locate, as well as contributing to the health and wellbeing of its residents. Key components of the business include the provision of development management and policy advice to the County and district councils, delivery via hosted projects and partnerships, and liaison with external groups and local communities. Priorities for the future include improving the profile of the service in the County and districts; delivering against a new planning and policy environment, and ensuring that investment in green infrastructure is made to support Oxfordshire's strategic priorities.

#### Planning & Regulation

- **54.** Following the restructuring of the Growth and Infrastructure service this function now covers both the County Council's statutory planning functions and those functions relating to the public rights of way network (including the Definitive Map).
- **55.** The new structure provides the opportunity to ensure that the planning team plays a role in ensuring that the planning system is an enabler of sustainable economic growth. With the restructuring of the Growth & Infrastructure service well underway, the focus will be on improving the quality of the service provided, with particular emphasis given to addressing weaknesses associated with the previous structure.
- **56.** Preparation of the Minerals and Waste Local Development Framework continues to be taken forward in accordance with the agreed programme of work. Public consultation on the County Council's preferred strategies has been taking place over the course

Page **16** of **32** 

### CA7

# Annex 3e

of the autumn 2011. The outcome of this consultation will be considered by members over the course of the winter, with the ambition be to seek the approval of the County Council to submit the strategy to the Secretary of State in the first quarter of 2012.

- **57.** The Government continues to delay the publication of detailed regulations and guidance that will enable the County Council to set its own fees for planning applications. In the short term, this limits our ability to generate additional income. However, we have introduced charges for pre-application advice (where the County Council is the Local Planning Authority), and continue to charge for work in relation to archaeological briefs.
- **58.** Notwithstanding the lack of progress by Government we continue to make the necessary preparations that will enable us to put in place our own charging schedule for planning applications once the necessary regulations and guidance are in place. In particular we are looking at how we might use the charging schedule to encourage potential applicants to ensure that they submit good quality applications.
- 59. The Countryside Access team helps ensure that the countryside and rural economy supports the Council's ambition for a thriving economy, and enabling residents to access the countryside for health and wellbeing in both urban and rural areas. Key aspects of the business include protecting, maintain and develop our assets, strategic & local planning, liaison with communities including landowners and volunteer groups, maintaining the legal record of Public Rights of Way (Definitive Map), and enforcement where problems occur. A key priority for the future is to ensuring the quality of our asset continues to meet public expectations, and continues to support the county priorities to benefit Oxfordshire's public.
- **Go.** The public rights of way network is a valuable asset both in terms of its role within the community but also as part of the wider tourist and leisure economy. Efficiency savings identified in the Business Strategy have led to a reduction in the funding available to invest in maintaining the existing network. These reductions have impacted on our ability to support community and voluntary groups at a time when their contribution to helping maintain access to the countryside has increased.
  - **61.** A planned programme of capital investment in the rights of way network has been developed in response to these challenges. The benefits of such a programme is two-fold: it enables more cost effective use of our resources, and gives a degree of certainty to community and voluntary groups in planning their works.

### **Business & Skills Bureau**

**62.** The long term vision for the Business & Skills Bureau is to achieve greater alignment between education/training and the needs of the local economy by coordinating partnerships, providers and employers working in this field.

Annex 3e

- CA7
- 63. The Business & Skills Bureau will contribute to the Council's aspirations by looking to:
  - Increase the number of Oxfordshire residents participating in education or training that will ultimately enable them to become economically active rather than economically dependent;
  - Increase the number of Oxfordshire's employers accessing training for their employees, attempting to remove identified skills gaps, improving Oxfordshire's potential for economic growth
  - Work with the Oxfordshire Local Economic Partnership on skills related matters

Φ

210

- Facilitate the Oxfordshire Skills Board, to work with all interested partners on skills related matters
- Developing a Skills Needs Analysis building on the contact the work experience service has with several thousand employers.
- 64. Recognising the significance of skills in supporting economic development, the Business & Skills Bureau will continue to have a strong working relationship with the Children, Education and Families Directorate. The Bureau will add value undertaking bespoke projects in partnership with other organisations that are designed to impact on the priorities identified around skills. Our role will be to link organisations in three key areas: learners of all ages and skills; education and training providers; and employers, so they can work more effectively together to meet the local skills needs of Oxfordshire's residents and employers.
  65. The restructure of the Bureau will realise 70% of the savings target to be met from 2012/13 onwards. The remainder of the savings

5. The restructure of the Bureau will realise 70% of the savings target to be met from 2012/13 onwards. The remainder of the savings will be achieved through the redesign of the work experience service to become fully financially sustainable. It is estimated that this will generate a revenue of £0.100m -£0.130m, which would more than offset the further £0.080m required to achieve the full further £0.250m efficiency savings planned from this service area.

### **Service Statement**

### **Highways and Transport**

Employees (2011/12 Q2)	330.05 fte
	(350.75 establishment)
2011/12 Gross Budget	£55.885m
(incl. recharges)	

Year on Year changes as per 2011/12 – 2015/16 MTFP	2012/13	2013/14	2014/15	Total
	£m	£m	£m	£m
Previously Agreed Pressures and Funding	2.384	1.084	0.361	3.829

### Variations to MTFP Savings

Year on Year	2012/13	2013/14	2014/15	Total
	£m	£m		
Previously Agreed Savings	-4.128	-2.021	-1.154	-7.303
Variations to 2011/12 MTFP	-1.067	0.366	0.068	-0.633
Savings				
Revised Savings	-5.195	-1.655	-1.086	-7.936

### **Service Vision**

# To be a Leading Transport Authority delivering a high quality, cost effective transport infrastructure and services to our customers.

**66.** We deliver all highway and transport services in Oxfordshire including highway maintenance, drainage, flooding, street lighting, bridges, traffic signals, civil enforcement, parking, transport planning, public transport, school buses, special transport, highways development control, travel planning, road safety, transport strategy, major developments, Local Transport Plan, traffic management, streetworks, asset management. The service is also responsible for the delivery of the Council's Highways and Transport Capital Programme.

- Annex 3e 67. The service is now being delivered through a new ground breaking partnership arrangement, with Atkins, with all staff fully integrated into one organisational structure. This arrangement began in July 2010 and the savings within the E&E Business Strategy rely on the new service being more efficient and effective in its use of resources.(CF & NP-A1)
- **68.** The service is positioned well to deliver. The first year of the contract has seen operational performance improving such that the previous backlog of defect repairs has now been removed. Further work is required to improve the systems that support the integrated service including financial risk management. Financially the service will meet its budget savings target in this area. However the real test is to be able to continue to provide improved operational performance. This will be provided by the operational service standards which will define the quality of service and drive efficiencies.

### Update on the Delivery of Business Strategy

### **Highways Maintenance**

Page

2

We recognise that highways maintenance is one of the most important services for local residents (MORI Poll, Oxfordshire 2010). We have sought to minimise the impact of reductions in service provision by focusing resources on keeping a functional, safe and accessible road network that meets the key requirements of its users.

**70.** The overall highways maintenance budget was reduced, in 2011/12, in the following areas of provision:

- Carriageway repairs
- Drainage / Gully emptying
- •Footway repairs
- •Signing and lining
- Minor improvement schemes
- •Dropped crossings
- •Minor Bridge repairs
- Noxious weed control
- 71. This represented a budget reduction spread proportionately across these areas of service but still enabled all essential aspects of these types of maintenance work to be continued.
- 72. To mitigate the impact of reduced spending, the £1m Area Stewardship Maintenance Fund has been protected and reframed to encourage more effective identification of service needs at a local level. The fund has been ring fenced for highway 'community enhancement projects' which need to be supported by local members. The fund is currently being managed by the Page 20 of 32

CA7

Annex 3e

Area Stewards through meetings with local members. Members have had the flexibility to allocate the funds across their area how they wish but with the aim of providing for local needs and priorities.

**73.** Capital funding for structural highway maintenance was provided as a block allocation for general programmes of work and specifically for major projects at Iffley Road, Oxford and Ruscote Avenue, Banbury. This has enabled significant improvement to be made in the quality of the county's roads. This is most noticeable on the A and B roads. The block allocations enable us to carry out general repairs across the network according to their priority. However, major schemes running into millions would take all of this budget allocation and therefore have been bid for separately within the capital programme. Many of our top priorities are costing more to maintain them over 5 to 10 years than it costs to invest in a permanent repair which is likely to last 50 years. Continued investment following this pattern will result in much improved standard for our roads and greater levels of public satisfaction. A capital proposal has been put forward for consideration to support this approach.

### **Maintenance Response Times**

- 74. Nationally highway defects are defined into two categories. Category 1 defects are those that require prompt attention because they represent an immediate or imminent danger and Category 2 are all other defects that meet the Council's criteria for remedial attention. In Oxfordshire, Category 2 defects were previously separated into 7 and 28 day responses. Whilst there are no legal standards with which to comply, the national Code of Practice recommends that these categories are addressed within 24 hours and 28 days respectively. The removal of the 7 day response time in 2011 has enabled better planning and utilisation of the workforce helping to drive down costs.
  - 75. This has provided an improved level of service for residents as defects will be planned more effectively and with more certainty for delivery. The backlog in dealing with defects was cleared by October 2011 and any defects now identified are carried out within the specified timescales.

### Flooding and Drainage

**76.** Operational activity to address identified flooding issues are currently completely funded through capital budgets, with the exception of gully cleansing where we are maintaining a similar level of service provision as before the reductions in budget. There is an additional £0.586m which will provide opportunities to improve resilience to flooding in the highest priority areas of the county. Progress has been made through the production of the Preliminary Flood Risk Assessment and plans are now in place to deliver the Local Flood Risk Strategy in line with the Floods and Water Act thus fulfilling the requirements of the Lead Local Flood Authority.

### **Street Lighting**

- **77.** Street lighting uses around 2% of all electricity generated in the UK, and accounts for 27% of the Council's energy costs. The Council is responsible for approximately 58,000 street lights and has delivered a number of innovative street lighting solutions which have kept our base level energy use below 2005/06 levels, even with growth through new developments.
- **78.** Last year it was agreed that we would move to part-night lighting on 14,000 street lights. It was proposed that we extend this to include an additional 14,000 lights, taking the total number of street lights which will be on part night lighting to 28,000. However due to changes in the way in which the energy tariffs are set there is no longer a feasible business case to support part night lighting as the overnight charge for energy has been reduced to a minimal level. It is therefore recommended that we no longer pursue this route to deliver the saving and the capital allocation for this scheme is returned.

The required energy saving will need to be met from elsewhere within the street lighting budget and this will be reflected in reduced investment in the asset as well as developing further plans to reduce energy. Alternative ways of reducing the energy requirement for street lighting will continue to be examined to help reduce this pressure (NP1).

- for street lighting will continue to be examined to help reduce this pressure (NP1). **80.** A proposal for £0.300m per annum (£1.5m in total) has been made for capital funding to support a significant trial of LED lighting which will initially target a market town locality. This type of lighting is relatively new and requires significant capital investment. However it does result in much reduced levels of energy use. Maintenance costs are still relatively unclear due to the technology only being fairly recently introduced. A proposal for capital funds to support this is included within the Directorate's overall energy strategy capital business case.
  - 81. We have also reduced our overall budget for the repairs and maintenance of street lights by 11%.

### Public Transport Development

82. This year has seen the introduction of the new Oxford Smartzone which enables bus users to access the main operators' services through a single ticket. This is a first outside of London and marks a significant improvement in the public transport offer within Oxfordshire.

# Annex 3e

- CA7 83. Oxfordshire has the highest level of passenger transport outside the metropolitan areas and this is a key element in our congestion management strategy. The council's provision of passenger information needs to be rethought as it is the commercial operators who gain the greatest benefits. They are also best placed to deliver up to date guality information to their passengers. We are ceasing to provide the Oxfordshire Public Transport Guide and are reviewing our contribution to the national 'Travel line' public transport information and Control System.
  - 84. We propose to continue to maintain the Real Time Bus Information System but we will not allocate further resources to enhance the svstem.

### **Bus Subsidy Review**

85. There have been two opportunities during the 2011/12 financial year to review subsidised bus services when a number of existing contracts expire (June & December). The first review has brought about significant reductions in the cost of services without impacting on the guality and breadth of provision. It is anticipated that the December review will be similar. The bus market in Oxfordshire has strengthened this year and there is more competition for services and greater incidence of services becoming Page commercial which reduces the requirement for council support.

A risk to this is the change that has been made to the nationally funded Bus Services Operators Grant (BSOG). Reduction in the level of BSOG (20% reduction by 2014) will put additional financial pressure on bus operators. This may lead to a number of bus routes becoming less commercial. However, Oxfordshire has the highest patronage of any shire county for its bus services and this will help to mitigate this risk. Operators generally within Oxfordshire have strong support for their services and we would anticipate this remaining.

### **Concessionary Fares**

215

87. The County Council took over the operation of concessionary fares from the district councils this year and government funding was reduced significantly. Whilst the council has continued to support this statutory provision all efforts are being made to reduce the ongoing pressures from this service. The total cost of the service has been running at around £8.2 million (AS1) but with government funding of around £4.2 million. The balance has been covered by the County Council through its own resources. Reimbursement levels this year are lower than originally anticipated and as such a saving of £0.300m is proposed by 2013/14 (NS-A1). Further work is being carried out to investigate different reimbursement models to operators with the aim of reducing costs but providing greater levels of certainty for budgets. Initial discussions with operators have so far been encouraging.

CA7

Annex 3e

**88.** The issuing of concessionary passes has continued to be provided through agreement with the district councils. However this will end shortly and the County Council will take over this service in April 2012. This will be provided through Oxfordshire Customer Services and the current budget for this activity, around £0.450m, will transfer to Customer Services.

### Transport in the Community

- **89.** We are currently developing a Community Transport Strategy which will set the direction for County Council funding support and wider community funded provision. This year has seen the district councils planning to reduce funding for Dial a Ride services placing pressure on the County Council, as transport authority, to fund its continuation. Whilst there is no statutory requirement for the county to provide Dial a Ride, a countywide scheme for Dial a Ride is being commissioned but only with the funding that is currently available from the County Council and only for one year pending the outcome of the strategy. This enables the county to continue with some provision until the new strategy is in place which will define whether or not dial a ride is a part of our future plans.
- Overall the County Council is currently spending in excess of £34 million on public transport related activity and control of this lies within three different Directorates (Social & Community Services (SCS), Environment & Economy (E&E) and Children, Education & Families (CEF). Considerable savings have been achieved across the budgets within CEF and E&E with planned savings also in SCS. To date we have achieved much through better, smarter procurement but in a traditional sense. The use of the Integrated Transport Unit fleet outside of their core operation has also been utilized in recent times to provide services on rural bus routes. This has led to significant reductions in the cost of running these services. However there is still scope to look at new ways of procuring services appropriate to needs of our customers and to review the detail of the service provision to see what other opportunities are available.
  - **91.** We now need to look at more innovative way of procuring and arranging transport to maintain services whilst reducing costs. One option is to look at the potential of joining up public transport services within an area and enabling the commercial operators to come forward with ideas on which areas of transport could be packaged together and how we could achieve a more efficient and effective network yet meet the needs of users. Oxfordshire has a wealth of commercial expertise which has been relatively untapped in any areas outside of normal public bus services.
  - **92.** An opportunity exists to achieve greater efficiencies through a more corporate approach to the strategic commissioning of services without the traditional ties of a service based approach. Services must retain responsibility for policy and commissioning to ensure that customer and business needs are met particularly those who are legally entitled to receive travel funded by the County Council.

CA7

### Controlled Parking Zones (CPZs)

93. When the council introduced permit charges it made a commitment to review the existing and older Controlled Parking Zones to ensure that they met the needs of residents and businesses. We have now completed these reviews and addressed the majority of the concerns raised. Going forward we will no longer fund further whole scale reviews of CPZs, however we will continue to manage the demand for disabled bays and reflect changes required to the controlled parking zones as a result of Section 106 investment/ planning conditions. This has operated well this year and a considerable S106 payment is due which will cover the full costs to enable the provision of the Divinity Road / Magdalen Road CPZ.

### **Reintroducing Charging at Park & Ride Sites**

94. The five Park and Ride sites currently operating around Oxford remain one of the largest provisions of Park and Ride in the country, offering 4,870 spaces to commuters. During the morning peak, over one in five cars bound for Oxford uses Park and Ride and annually Park and Ride is keeping more than a million cars out of Oxford's historic city.
95. After putting the county on notice Oxford City Council has taken back their three sites, Pear Tree, Redbridge and Seacourt. Their

After putting the county on notice Oxford City Council has taken back their three sites, Pear Tree, Redbridge and Seacourt. Their new operation started on 1<sup>st</sup> October 2011 and includes charging £1.50 per vehicle.

- > 96. The county council continues to operate the other two sites, Thornhill and Water Eaton and we have been able to maintain free parking for the majority of users due to the handing back of the other sites to the City Council, which has saved us £850k per annum in costs. However we propose to introduce a charge by April 2012 for long stay use that will capture journeys to London and the airports. This will raise the required £150k in order to meet the budget requirements of the Medium Term Financial Plan.
- **97.** The council was successful in securing £5 million of investment through the Local Sustainable Transport Fund which will enable the expansion of Thornhill Park and Ride to take place (see NS1&2). We also intend to introduce permanent facilities for coffee and food at the two county sites as part of the expansion proposals at Thornhill and the creation of a new rail station at Water Eaton. It is proposed to introduce a trial at Thornhill this year.

### **Reintroducing on Street Charges**

Ð

2

Annex 3e

98. In the current economic climate it is no longer feasible for the council to provide free on street parking in Oxford on Sundays and evenings. The council has reintroduced these charges recently and we anticipate this will raise the required £600k in the Medium Term Financial Plan. (see NS1&2)

CA7

### **Road Safety**

99. The responsibility for road safety education activities was transferred to Community Safety where it links in well with the Fire Service. As part of this transfer Community safety are reviewing the provision of the Footsteps child pedestrian safety programme in schools, the Council's Cycle Training Programme in primary schools, and the Theatre in Education project.

### Staffing within the Service

**100.** A further senior restructuring is underway in the service to enable a sharper focus to be placed upon Asset management. This has required some movement of functions to different areas of management. Minor savings will result from this and help to achieve the Page planned savings on staffing identified in the MTFP. (EE1/EE2)

 $\frac{100}{100}$  101. Where we have appropriate skills in-house we have also reduced spending on consultants. This provides better utilisation of in-house staff whilst retaining the key skills and knowledge to ensure that the authority is fit for purpose in a genda, developer functions and knowledge to ensure that the authority is fit for purpose in the staff. agenda, developer funding and other future investment. Only those areas of technical specialism are procured through consultants. This has operated well in 2011 and in particular the Transport Planning teams have undertaken more operational work themselves.

### **Service Statement**

### **Oxfordshire Customer Services**

Directorate/Service	Oxfordshire Customer Services
2011/12 Gross Budget (incl.	£40.885m
recharges)	
Employees (2011/12 (Q2)	623.85 fte (696.15 fte establishment)

Year on Year changes as per 2011/12 – 2015/16 MTFP	2012/13	2013/14	2014/15	Total
	£m	£m	£m	£m
Previously Agreed Pressures and Funding	0.051	-0.063	0.177	0.165

### Variations to MTFP Savings

Year on Year	2012/13 £m	2013/14 £m	2014/15	Total
Previously Agreed Savings	-1.489	-0.470	-0.478	-2.437
Variations to 2011/12 MTFP	-0.510	-0.100	-0.614	-1.224
Savings				
Revised Savings	-1.999	-0.570	-1.092	3.661

### **Service Vision**

**102.** Oxfordshire Customer Services (OCS) was formed in late 2010, when the Customer Contact Centre, ICT, Procurement and Adult Learning formally merged with Shared Services. All of these services were incorporated with the Environment and Economy directorate in January 2011 to form a new customer focussed directorate with a sharper commercial edge. The vision for OCS is

"to provide a high quality, cost effective support service that has a reputation for excellent customer service whilst reducing the cost per transaction."

Annex 3e

**103.** There are currently four key aspects to delivering the Vision:

- Services to customers are being developed using a Customer Service Centre model with a view to answering queries quickly at the first point of contact wherever possible, i.e. the customer journey will be shorter and sharper. The model will adopt a layered approach with centres of professional expertise to support the Customer Service Centre where necessary.
- Resources are being directed towards improving internal processes and procedures, including automating those processes wherever beneficial. A conscious decision has been taken to direct limited resources in this way before considering potential strategic partnering options with other public sector bodies.
- A fundamental review of the structure of HR is being undertaking in light of the Adult Learning function joining the service and a strategic review of the operation of the Council's Health & Safety function.
- Investment in the ICT Infrastructure in Oxfordshire is a key pressure that will need to be addressed. Facilitating the delivery
  of Digital Oxfordshire and its linkages with the future of the Oxfordshire Community Network and the requirements of the
  Public Sector Network

### Update on the Delivery of Business Strategy

Page

Note: Note:

105. The total OCS savings target for the four years of the revised Business Strategy is £4.5m. Of this £3.6m is planned for delivery in 2011/12 and 2012/13. This leaves £0.9m to be delivered in 2013/14 and 2014/15. Proposals to achieve these savings have been identified. However, in some cases, predominantly HR and Finance, they are dependent upon the predicted reductions in the OCC workforce. There is ambition and potential scope to go beyond these targets and deliver additional savings.

**106.** To deliver the **Vision** the following programmes and projects are progressing:

• <u>Customer Services Programme</u> – commenced in early 2010, this programme offers directorates the opportunity to improve access to services and service delivery by transferring customer facing services into the Customer Service Centre. In broad terms, the Programme is progressing well. However as the programme runs over several years, the plans are constantly adjusted to reflect changing circumstances and environment. Amongst the aims of the programme are reducing the number of publicised contact routes; one place of contact for related customer enquiries; and a focus on first time resolution of all contacts; and bringing services together to improve access, consistency and reputation. In doing this it is hoped to align with the Council's key Business Strategy aim ... 'to be more joined up across the Council and create strong internal partnerships':

CA7

<u>HR and Finance Services</u> – the Customer Service Centre model is being explored for HR and Finance Services. The
intention is to develop a Business Case by the end of 2011 with the expectation that this will deliver better customer service
and savings over and above those currently assumed within this business strategy.

CA7

- <u>Improving Internal Processes and Procedures</u> in parallel with the extending the Customer Services Centre by the inclusion
  of HR and Finance, there is a programme of improvements to end to end processes in these services, potentially including
  Manager Self Service (MSS) and Employee Self Service (ESS).
- <u>Partnering</u> an opportunity to partner ICT with Hampshire has been explored with a view to deliver savings to both authorities. Other opportunities to partner with others will be considered as and when appropriate. The opportunity to form a strategic partnership with another local authority has been shelved for the time being. It was felt that OCS efforts should be directed towards developing the Customer Service Centre and Improving Internal Processes and Procedures.
- <u>Adult Learning and Learning & Development</u> a review is in progress to improve how the services are organised by bringing them together. This includes reviewing management and admin structures and the separation of the commissioning activity.
- <u>Health & Safety –</u> a review of how H&S is managed across the Council has been completed and the recommendations are being put in place. These include managers carrying out self-evaluation of H&S in their areas and thereby increasing ownership, with the H&S Team in OCS fulfilling an audit role. Monitoring of schools will continue but the schools will be consulted over the future of H&S provision.
- <u>Procurement</u> proposals are being developed for three separate but linked services: a transactional procure to pay hub, based in OCS; a purchasing and contracts management hub for care services to support joint commissioning across S&CS/CEF; and a purchasing and contracts management hub in E&E Service for all other service areas. A strategic presence in the corporate centre is also under consideration.
- <u>ICT</u> the ICT strategy provides ICT priorities and objectives over the next three years. Key elements include roll out of Windows 7 & Office 2010 and delivery of a new public website. The former is a key enabler for New Ways of Working.

Annex 3e

Page 29 of 32

<u>Services to Schools –</u> There are two streams of work: preparing services to be able to provide for schools converting to
academies and the overall improvements to the QBU to enable it to a more competitive, proactive business model.

### Variations to the medium term financial plan

- 107. Telephony Strategy by exploiting existing technologies and market opportunities, it is proposed that the Council adopts a mixed economy telephony option by reducing reliance on fixed line desk based telephony in favour of greater use of mobile and soft phones. This would be a cross council invest to save project that contributes substantially to New Ways of Working.
- 108. There is potential to save up to £600k per annum by 2014/15 **(NS-E1)**. Given full commitment and the availability of resources to implement the programme, some savings could be phased in earlier. Invest to save resources of £498k would be required, mainly from the Efficiency Reserve.
- Extending the customer service centre to HR and Finance has the potential to generate additional savings not included in the Business Strategy. Work is currently in progress to gather evidence prior to developing a high level business case which should give a broad indication of the potential savings which could be generated. The business case should be completed by the end of the year. At this point in time, the expectation is that savings of £0.400m could be delivered by 2014/15 (NS-F1).
  - **110.** There are risks associated with doing this, including potential double-counting with the existing savings within the MTFP, staff morale and the ability to deliver the same level of service. Investment will be required to resource the work. This will be quantified in the business case and will be funded from the OCS investment fund if possible. It may be that a bid to the Council's efficiency reserve will be required.
  - **111. Procurement** Our Transformation strategy demands a step change in performance and commercial aspects of both commissioning of services and purchasing & contracts management are interdependent parts of this strategy. The Localism agenda and the opportunity to partner across public sector to better address the wider needs of Oxfordshire are core challenges.
  - **112.** A commercially astute response to evolving government policy is demanded and this response can ensure we are equipped with a key capability to do things differently and better in the longer term. It is not just about savings, and whilst there has been very successful delivery of efficiencies through a range of customer facing groups, we can bring benefits to communities through greater levels of collaboration and commercially sound longer term planning. Reviewing the structure of procurement function as set out on page 4 above will help to deliver this.

Page 30 of 32

Annex 3e

CA7

Annex 3e

- **113.** In practical terms, the procurement function will operate in support of the front line services in helping them deliver savings that will form part of their Business Strategies.
- 114. Connecting Oxfordshire The Council has its own private network, the Oxfordshire Community Network (OCN) established in 2002 which provides network access for voice and data services to most of the Councils buildings and secure internet access for 100% of schools and most of the District Councils. The Council is faced with challenges to the OCN which currently is essential for the conduct of everyday business. The future of the OCN can be managed in its own right but will require additional investment of £5.1 Million
- 115. Even if the Council follows this path there is expected to be a loss of income from schools pursuing other solutions that would be beneficial for them. The expectation is that income loss from schools would increase from £0.172m in 2013/14 to £0.545m in 2016/17 (see NP7).
- 116. However, the Council could address the future of the OCN through focusing all investment in Oxfordshire Online. In this context, the investment required from the Council will be £10 Million, i.e. £4.9m more than required by OCN. However, we estimate that a reduced revenue cost of £0.564m in 2014/15 rising to £1.4m in 2016/17 could be achieved (see NS7). This investment combined with the existing grant funding of £3.85m will trigger match funding from a Network Provider of £13.85m enabling both OCN and OxOnline ambitions to be met.
- <sup>ω</sup>117. Public Service Network (PSN) Requirements The PSN is designed to change the way government organisations buy and use voice and data networks by creating a virtual private network for the public sector. It aims to make savings of £500m, worth around a third of the £1.6bn the public sector currently spends on network services.
  - **118.** The PSN will include elements such as information security and assurance, green ICT and international alignment and will provide a foundation for moving towards unified communications across the 600 organisations and 5.5 million users in the public sector.
  - **119.** This could be seen as the successor to Government Connect, which under the previous Government meant that most Local Authorities had to make considerable changes and investments to meet security stipulations for the Code of Connection.
  - **120.** There is considerable uncertainty about how far Local Authorities will be mandated or indeed to the extent of the security upgrade the programme seems to imply. Our external security Advisers, Hytec are currently advising that for Oxfordshire County Council to implement PSN could mean additional one off costs of £250k and an additional annual revenue cost of £0.020m -£0.050m.

CA7

# Annex 3e

However, clarity on costs and the mandatory nature or not will not become clear until Autumn 2011. Given the current scrutiny on the major public sector ICT initiatives of the last decade the position is unclear.

CA7

**121.** There are clear links between the requirements of PSN and Connecting Oxfordshire. If the investment is made in Connecting Oxfordshire, as outlined above, then this pressure will have been addressed and further investment would not be required.

Page 32 of 32



CA7

# **Business Strategy**

# 2012/13 - 2014/15

# **Chief Executive's Office**

Page 1 of 18

Annex 3f

# Annex 3f

## **Directorate Statement**

Directorate	Chief Executive's Office
2011/12 Gross Budget	£19.402m <sup>1</sup>
2011/12 FTE	189 FTEs (reduced from 225 FTEs in 2010/11)

Year on Year changes as per 2011/12 – 2015/16 MTFP	2012/13	2013/14	2014/15	Total
	£m	£m	£m	£m
Previously Agreed Pressures and Funding	0.095	0.056	0.056	0.207

### Variations to MTFP Savings

Year on Year	2012/13 £m	2013/14 £m	2014/15	Total
Previously Agreed Savings	-0.382	-0.225	-0.046	-0.653
Variations to 2011/12 MTFP Savings	-0.400			-0.400
Revised Savings	-0.782	-0.225	-0.046	-1.053

	2012/13	2013/14	2014/15	TOTAL
MTFP Planned savings FTEs		-2.4		-20.0

<sup>&</sup>lt;sup>1</sup> Includes £3.586m budget for Corporate & Democratic Core

### Context

The focus of the Chief Executive's Office is on successfully delivering the Council's Business Strategy, supporting directorates through significant change. The scale of the changes to staff structures and service delivery models across the Council continues to severely stretch all parts of the Chief Executive's Office.

CA7

Whilst successfully supporting these changes we have significantly reduced our own staff levels and budgets – taking out 36 FTEs since 2010/11 and £1.7m savings in 2011/12. Our strategy has been to front load our four year savings target, with the bulk (72%) of these savings being taken in 2011/12. By front loading savings we maximise their value by benefitting from them for more years, plus we have dealt with the disruption early, which has allowed us to concentrate on supporting the rest of the organisation as they deliver their savings.

The Chief Executive's Office has been able to step in to support directorate colleagues in a number of areas where issues have arisen as a result of the scale of the changes being delivered by providing essential Finance, HR, Legal and policy advice. Examples include: Libraries, Children Education and Families reorganisation and the transforming adult social care programme. In addition to supporting the directorate changes the Chief Executive's Office has been delivering a number of new initiatives. In particular the Big Society Fund has proved very popular with over 60 bids received to date. The Chief Executive's Office and Property Services have had to absorb a significant new work load associated with supporting bidders, assessing bids and transferring services and assets. Should Members decide to continue with the Fund in 2012/13 we do need to consider allocating part of the fund to cover the professional advice and support needed to ensure its continued success.

The Chief Executive's Office now consists of four small units (Corporate Finance, Human Resources, Law & Governance and Strategy & Communications) plus the Personal Office.

The Chief Executive's Office three primary functions remain:

- Provide a framework within which the Council can function effectively the planning and regulatory arrangements.
- Challenge, review, and improve the organisation's effectiveness.
- Provide the organisation with specialist support functions e.g. Legal, Human Relations, Finance, Communications. Shared Services will also be involved in the delivery of these services.

### **Broad Approach**

Most (66%) of the Chief Executive's Office budget is allocated to staffing costs, therefore our business efficiency strategy has largely focused on reducing staff numbers. However in some areas e.g. legal work for child protection, demand is increasing and it would be unwise to reduce resources in these areas. In consequence our business efficiency has been based on the following:

- 1. A search for improved productivity and cost effectiveness in all areas of activity. Where benchmarks exists e.g. legal services the evidence suggests that we have effective and relatively low cost provision.
- 2. Radical change in the areas of Democratic Services, Strategy and Communications. Significant staffing reduction and savings are coming from these areas.
- 3. Ongoing reshaping of communications & engagement activities to bring together disparate directorate resources into a corporate unit. This is providing significant savings, which will appear in service directorate budgets rather than the Chief Executive's Office budget. It will also enable our communications activity to be better coordinated, improving it's impact.
- 4. Recognition that the Council's business strategy will, in the short to medium term, increase the pressure on HR and finance support and therefore protecting capacity and expertise in these areas will be important.
- 5. Recognition that support services need to meet the demands and expectations of service directorates who rely on the expertise from legal, finance, strategy, communications and human resources staff.

What is set out below are details of changes most of which have already been delivered. There are further options for change over the medium term which will be examined in the next 12 months:

- Selling services to other authorities. We already do this but there is potential for more shared costs.
- Pooled resources there may be benefit in bringing corporate and service performance and data teams together. This is a complex area of activity and needs to be explored carefully

### **Corporate Finance & Internal Audit**

2011/12 Gross Budget	£2.359m
2011/12 FTE	25 FTEs (reduced from 28 FTEs in 2010/11)

### Variations to MTFP Savings

Year on Year	2012/13	2013/14	2014/15	Total
	£m	£m		
Previously Agreed Savings	-0.117	-0.054	-0.035	-0.206
Variations to 2011/12 MTFP	-0.027			-0.027
Savings				
Revised Savings	-0.144	-0.054	-0.035	-0.233

### **Current Service Activity**

The Unit has a budget of £2.359m and comprises of 25 FTEs (plus 3fte charged to the Pension Fund). It undertakes the following functions:

- Strategic planning and advice 9.1fte provides corporate leadership of the finance function, including setting the budget, Medium Term Financial Plan and Capital Programme and monitoring against these in year. Leads on corporate and professional standards and technical financial advice.
- Treasury Management 3.1fte management of the Council's cash flow and debt portfolio.
- **Finance Business Partners 3.5fte** providing a strategic client role in ensuring that Management Accounting teams in Oxfordshire Customer Services provide a high quality and effective service to the organisation.
- Internal Audit 9.2fte Provides independent assurance opinions and advice on systems of internal control across the Council (and also to Thames Valley Police Authority and Buckinghamshire County Council).

### Plus

• **Pension Fund Investment 3.2fte** - management of the investments of the Oxfordshire Pension Fund. The staff are funded from the Pension Fund.

### **Progress to date**

Plans to deliver the savings in the Business Strategy remain on track and unchanged from that agreed in February 2011. There is a reduction from September 2010 to 2011 of 3.2fte. Since the original strategy was agreed in February 2011, the Finance Business Partners (FBPs) have been transferred from Oxfordshire Customer Services which reflects a change in reporting lines due to the strategic nature of their roles. The number of FBPs has reduced from 4.0fte to 3.5fte since their transfer in April 2011.

CA7

### **Statutory minimum**

Not defined. Section 151 of the Local Government Finance Act 1972 requires that every local authority should make arrangements for the proper administration of their financial affairs. The Chief Finance Officer has responsibility for the administration of those affairs. The Accounts and Audit Regulations 1996 sets out the requirement for internal audit.

### Proposals to deliver savings:

Further restructuring savings planned in the existing MTFP for the Corporate Finance team remain and are expected to be achieved.

Savings were planned on a phased approach for Internal Audit in recognition of the increased risk to maintaining effective governance during significant periods of change, i.e. in 2011/12 and 2012/13. The strategy is to extend the collaborative arrangement with our existing partners to operate as a single internal audit function, and to re-engineer our existing processes in order to reduce the management overhead on each audit. The current Internal Audit plan is for 1,495 days on assurance based work. This will reduce in year one by only 65 days; in year four the assurance days will have reduced by 378 days, or 25%, but the total cash saving is 30%.

For 2012/13, the Audit Commission will reduce their total audit fees by 10 per cent from the published 2011/12 scale fees. This continues the programme, begun before the abolition announcement in August 2010, to deliver cost cuts of £70 million (30 per cent) over a three-year period. The Council's budget for external audit fees will be reduced by 10% or £0.027m to reflect the reduction in costs.

### Impact of the proposal on service users and communities:

Reduced ability to respond to financial events, new and emerging risks and to provide support, advice and assurance.

### Impact of the proposal on other council services:

Reduced ability to respond to financial events, new and emerging risks and to provide support, advice and assurance.

# Annex 3f

Capital implications of proposed change:

None

### Human Resources

2011/12 Gross Budget	£1.661m
2011/12 FTE	19 FTEs (reduced from 23 FTEs in 2010/11)

### Variations to MTFP Savings

Year on Year	2012/13 £m	2013/14 £m	2014/15	Total
Previously Agreed Savings	-0.161	-0.068		-0.229
Variations to 2011/12 MTFP				
Savings				
Revised Savings	-0.161	-0.068		-0.229

### **Current Service Activity**

• Strategic HR - Defines, develops and communicates a comprehensive employment framework for all major aspects of work and employment. This includes:

- Policy development includes implementation in partnership with OCS
- Professional advice includes business partner role
- **Corporate Employer role –** with key activity around employee relations
- Workforce analysis includes reporting.

Key activity continues on driving down staff numbers in partnership with service managers through close management of the establishment process as we deliver the people elements of the Business Strategy. Numbers were reduced by 522 full time posts on the establishment (377 FTE actually employed) in 2010/11. There were also significant corporate savings achieved through changes in terms and conditions – including reduced redundancy compensation multiplier, freeze on increments and reduced mileage rates.

CA7

- Organisational Development Drives organisational effectiveness by ensuring that the Council has a skilled workforce capable of fulfilling statutory duties. This includes:
  - **Performance management** appraisal, career development
  - Workforce planning change management
  - Learning & development policy and planning
  - Investors in People reputation, staff engagement

Key activity continues on reshaping management through assessment and leadership development which will ensure that we have the necessary leadership to enable delivery of new ways of working as part of the Business Strategy. There was an overall 45% reduction in senior management numbers the year ended 31 July 2011 equating to £2.75m annual cost savings in salary and on costs.

### Statutory minimum

The Council must comply with the following employment legislation -Employment Rights Act 1996, Equality Act 2010, Trade Union and Labour Relations (Consolidation) Act 1992, Transfer of Undertaking Regs, Safeguarding of children and vulnerable adults legislation, immigrant workers regulations, Working Time Regulations, European Directives, Statutory Instruments, Health and Safety at Work Act, various Pension Regulations. We are also bound by the variety of national conditions of service including the Green Book, the Youth and Community Workers, Teachers, Fire Fighters etc. This list is not exhaustive.

### Proposals to deliver savings:

Restructuring planned in the existing Medium Term Financial Plan (MTFP) for Human Resources (HR) will remain. The pressure on all HR services, but particularly those dealing with employee relations, is increasing. It looks increasingly likely that there will be widespread industrial action in the months ahead. The work we have previously done in terms of building strong relationships with the various unions puts us in a better position than some other local authorities (as evidenced by our success in delivering quickly a range of significant changes to terms and conditions) Concerted strike action will test our resilience however.

Redundancies have increased over the past 12 months and will continue to operate at a higher level than in more normal times for the foreseeable future. Flexing of HR resources across the various teams has helped meet these increased demands and will continue to be the approach over the coming year. Our Career Transitions Service has been enhanced on this basis – moving from recruitment to more direct resourcing activity.

There will also be significant policy and industrial relations pressures as the implications of new legislation and new ways of working roll out in the coming years and further reductions in HR numbers will need to be phased to enable sufficient support to

Annex 3f

the organisation in delivering the business strategy. Again we will look to flex numbers between (and across) the central team and OCS to meet these demands

CA7

### Impact of the proposal on service users and communities:

There is a potential risk of failure to comply with legislation, industrial action and referrals to Employment Tribunal's may increase.

### Impact of the proposal on other council services:

Demands on HR staff are increasing so our ability to respond will be stretched over the short to medium term.

### Capital implications of proposed change:

There are none

# Annex 3f

### Law & Governance Services

2011/12 Gross Budget	£6.735m
2011/12 FTE	95 FTEs (reduced from 107 FTEs in 2010/11)

Year on Year changes as per 2011/12 – 2015/16 MTFP	2012/13	2013/14	2014/15	Total
	£m	£m	£m	£m
Previously Agreed Pressures and Funding	0.131	0.056	0.056	0.243

### Variations to MTFP Savings

Year on Year	2012/13	2013/14	2014/15	Total
	£m	£m		
Previously Agreed Savings	-0.064	-0.084	-0.011	-0.159
Variations to 2011/12 MTFP				
Savings				
Revised Savings	-0.064	-0.084	-0.011	-0.159

### **Current Service Activity:**

### **Member Issues**

Providing full committee and administrative support, clerking, minuting and governance advice to Council, Cabinet and relevant committee meetings. Support to Councillors and Co-Opted Members, including development and training, register of interests, allowances etc. Full electoral support for the Returning Officer.

### Legal Issues

Provision of comprehensive legal advice, representation and assistance to the Council and all Directorates on all legal matters affecting the Council. The main legal teams are Child Protection; Property; General Litigation; Contracts & Environment. In addition proper administration of all education admission and exclusion appeals.

Page 10 of 18

### **Registration & Coroners**

Provision of full registration service for all births, deaths, marriages and civil partnerships within Oxfordshire. Investigations into deaths appearing to be due to violence or unnatural or sudden and of unknown cause or occurring in legal custody (including all military repatriations).

### Governance

Ensuring the Council's compliance with all public law requirements, including Freedom of information and liaising with the Local Government Ombudsman in relation to complaints.

### Statutory minimum

Almost all of the functions and activities undertaken by Law & Governance specifically relate to key statutory requirements, including:

All legislation relating to children, education, social care, property, contracts and the environment Local Government Acts 1972, 1974 (as amended) and 2000 and the Data Protection Act 1998 Freedom of Information Act 2000 Coroner's Act 1986 and Coroner's and Justice Act 2009

Marriage Act 1949 Marriage and Civil Partnership (Approved Premises) Regulations 2005 Nationality, Immigration and Asylum Act 2002 Representation of the People Acts 1983 and 2000 Local Government & Housing Act 1989 and the Registration Services Act 1953

### **Democratic Services**

The reorganisation of Committee Services with the transfer of support for scrutiny to the Policy Unit has been successfully completed with significant savings being made. This has reduced staffing from 16 to 12. The Political Assistants posts have been deleted from the establishment. The Local Government Boundary Commission are presently consulting on a reduction in the overall numbers of Councillors from 74 to 63 with an estimated saving of £0.068m.

Legal Services is a trading unit. Directorates receive a budget for the purchase of Legal Services and pay for work that they commission. The FOI & complaints team have been reduced from 4 to 2.

### **Registration and Coroners**

The savings delivered in 2010/11 (£0.044m) were achieved by the reduction of registrar's hours, closure of Wantage Office, reduced cover for sickness and other absence, deleted Saturday enhancement payments and increased income levels. The merger of the management of the Coroners Service with the Registration Service has realised further planned savings.

### Legal Services

Reduced use of Counsel has been difficult to achieve during a period of increased reliance on specialist legal advice on key cases for the Council including Cogges Link, Ardley Incinerator and a number of major Child Care proceedings. Similarly the capacity to take on new external work has been limited in light of demand for advice on delivery on the Council's budget strategy, Overall savings for the Service have been achieved whilst at the same time providing an essential service to other Directorates in effecting major change to service provision and staffing.

The future service proposal to reduce costs further are as follows:

- increase revenue by undertaking legal work for District and City Councils via the legal hub.
- Increase revenue by undertaking legal work for other public bodies (including Academies)
- increase charges for s106 developer work
- increase income from services provided by the Registration Service
- renegotiation with the John Radcliffe Hospital on mortuary costs
- reduce spend on external legal support (including Counsel)
- reduction in the members support budget due to reduced numbers

### Impact of the proposal on service users and communities

Democratic Services – service reorganisation and the transfer of the scrutiny function has not resulted in reduction of service performance though there is an issue on service resilience. The deletion of the Political Assistant posts has had some impact on the quality and availability of support to members and political groups generally both in terms of policy research, advice, co-ordination of business and administrative support.

Reduction in the number of members will increase work loads of members both within their communities and their Council work including attendance at meetings.

Page **12** of **18** 

Legal Services - There has been a reduction in support and oversight of the FOI and complaints systems but this has not led to unacceptable delay and continues to be supervised by the Monitoring Officer. Sufficient support has remained within the team to ensure appropriate advice and monitoring of compliance is available and maintained.

Registration - reduction in registration provision means clients having to travel further but the service availability remains good.

#### Impact of the proposal on other council services

Democratic Services - the transfer of the Scrutiny function has been absorbed within the Policy Team. FOI – service directorates now undertake the direct liaison and responding to requesters with the FOI and Complaints Team simply providing advice and support. The complaints policy itself has been reviewed to reduce burden on managers but at the same time still ensuring complaints are properly considered. The Monitoring Officer retains liaison responsibility with the Local Government Ombudsman. The reduced FOI Team still provide a weekly update of requests so that senior managers are informed of current requests.

Registration and Coroners – none, save that the Coalition Government are currently considering a proposal to require Local Authorities to appoint Medical Examiners to examine all causes of death that have occurred within the County. The precise terms, remit and cost of this are not fully known.

Capital implications of proposed change There are none.

Page 13 of 18

Annex 3f

CA7

# Annex 3f

### **Strategy and Communications**

2011/12 Gross Budget	£2.996m
2011/12 FTE	39 FTEs (reduced from 55 FTEs in 2010/11)

Year on Year changes as per 2011/12 – 2015/16 MTFP	2012/13	2013/14	2014/15	Total
	£m	£m	£m	£m
Previously Agreed Pressures and Funding	0.200			0.200

### Variations to MTFP Savings

Year on Year	2012/13 £m	2013/14 £m	2014/15	Total
Previously Agreed Savings	-0.040			-0.040
Variations to 2011/12 MTFP Savings	-0.373			-0.373
Revised Savings	-0.333			-0.333

### Progress against Commitments in 2010/11 Business Strategy

### Financial and HR savings

A new management structure is in place bringing together the Corporate Performance and Review Team, Policy Team, Research and Intelligence Team, Oxfordshire Data Observatory, Partnership Working Unit and Marketing and Communications Teams, as well as absorbing the full administration and support to the Scrutiny function. These teams were merged to create a series of policy and communications 'pools' to provide capacity and flexibility to deliver a broad strategy and communications function for the council at lower cost.

The restructure is now complete and has reduced FTEs by 29%. The restructure together with the cessation of the *Oxfordshire* magazine and other smaller changes have delivered the required four year savings of £0.634m.

Page 14 of 18

It is proposed to make £0.100m available on an ongoing basis to support the military in Oxfordshire. This will replace Local Authority Business Growth Incentive (LABGI) grant funding and other one off funding in 2011/12.

The additional cost will be offset by a saving of £0.173m relating to structural changes across the CEO Personal Office and Strategy & Communications.

Funding of £0.300m from 2012/13 was provided in the 2011/12 MTFP to respond to consultations including libraries. This funding is being utilised to reduce the shortfall in savings on libraries.

### Tangible Outcomes

In addition to delivering its core functions and a substantive restructure, so far in 2011/12 the Strategy and Communications Unit has also delivered a number of key corporate projects:

- Established and ran the Big Society Fund
- Devised and drafted the Libraries strategy (and underpinning needs analysis)
- Set up and delivered locality reviews in all 14 localities
- Managed the first Military Covenant in the UK
- Drafted the successful bid for the Local Enterprise Zone

### **Core Service Activities:**

The Strategy and Communication Unit fulfils a role as the 'delivery unit' for the Council. In addition to managing corporate projects and supporting services to deliver change, the unit delivers the following key functions:

- Policy, including policy support to the Cabinet, Leader, Chief Executive and CCMT
- Corporate Service and Resource Planning Process
- Management of the Corporate Business Strategy
- Service Improvement Reviews
- Performance Management
- Voluntary Sector

CA7

# Annex 3f

- Research and Intelligence
- Oxfordshire Data Observatory
- Partnerships and localities, including the Military Community Covenant
- Change Management
- Scrutiny
- Risk Management
- Equalities
- Project Management
- Public Affairs and Media
- Internal Communications
- Consultation and Involvement
- Marketing

### **Statutory minimum**

There are legal obligations in relation to:

- Equality & diversity
- Governance of the Council (scrutiny committees are supported by the Unit)
- Communication (Council tax leaflet, publicising elections, notice of meetings etc.) There is a Code of Practice governing local authority publicity.
- Use of printed materials under Copyright law

#### Pressures

None

### Impact of the proposal on service users and communities:

Internal service users may find that we have less capacity to support their policy development needs and project requirements. However although the restructure has reduced the number of FTEs, the move to a pools of officers means that those staff that remain will work more flexibly across traditional functional boundaries.

### Impact of the proposal on other council services:

We expect to be able to manage the impact of staff reductions on other council services, but we will need to introduce stronger 'clienting' arrangements which more clearly define what support services require and for how long.

Capital implications of proposed change: None

### **Personal Office & Change Fund**

2011/12 Gross Budget	£1.837m
2011/12 FTE	8 FTEs (reduced from 9 FTEs in 2010/11)

Year on Year changes as per 2011/12 – 2015/16 MTFP	2012/13	2013/14	2014/15	Total
	£m	£m	£m	£m
Previously Agreed Pressures and Funding	-0.236			-0.236

### Variations to MTFP Savings

Year on Year	2012/13 £m	2013/14 £m	2014/15	Total
Previously Agreed Savings		-0.019		-0.019
Variations to 2011/12 MTFP				
Savings				
Revised Savings		-0.019		-0.019

**Current Service Activity:** 

- Corporate Leadership (Chief Executive, Assistant Chief Executive and PA/administrative support)
- Corporate subscriptions (Local Government Association etc)
- Change Fund

Annex 3f

- Support for Chairman
- Support for Lord Lieutenant

### Statutory minimum

Head of the Paid Service and Section 151 officer are statutory roles

### Proposals to deliver savings

The savings have been delivered through the reduction of two senior posts totalling £0.165m, and a reduction from 2013/14 of £0.100m for the Change fund. It is proposed to leave the Change Fund in earlier years so that some of it can be used for Community Self Help rather than creating an alternative Corporate Pressure.

CA7

Impact on service users and communities None

Impact on other council services Reduced ability to provide support to the rest of the organisation and to members.

Capital implications None

# Income from Fees and Charges

- 1. The Council adopted its current corporate charging policy in October 2002, following a review by the Best Value Committee. The Policy was designed to ensure that:
  - Charges are levied on a clear and consistent basis across the Council's services;
  - The level of charges is both consistent and fair, and takes proper account of the ability of customers to afford the service; and
  - Charges are imposed and implemented in line with the law, and with the Council's agreed priorities and objectives.
- 2. Under the Council's Policy, the Council will:
  - Make charges wherever it is lawful to do so;
  - Set charges to recover the full cost of the service wherever it has discretion over the level of charges, except where the service provides a social benefit, is of a commercial nature (where charges should be set to maximise income), or where the charge is designed to achieve a particular outcome; and
  - Offer concessions on a fair and consistent basis for the services providing a social benefit, or where the charge is set to achieve a particular outcome.
- 3. The proposed and current charges are set out in detail in Annex 4(b). Changes are shown by grey shading. The table below outlines the expected level of income in 2012/13 from fees and charges by service. 2012/13 income is compared to the equivalent levels of income in 2011/12.
- 4. It should be noted that the change in level of income arises from a combination of increases in the volume of payments made, additional income from new charges as well as increases in the charges themselves.

Annex 4a

CAT		AIIIIEX 4a		
Director	Service	2011/12 £000	2012/13 £000	Change £000
CE&F	1. Children, Education and Families	2,876	2,847	-29
	2. Music service	1,207	1,225	18
	3. Library service	729	658	-71
	4. Heritage services	25	29	4
SCS	5. Adult social care (see note below)	23,854	22,418	-1,436
	6. Fire & Rescue	16	12	-4
	7. Trading Standards	103	97	-6
	8. Gypsy & Traveller service	451	465	14
	9. Highways & Transport	6,785	6,914	129
	10. Sustainable development	299	272	-27
E&E	11. Property Asset Management & Directors office	483	490	7
	12. Adult learning	769	720	-49
	13. Customer services	246	209	-37
CEO	14. Registration	1,212	1,235	23
	15. Chief Executive's	141	261	120
	TOTAL (see note below)	39,196	37,852	-1,344

CA7

- 5. The reduction in income for Adult social care is misleading. Income which was included in 2011/12 has been reclassified as income to the Independent living fund in 2012/13. The Independent living fund is not included in this review. Similarly, the total also gives a misleading impression.
- 6. Comments on the individual services are as follows:
  - 1. **Children, Education & Families** The charges at Hill End have been reviewed and a new charging structure is proposed. Charges for home to school and college transport remain the same.
  - Music service Charges have generally been increased. Charges for group tuition have been reviewed and in some cases increases are introduced in two steps.
  - 3. **Libraries** Libraries have a very wide range of fees and charges. Also a complex set of concessions which are set out in Annex 4(c)
  - Heritage services Various new charges are proposed. These seem likely to lead to relatively small increases in income which are difficult to estimate at this stage. Existing charges for digital images have been reduced as technology has made the work easier. A range of new charges are introduced.
  - Adult social care As noted above, Income under the heading 'OCC Contribution to Learning Disabilities Pool' (at the end of the Adult social care section) has been reclassified in 2012/13. This income is now counted as income to the Independent living fund.

Three charges for services provided to clients who do not meet the Fair Access to Care criteria of "Critical / Substantial" are subject to consultation before Cabinet approval is requested:

- Day care for Older people (current charge £10 per day)
- Transport to Day Centres
- Laundry service
- 6. **Fire & Rescue** There have been various small increases, keeping the resulting charges to whole pounds.
- 7. **Trading Standards** Some fees (on the first and second page) are based on national guidance (Note 1) or set by statute (Note 2). These have not been set yet so no increase is shown at this stage.
- 8. **Gypsy & Traveller Service** One site was undergoing refurbishment in 2011/12, so fees were reduced. They can be increased to the rate charged at other sites for 2012/13.
- 9. **Highways & Transport** Proposed charges for long stay parking at Thornhill and Water Eaton park and ride sites will be considered by Cabinet in March following a period of consultation.
- 10. **Sustainable Development** Increases are planned for the charges made by Countryside Services.
- 11. **Property Asset Management & Director's Office** No increases are planned. 'Food with Thought' propose to reduce the cost of a school meal to reflect the forecast surplus in 2011/12.
- 12. Adult learning No increases are planned.
- 13. **Oxfordshire Customer Services** A reduction in income from Fire prevention training is anticipated.
- 14. **Registration Services** Most fees have been increased. Certificate fees at the foot of the second page are set by Statute and no increase has been notified.
- 15. Chief Executive's Office Charges for education appeals for Academies are being formalised, replacing existing contract by contract arrangements.

This page is intentionally left blank

#### 1. CHILDREN, EDUCATION & FAMILIES - CEF - Review of Charges 2012/13

		Legal			2011	/12	201	0/13			Expected	Expected	Income	
Ref.	Service Area	position on charging	Charging Objectives of Service	Type of charge	Effective Date	Rate	Effective Date	Proposed Rate	% increase in fees or charges	Additional information	Income 2011/12 Total £000	Income 2012/13 Total £000	rising above 2.00% inflation to meet pressures	VAT Class s
CEF1	Education & Early Intervention													
CEF1-2	Additional & Special Educational Needs													
CEF1-21	Special Educational Needs Recoupment	SA	Recoup costs of other	1	N/A	N/A	N/A	N/A	N/A	Charges vary depending on	568	575	-4	4 NB
			authorities' children educated in Oxfordshire	Adjustments With Other LEA's						the level of				
CEF1-21	Autism Recoupment	SA	Schools		N/A	N/A	N/A	N/A	N/A	service provided	389	309	-88	8 NB
	Sub-Total Education & Early Intervention										957	884	-92	2
CEF1-4	Education													
CEF1-41	Educational Transformation & Effectiveness													
	Residential Centres (Outdoor Education Centres)	D	To control provision	Residential Centres (per pupil week)	01/09/2011	£268.25	01/09/2012	£283.25	5.6%		1,451	1,492	12	2 NB
	(,		To control provision	Hill End (per night)										
				O.C.C. Schools/Groups										
Page				Any building per night or per day (group of less than 20, 50% discount)	01/04/2011	£200.00					151	154	C	0 NB
ЭС				Any day visit , max group of 30	01/04/2011	£150.00				Charges				NB
)e				Additional child with day visit (up to 5 max)	01/04/2011	£5.00				removed				NB
N				Staff Rooms/Chalets per night	01/04/2011	£20.00								NB
247				O.C.C. Schools/Groups										
				Any Kitchen (per day) Group Size 0-20			01/01/2012							NB
				Any Kitchen (per day) Group Size 21-40			01/01/2012	£132.00 £165.00						NB NB
				Any Kitchen (per day) Group Size 41-60			01/01/2012	£105.00						NB
				Any Dormitory (per night) Group Size 0-20			01/01/2012	£110.00						NB
				Any Dormitory (per night) Group Size 21-40			01/01/2012	£187.00						NB
				Any Dormitory (per night) Group Size 41-60			01/01/2012	£220.00						NB
				Staff Bedroom (per night)			01/01/2012	£25.00						NB
				Camping (per tent per night, kitchen not included)			01/01/2012	£11.00						NB
				Day Guest (per person with residential)			01/01/2012	£6.00						NB
				Blue Dragon - Meeting Room Half Day			01/01/2012	£55.00						NB
				Blue Dragon - Meeting Room Full Day			01/01/2012	£99.00						NB
				Green Dragon - Meeting Room Half Day			01/01/2012	£33.00						NB
				Green Dragon - Meeting Room Full Day Cookhouse and Barn - Meeting Room Half Day			01/01/2012	£66.00 £44.00						NB NB
				Cookhouse and Barn - Meeting Room Full Day			01/01/2012	£77.00						NB
				Led Sessions (max 35 people) - Half Day			01/01/2012	£82.50						NB
				Led Sessions (max 35 people) - Tail Day Led Sessions (max 35 people) - Full Day			01/01/2012	£168.00						NB
				Site Only Visit			01/01/2012	£100.00						NB

#### 1. CHILDREN, EDUCATION & FAMILIES - CEF - Review of Charges 2012/13

	[	Legal			2011	/12	201	0/12			Expected	Expected	Income	
Ref.	Service Area	position	Charging		2011	/12	201	2/13	% increase	Additional	Income	Income	rising above	VAT
		on	Objectives	Type of charge	Effective	Rate	Effective	Proposed	in fees	information	2011/12	2012/13	-	Class
		charging	of Service	Type of onalge	Date	nute	Date	Rate	or charges	internation	Total	Total	inflation to	01000
		charging	Of Dervice		Date		Date	Nate	or charges		£000	£000	meet pressures	
											2000	2000	meet pressures	
				Commercial										
				Any Kitchen (per day) Group Size 0-20			01/01/2012	£110.00						SR
							01/01/2012	£165.00						SR
				Any Kitchen (per day) Group Size 21-40 Any Kitchen (per day) Group Size 41-60			01/01/2012	£105.00 £198.00						SR
				Any Ritchell (per day) Group Size 41-60			01/01/2012	£190.00						SK
				Any Dormitory (per night) Group Size 0-20			01/01/2012	£132.00						SR
				Any Dormitory (per night) Group Size 21-40			01/01/2012	£220.00						SR
				Any Dormitory (per night) Group Size 41-60			01/01/2012	£253.00						SR
							01/01/2012	2200.00						0.11
				Staff Bedroom (per night)			01/01/2012	£25.00						SR
				Camping (per tent per night, kitchen not included)			01/01/2012	£11.00						SR
				Day Guest (per person with residential)			01/01/2012	£6.00						SR
				Whole Site - All Buildings - (Friday - Sunday)			01/01/2012	£3,300.00						SR
				Whole Site - All Buildings - (per 24 hours from 10.00am)			01/01/2012	£1,650.00						SR
				Dive Deserver, Masting Deserve Half Devi			04/04/2042	£55.00						SR
Page				Blue Dragon - Meeting Room Half Day Blue Dragon - Meeting Room Full Day			01/01/2012	£99.00						SR
<u></u>				Green Dragon - Meeting Room Full Day			01/01/2012	£99.00 £33.00						SR
ЭС							01/01/2012	£66.00						SR
				Green Dragon - Meeting Room Full Day			01/01/2012	£44.00						SR
$\mathbf{N}$				Cookhouse and Barn - Meeting Room Half Day			01/01/2012	£44.00 £77.00						SR
248				Cookhouse and Barn - Meeting Room Full Day			01/01/2012	£77.00						SK
$\infty$				Led Sessions (max 35 people) - Half Day			01/01/2012	£82.50						SR
				Led Sessions (max 35 people) - Full Day			01/01/2012	£168.00						SR
				Site Only Visit			01/01/2012	£100.00						SR
	Sub-Total Education										1,602	1,646	12	
											.,	.,		
	Quality & Compliance													
CEF3	Home To School & College Transport	D		Contributions To School										
				Transport (Per Term i.e. 3 per year)										
				Assisted Travel Charge (return)	01/09/2011	£80.00	01/09/2012	£80.00	0.0%		317	317	-6	ZR
				Out of Catchment (return)	01/09/2011	£149.00	01/09/2012	£149.00	0.0%					ZR
				In Catchment (Return)	01/09/2011	No charge	01/09/2012	No charge						ZR
				Post 16 In catchment (return)	01/09/2011	£80.00	01/09/2012	£80.00	0.0%					ZR
				Post 16 out of catchment (return)	01/09/2011	£149.00	01/09/2012	£149.00	0.0%					ZR
	Sub-Total Quality & Compliance										317	317	-6	
	Sub-Total Children Education & Families	1	1							1	2,876	2,847	-87	

#### Legal Position on charging

SP Statutory Prohibited

SA Statutory Arrangements

D Discretionary (LG Act 2003)

#### VAT Class

SR/EX Standard Rate (20% 4 Jan 2011) / Charge stated excludes VAT

ZR Zero Rated

NB Non Business

EX Exempt

### 2. MUSIC SERVICE - Review of Charges 2012/13

[		Legal				2011/12	2	012/13			Expected	Expected	Income	VAT
Ref.	Service Area	position	Charging						% increase	Reason	Income	Income	rising above	Class
		on	Objectives	Type of charge	Effective	Rate	Effective	Proposed	in fees	for	2011/12	2012/13	2.00%	0.000
		charging	of Service	Type of onlarge	Date	Hute	Date	Rate	& charges	change	Total	Total	inflation to	
		onarging			Dute		Dute	Huite	a onarges	onunge	£000	£000	meet pressures	
CEF1	CHILDREN, EDUCATION & FAMILIES										2000	2000	moor proceeded	
	Music Service	D	Fees charged for	Music Tuition										
			music tuition,	OYMA Full membership no lessons	01/04/2011	£72.78	01/04/2012	£76.50	5.1%		26	27	(	D EX
			instruments hire	OYMA full membership OCMS lessons	01/09/2011	£47.10		£49.45						EX
			and for YMA membership.	OYMA full membership OCMS lessons - CMS	01/09/2011	£57.48	01/04/2012	£60.33	5.0%					EX
			membersnip.	OYMA single activity - no lessons	01/04/2011	£44.85	01/04/2012	£47.10	5.0%		10	11	1	1 EX
				OYMA single activity - OCMS lessons	01/09/2011		01/04/2012	£33.45						EX
				Individual Tuition										EX
				30 Minutes	01/04/2011	£213.90	01/04/2012	£225.00	5.2%		48	50	1	1 EX
				20 minutes	01/04/2011	£142.68	01/04/2012	£150.00	5.1%		201	211	6	6 EX
														EX
				Group Tuition										EX
				Group of 2	01/04/2011	£106.92	01/04/2012	£112.50	5.2%		199	87	-35	5 EX
				Group of 2 (20 minutes, New rate from 1			01/09/2012	£75.00				81		
				September 2012) Group of 3	01/04/2011	£84.36	01/04/2012	£88.57	5.0%		167	73	-10	) EX
				Group of 3 (further increase from 1	01/04/2011		01/09/2012	£75.00	-11.1%		107	87	-10	
				September 2012)	01/04/2011	204.30	01/09/2012	275.00	-11.176			07		
				Group of 4-6	01/04/2011	£64.59	01/04/2012	£67.83	5.0%		215	94	21	1 EX
-				Group of 4-6 (further increase from 1 September 2012)	01/04/2011	£64.59	01/09/2012	£75.00	16.1%			146		
- ov				Group of 7 -9	01/04/2011	£45.45	01/04/2012	£48.00	5.6%		25	26	1	1 EX
G.				Group of 10 - 19	01/04/2011	£33.24	01/04/2012	£35.10	5.6%		4	4	(	D EX
Page				Group of 20 or more	01/04/2011	£20.70	01/04/2012	£21.75	5.1%					EX
N				BEGRATS	01/04/2011	£64.59	01/04/2012	£67.83	5.0%		93	98	3	EX 3 EX
4				Play On	01/04/2011	£45.45	01/04/2012	£48.00	5.6%		37	39	1	1 EX
.49				Endangered species	01/04/2011	£79.00	01/04/2012	£82.95	5.0%		22	23	1	1 EX
							01/04/2012							EX
				Hire of Instruments	01/04/2011	£12.87	01/04/2012	£13.53	5.1%		17	18	1	1 EX
				Hire of Instruments	01/04/2011	£25.71	01/04/2012	£26.99	5.0%		49	51	1	1 EX
				Oxfordshire schools orchestra	01/04/2011	Various £500 - £550	01/04/2012	various up to 600	Various					EX
				Oxfordshire schools senior orchestra	01/04/2011	Various £565-£670	01/04/2012	various up to750	Various					EX
				Oxfordshire County Youth orchestra	01/04/2011	Various £565-£670	01/04/2012	various up to 750	Various					EX
				Oxfordshire Youth Music Theatre	01/09/2011	£224.78	01/04/2012	actual cost	Various					EX
				non residential courses (daily rate)	01/04/2011	Various £15 - £21	01/04/2012	various up to 25						EX
				non residential courses (1/2 day rate)	01/04/2011	Various £10-£21	01/04/2012	various up to 25	Various					EX
				Total of Tuitiion above							1,113	1126	-9	)
				Adults	01/04/2011	£93.42	01/04/2012	£98.10	5.0%		10	11	1	1 EX
				Curriculum (per hour)	01/04/2011	£52.00	01/09/2012	£54.60	5.0%		84	88	2	2 EX
	Sub-Total Music Service										1,207	1225	-6	
	Sub-Total Children, Education & Families	6									2,876	2847	-87	
TOTAL C	HILDREN, EDUCATION & FAMILIES										4,083	4072	-93	1

Legal F	osition on charging	Notes	VAT Class	i
SP	Statutory Prohibited	Concessions: Children eligible for free school meals, free. Except for instrument hire.	SR	Standard Rate (20% 4 Jan 2011)
SA	Statutory Arrangements	Adults, as per adult education.	ZR	Zero Rated
D	Discretionary (LG Act 2003)	Hire of Instruments by Orchestra - now a range of charges depending on instrument max fee shown above.	NB	Non Business
		Rates are set to be divisible by 3 to facilitate direct debit payments per term.	EX	Exempt

r		Legal		1	r	r	2011/12			2012/13				Expected	Expected	Income	VAT
Ref.	Service Area	position on charging	Charging Objectives of Service	Type of charge	Note	Effective Date	Rate	Maximum Charge	Effective Date	Proposed Rate	Maximum Charge	% increase in fees & charges	Reasons for Change	Income 2011/12 Total £000	Income 2012/13 Total £000	rising above 2.00% inflation to meet pressures	Class
SCS4 SCS4-1	COMMUNITY SERVICES Library Service	D	To recover costs but remain competitive.	PHOTOCOPYING a) self-service photocopying - per A4 copy - per A3 copy b) by staff on self-serve copier - per A4 copy - per A3 copy - fragile items A4/A3 c) minimum charge for postal requests for copies	A	01/04/1991 01/04/1991 01/04/1995 01/04/1995 01/04/1998 01/04/2007	£0.10 £0.20 £0.25 £0.50 £1.00 £3.40		01/04/1991 01/04/1991 01/04/1995 01/04/1995 01/04/1998 01/04/2007	£0.20 £0.25 £0.50 £1.00		0.0% 0.0% 0.0% 0.0% 0.0%		31	29	-3	SR SR SR SR SR SR SR
		D	To recover costs but remain competitive.	MICROFORM COPYING a) self service copying b) copying by staff		01/04/1997 01/04/1998	£0.50 £1.00		01/04/1997 01/04/1998			0.0% 0.0%		0	0	0	SR SR
	Dane Stu	D	An incentive for the earlier return of borrowed items.	LIBRARY OVERDUE CHARGES a) Static Libraries - Adults - per day library open during first week (daily rate) - maximum per item - Children - per day library open during first week - maximum per item - Children in public care	в	01/04/2011 01/04/2011 01/04/2007 01/04/2007 01/04/2003	£0.20 £9.20 £0.05 £2.30 Exempt		01/04/2011 01/04/2011 01/04/2007 01/04/2007 01/04/2003	£9.20 £0.05 £2.30		0.0% 0.0% 0.0%		238	178	-65	NB NB NB
		D	An incentive for readers to remember their tickets.	REPLACEMENT OF LIBRARY TICKETS - computer system (per ticket)		01/04/2007	£1.50		01/04/2007	£1.50		0.0%		2	2	0	NB
		D	To cover small element of costs incurred and act as an incentive to collect items when available.	LIBRARY RESERVATION FEES a) Book / Audio Books Reservations: - Standard charge - Concessionary rate - Under 18s (Incl children in public care) b) Items supplied from outside Oxfordshire : - Standard charge - Concessionary rate c) Audio Visual Reservations (excluding Audio Books): - Standard charge - Concessionary rate	C D E	01/04/2011 01/04/2011 01/04/2005 01/04/2006 01/04/2006 01/04/2011 01/04/2011	£0.95 £0.45 Exempt £3.00 £1.50 £0.95 £0.95		01/04/2012 01/04/2012 01/04/2005 01/04/2012 01/04/2012 01/04/2012 01/04/2012	£0.50 Exempt £4.00 £2.00 £1.00			Comparable to neighbouring authorities	65	70	4	NB NB NB NB NB

		Legal			1		2011/12			2012/13				Expected	Expected	Income	VAT
Ref.	Service Area	position	Charging									% increase	Reasons for	Income	Income	rising above	Class
		on	Objectives	Type of charge	Note	Effective	Rate	Maximum	Effective	Proposed	Maximum	in fees	Change	2011/12	2012/13	2.00%	0.000
			-	Type of charge	Note		Nate			-			Change				
		charging	of Service			Date		Charge	Date	Rate	Charge	& charges		Total £000	Total £000	inflation to	
8084.4	Library Service (cont'd)													2000	2000	meet pressures	-
3034-1	Library Service (cont u)	D	To purchase new	AUDIO VISUAL HIRE CHARGES	F									11	7	-4	
		D	items and maximise	a) Books on Cassette	F										,	· · ·	
			income for the	(per 3 weeks / mobiles 4 weeks):													
			Service as a whole.	- Band 1	F	01/04/2009	£0.50		01/04/2009	£0.50		0.0%					NB
				- Band 2	F	01/04/2004	£0.75		01/04/2004	£0.75		0.0%					NB
				- Band 3	F	01/04/2005	£1.50		01/04/2005			0.0%					NB
				- Children in public care		01/04/2003	Exempt		01/04/2003			0.070					ND
				b) Video Cassettes (per wk / Mobile Visit)	F	01/04/2000	Exempt		01/04/2000	Exempt				0	0	0	
				- Band 1		01/04/2006	£1.25		01/04/2006	£1.25		0.0%		0	U	0	NB
				- Band 2		01/04/2006	£2.50		01/04/2006	£2.50		0.0%					NB
				- Band 3		01/04/2006	£3.50		01/04/2006			0.0%					NB
				c) DVDs (Per Week / Mobile visit)	F	01/04/2000	20.00		01/04/2000	20.00		0.070		250	243	-12	
				- Band 1	'	01/04/2006	£1.25		01/04/2006	£1.25		0.0%		250	243	-12	NB
				- Band 2		01/04/2006	£1.25 £2.50		01/04/2006	£1.25 £2.50		0.0%					NB
				- Band 2		01/04/2006	£2.50 £3.50		01/04/2006	£2.50 £3.50		0.0%					NB
				d) DVDs Late return Charges (Per day Static Library)	F	01/04/2006	13.30		01/04/2000	£3.50		0.0%					IND
				- Band 1	Г	01/01/2009	£0.20	£3.75	01/01/2009	£0.20	£3.75	0.0%		-			NB
				- Band 2			£0.20 £0.40	£3.75 £7.50			£3.75 £7.50						NB
_				- Band 3		01/01/2009			01/01/2009	£0.40		0.0%					NB
	U				F	01/01/2009	£0.50	£10.50	01/01/2009	£0.50	£10.50	0.0%					NB
ם	Þ			e) DVDs Late return Charges (Per day Mobile Library) - Band 1	Г	01/01/2000	CO 40	CO 75	04/04/2000	00.40	00.75	0.0%		-			ND
- aye	₽					01/01/2009	£0.10	£3.75	01/01/2009	£0.10	£3.75						NB
G	Þ			- Band 2 - Band 3		01/01/2009	£0.20	£7.50	01/01/2009	£0.20 £0.25	£7.50	0.0%					NB NB
					F	01/01/2009	£0.25	£10.50	01/01/2009	£0.25	£10.50	0.0%		24	10	0	INB
	о л			f) Music CD's (per Week / Mobile visit)	F	04/04/4000	04.00		04/04/4000	04.00		0.000		21	19	-2	
	Ľ.			- Band 1 - Band 2		01/04/1998	£1.00		01/04/1998	£1.00		0.0%					NB
_						01/04/1998	£1.50		01/04/1998	£1.50		0.0%					NB
				- Band 3		01/04/1998	£2.00		01/04/1998	£2.00		0.0%					NB
				- Taster loans (to try CDs on site)	F	01/04/2004	£0.25		01/04/2004	£0.25		0.0%					NB
				g) Music CDs Late return Charges (Per day Static Library)	F									-			
				- Band 1		01/01/2009	£0.15	£3.00	01/01/2009	£0.15	£3.00	0.0%					NB
				- Band 2		01/01/2009	£0.20	£4.50	01/01/2009	£0.20	£4.50	0.0%					NB
				- Band 3		01/01/2009	£0.30	£6.00	01/01/2009	£0.30	£6.00	0.0%					NB
				h) Music CDs Late return Charges (Per day Mobile	F									-			
				Library)													
				- Band 1		01/01/2009	£0.07	£3.00	01/01/2009	£0.07	£3.00	0.0%					NB
				- Band 2		01/01/2009	£0.10	£4.50	01/01/2009	£0.10	£4.50	0.0%					NB
				- Band 3		01/01/2009	£0.15	£6.00	01/01/2009	£0.15	£6.00	0.0%					NB
			1	i) Books on CD (3 wooks / Mabile 4 Maska):										0.7	05	-3	
				i) Books on CD (3 weeks / Mobile 4 Weeks):		01/01/2000	CO 50		01/01/2000	0.50		0.09/		37	35	-3	
				- Band 1 - Band 2		01/01/2009	£0.50		01/01/2009	£0.50		0.0%					NB NB
						01/04/2004	£0.75		01/04/2004	£0.75		0.0%					NB NB
				- Band 3 Children in public core		01/04/2004	£1.50		01/04/2004	£1.50		0.0%					INB
		1		- Children in public care	F	01/04/2003	Exempt		01/04/2003	Exempt							
		1		j) Audio Books & Language Packs Late Return Charges (Per day Static Library)										-			
		1		- Band 1		01/01/2009	£0.02	£1.50	01/01/2009	£0.02	£1.50	0.0%					NB
				- Band 2		01/01/2009	£0.04	£2.25	01/01/2009	£0.04	£2.25	0.0%					NB
				- Band 3	1	01/01/2009	£0.08	£4.50	01/01/2009	£0.08	£4.50	0.0%					NB

		Legal			2011/12				2012/13				Expected	Expected	Income	VAT	
Ref.	Service Area	position	Charging		1	├	2011/12			2012/15		% increase	Reasons for	Income	Income	rising above	Class
itei.	Service Area	-	Objectives	Type of charge	Note	Effective	Rate	Maximum	Effective	Drepeed	Maximum	in fees	Change	2011/12	2012/13	2.00%	01033
		on		Type of charge	Note	Date	Nate			Proposed Rate			Change	Total	Total	inflation to	
		charging	of Service			Date		Charge	Date	Rate	Charge	& charges		£000	1 otai £000	meet pressures	
SCS4-1	Library Service (cont'd)			k) Audio Books & Language Packs Late Return	F									2000	2000	meet pressures	
0004-1	Library dervice (cont d)			Charges (Per day Mobile Library)	· ·									-			
				- Band 1		01/01/2009	£0.02	£1.50	01/01/2009	£0.02		0.0%					NB
				- Band 2		01/01/2009	£0.03	£2.25	01/01/2009	£0.03	£2.25	0.0%					NB
				- Band 3		01/01/2009	£0.06	£4.50	01/01/2009	£0.06	£4.50	0.0%					NB
				I) CD-ROM (per Week / Mobile visit)	F									0	0	(	0
				- Band 1		01/04/2001	£1.00		01/04/2001	£1.00		0.0%					NB
				- Band 2		01/04/2001	£1.50		01/04/2001	£1.50		0.0%					NB
				- Band 3		01/04/2001	£2.00		01/04/2001	£2.00		0.0%					NB
				- Band 4		01/04/2001	£3.00		01/04/2001	£3.00		0.0%					NB
				m) Language Packs	F									3	3	(	0
				(per 3 weeks/ mobiles 4 weeks)													
				- Band 1		01/01/2009	£0.75		01/01/2009	£0.75		0.0%					NB
				- Band 2	_	01/04/1999	£1.50		01/04/1999	£1.50		0.0%					NB
				n) PlayStation Charges (per wk / mobiles 2 wks)	F									0	0	0	0
				- Band 1		01/04/2005	£2.00		01/04/2005	£2.00		0.0%					NB
				- Band 2		01/04/2005	£3.00		01/04/2005	£3.00		0.0%					NB
-	Daue 222																-
2	ψ	D	To self finance the service.	VOCAL & ORCHESTRAL SETS										15	13	-2	2
(C	₽		361 106.	a) Booking Fee per 6 month loan													
(	Þ			- Vocal Scores per set of 10		04/04/2004	CO 50		04/04/2004	00.50		0.0%					
r				- per score with performance		01/04/2004	£0.50		01/04/2004	£0.50		0.0%					NB
	R .			time of 10 minutes or less - per score with performance		01/04/2004	£1.00		01/04/2004	£1.00		0.0%					NB
	<b>1</b> .			time of more than 10 minutes		01/04/2004	£1.00		01/04/2004	£1.00		0.0%					IND
•	P			- Orchestral Sets													
				- per set for works with		01/04/2004	£10.00		01/04/2012	£12.00		20.0%					NB
				performance time of 10 minutes or less		01/04/2004	210.00		01/04/2012	212.00		20.070					ND
				- per set for works with		01/04/2004	£20.00		01/04/2012	£24.00		20.0%					NB
				performance time of more than 10 minutes		01/04/2004	220.00		01/04/2012	224.00		20.070					ne.
				b) Overdue charge (irrespective		01/04/2004	£10.00		01/04/2004	£10.00		0.0%					NB
				of original booking fee)		0 110 11200 1	210.00		0 110 11200 1	210100		0.070					
				- per week or part week,													
				per loan, vocal or orchestral													
				c) Renewal fee per set for vocal		01/04/2004	£10.00		01/04/2004	£10.00		0.0%					NB
				or orchestral													
		D	To recover costs.	CD ROM / INTERNET SEARCHES										0	0	(	0
				a) Searches:													
				Searches (staff mediated services):		01/04/2006	Various										SR
				- Mailing list per company record					01/04/2012	£0.10							
				- Company report: executive/peer report per co.	1				01/04/2012	£1.50							
				- Company report: standard report per co.					01/04/2012	£2.50							
				- Company report: full report per co.	1				01/04/2012	£3.50							
				- Admin charge if invoice requested					01/04/2012	£5.00							
				- Research fees:	1												
				- Searches lasting 0-30mins	1				01/04/2012	£0.00							
				- Searches lasting 31-60 mins	1				01/04/2012	£13.50							
				- Searches lasting 31-90 mins	1				01/04/2012	£27.00							
	1	1	1	- Searches lasting 31-120 mins	1	1			01/04/2012	£40.50				1		1	1

		Legal					2011/12			2012/13				Expected	Expected	Income	VAT
Ref.	Service Area	position	Charging									% increase	Reasons for	Income	Income	rising above	Clas
		on	Objectives	Type of charge	Note	Effective	Rate	Maximum	Effective	Proposed	Maximum	in fees	Change	2011/12	2012/13	2.00%	
		charging	of Service			Date		Charge	Date	Rate	Charge	& charges	Ū.	Total	Total	inflation to	
								Ū				Ŭ		£000	£000	meet pressures	
				- printing (per page of text)		01/04/2006	£0.20		01/04/2006	£0.20		0.0%				· ·	SR
				- printing (digital mapping)		01/04/2000	£0.50		01/04/2000	£0.50		0.0%					SR
				- download to disk (floppy)		01/04/2006	£0.50		01/04/2006	£0.50		0.0%					SR
				- download to disk (CD)		01/04/2006	£1.00		01/04/2006	£1.00		0.0%					SR
		D		INTERNET SERVICE										53	56	:	2 SF
				A4 Colour and B&W prints		01/04/2009	£0.20		01/04/2009	£0.20		0.0%					
				A4 Colour and B&W prints (Double sided)		01/04/2009	£0.30		01/04/2009	£0.30		0.0%	To cover printing				
				A3 Colour and B&W prints		01/04/2009	£0.40		01/04/2009	£0.40		0.0%	costs				
				A3 Colour and B&W prints (Double sided)		01/04/2009	£0.60		01/04/2009	£0.60		0.0%					
				Sales of diskettes, discs, memory sticks		01/04/2009			01/04/2009	Various			Fees set at officers discretion				
SCS4-1	Library Service (cont'd)																-
-	Ð	D	To recover Costs	FAX TRANSMISSIONS (by staff) Handling charge		01/04/2009	£3.50		01/04/2009	£3.50		0.0%	Fees set at officers discretion reflecting market forces	3	3	(	0 SR
	Bub-Total Library Service													729	658	-80	ô
	Ď	•	÷		•						•			VAT Class			
	ა													SR	Standard Pate (	20% 4 Jan 2011)	-
, Ç	Bousebound readers and peop	lo with dischil	ition are exempt from	those charges										ZR	Zero Rated	2070 4 Jan 2011)	
) (	Overdue charges will not be charges will not b	argod in the f		ulese ulaiges.										NB	Non Business		
۔ د	<ul> <li>Overdue charges will not be charges</li> <li>books borrowed by housebout</li> </ul>	argeu in me io	nowing cases.												NULL DUSILIESS		

CA7

- books borrowed by housebound readers, people with disabilities, children in piblic care, registered foster carers, childminders and picture books borrowed by Echildren under 5 yrs old on their own library card. - books borrowed from a mobile library

For all book and audio book reservations (including 'out of county'), housebound readers, people with disabilities, under 18's, and registered foster carers are exempt. Concessionary rates apply to unemployed people.

D Includes reservation charges as stated in Library Reservations Fees note a).

С

Е Concessionary rates for audio visual reservations apply to the under 18's, people with disabilities and registered foster carers. Housebound readers are exempt.

F Differential pricing is used for certain items / times of year to maximise income.

All audio visual hire services are free to the housebound. People with disabilities are also entitled to free loans with the exception of DVDs in the highest price band. Children in public care and registered foster carers are exempt for audio books only

#### Exempt

#### Legal Position on charging SP Statutory Prohibited SA Statutory Arrangements

D Discretionary (LG Act 2003)

1		Legal				2011	1/12	201	2/13				Expected	Expected	Income	VAT
Ref.	Service Area	position	Charging							% increase	Reasons	Additional	Income	Income	rising above	Class
		on	Objectives	Type of charge	Note	Effective	Rate	Effective	Proposed	in fees	For	Information	2011/12	2012/13	2.00%	
		charging	of Service			Date	(ex. VAT)	Date	Rate	& charges	Change		Total	Total	inflation to	
							. ,		(ex. VAT)		_		£000	£000	meet pressures	
SCS4	COMMUNITY SERVICES	_	<b>-</b>		-											
SCS4-2	Heritage & Arts Services		To recover costs but remain	DIGITAL IMAGING	F/G											
			competitive.	Digital Image Prints									_	_		
				- per copy on A4 (or smaller)		01/04/2007		01/10/2011	£4.00	-46.7%			6	6	(	0 SR
				- per copy on A3 paper		01/04/2007	£15.00	01/10/2011	£4.00	-73.3%						SR
				Copies of Archive and Local Studies							Technology has made					
				Sources created to order - per copy on A4 (or smaller)		01/04/2008	£7.50	01/10/2011	£7.00	-6.7%	work easier; reducing prices will		2	6		4 SR
				- per copy on A3 paper		01/04/2008	£15.00	01/10/2011	£10.00	-33.3%	reducing prices will		-	Ŭ		SR
				Photo paper Digital Prints												
				- per copy on A4 (or smaller)				01/10/2011	£10.00							SR
				- per copy on A3 paper				01/10/2011	£10.00		New charges					SR
				Create Digital Images												
				Low Resolution PDF or JPEG												
				- per copy on A4 (or smaller)				01/10/2011	£1.00							SR
				- per copy on A3 paper				01/10/2011	£1.00							SR
Page								01/10/2011	21.00							OIX
g				High Resolution												
Û				- per copy on A4 (or smaller)				01/10/2011	£10.00			Max 3MB for E-mail				SR
$\mathbb{N}$				- per copy on A3 paper				01/10/2011	£10.00			transmission,				SR
U.				Other				01/10/2011	210.00			transfer to CD-R				OIX
54				- Use of USB Memory Stick per day				01/10/2011	£4.00			charged extra as per				SR
				- Use of USB Memory Stick per week				01/10/2011	£12.00			below.				SR
				- Use of Digital Camera per day				01/10/2011	£4.00							SR
				- Use of Digital Camera per week				01/10/2011	£12.00							SR
				- Use of Digital Carriera per week				01/10/2011	12.00							SR
				Transfer to CD-R				01/10/2011	£12.00							SR
		_	To most costs and													0
1			To meet costs and income target.	MRC DIGITAL IMAGING									0	0	(	U
1			income target.	Provide digital image		a . /a . /a			07.55		<b>-</b>					
1				- per item		01/04/2007	£6.00	01/10/2012	£7.50	25.0%						SR
1				- up to 10 on CD		01/04/2007	£50.00	01/04/2007	£50.00	0.0%						SR
1				Provide print		a . /a . /a	0 / 0 ·		0.15.55		<b>_</b>					
1				- record print quality up to A4		01/04/2007	£12.00	01/10/2011	£15.00	25.0%	To cover increased costs					SR
1				- replica print quality up to A3		01/04/2009	£40.00	01/10/2011	£0.00	-100.0%	To be replaced by external					SR
1				Studio Photography							photographer, see					
1											"Photographic"					1
1	1	1		- per hour		01/04/2008	£40.00	01/10/2011	£0.00	-100.0%	charges below.					SR

		Legal				201	1/12	201	2/13				Expected	Expected	Income	VAT
Ref.	Service Area	position on charging	Charging Objectives of Service	Type of charge	Note	Effective Date	Rate (ex. VAT)	Effective Date	Proposed Rate (ex. VAT)	% increase in fees & charges	Reasons For Change	Additional Information	Income 2011/12 Total £000	Income 2012/13 Total £000	rising above 2.00% inflation to meet pressures	Class
SCS4-2	Heritage & Arts Services (cont'd)	D	To meet costs and income target.	HIRE OF ACCOMMODATION a) Oxfordshire Museum - Exhibition Gallery - per week	А	01/04/2011		01/04/2011	£160.00	0.0%			6	4	-2	EX
				- per day b) Brewhouse - Exhibition Gallery		01/04/2011		01/04/2011	£40.00							EX
				- per month		01/04/2008		01/04/2008	£200.00	0.0%						EX
				- 1/2 day Education Use		01/04/2007	£20.00	01/04/2007	£20.00	0.0%						EX
				- 1/2 day Commercial Use		01/04/2008	£50.00	01/04/2008	£50.00	0.0%						EX
				- per day - Education Use		01/04/2008		01/04/2008	£50.00	0.0%						EX
				- per day - Commercial Use c) Coachhouse		01/04/2011		01/04/2011	£80.00							EX
				- 1/2 day Education Use		01/04/2008		01/04/2008	£30.00	0.0%						EX
				- 1/2 day Commercial Use		01/04/2009	£60.00	01/04/2009	£60.00	0.0%						EX
				- per day - Education Use		01/04/2008	£50.00	01/04/2008	£50.00	0.0%						EX
				- per day - Commercial Use		01/04/2011	£105.00	01/04/2011	£105.00	0.0%						EX
				d) MRC Education Lecture Room												
~~~~~~~~~~~~~~~~~~~~~~~~~~~~~~~~~~~~~~~				- 1/2 day Education Use				01/04/2012	£20.00		New Facility					SR
Pag				- per day - Education Use				01/04/2012	£40.00							SR
ge			To meet costs	<ul> <li>e) Provision of staff to support activities of hirer per hour</li> </ul>												
25				- during Museum open hours		01/04/2011	£12.50	01/04/2011	£15.00	20.0%	To cover increased costs					SR
СЛ				- out of of Museum open hours		01/04/2011	£20.00	01/04/2011	£25.00	25.0%						SR
ŪЛ				f) Equipment Hire												
				Education Use per session	I	01/04/2008	£10.00	01/04/2008	£10.00	0.0%						SR
				Commercial Use per session g) Charge for use outside normal hours	I	01/04/2011	£25.00	01/04/2011	£25.00	0.0%						SR
				plus staffing opening hours - per hour		01/04/2011	£37.00	01/04/2011	£37.00	0.0%						EX
				Commercial Use up to 3 hours		01/04/2011		01/04/2011	£57.00							EX
				h) The Oxfordshire Record Office (St Luke's) - Lecture Room		01/04/2011	200.00	01/04/2011	200.00	0.0 %						
				- per day		01/04/2009	£40.00	01/10/2011	£0.00	-100.0%	Room no longer exists					EX
				- per evening		01/04/2009		01/10/2011	£0.00	-100.0%						EX
						202000	~	1,10,2011	20.00				1			

		Legal				2011	1/12	201	2/13				Expected	Expected	Income	VAT
Ref.	Service Area	position	Charging							% increase	Reasons	Additional	Income	Income	rising above	Clas
		on	Objectives	Type of charge	Note	Effective	Rate	Effective	Proposed	in fees	For	Information	2011/12	2012/13	2.00%	
		charging	of Service			Date	(ex. VAT)	Date	Rate	& charges	Change		Total	Total	inflation to	
									(ex. VAT)				£000	£000	meet pressures	
CS4-2	Heritage Services (cont'd)	D	To meet income	CONSERVATION AND												
			targets which	EXHIBITION SERVICES	в											
			reduced the	a) MRC and St Luke's												
			impact of previous budget cuts.	Remedial conservation		01/04/2008	£40.00	01/04/2008	£40.00	0.0%						SR
			budget outs.	- per hour												
				b) Storage (per m <sup>2</sup> per year) MRC												
				- per year		01/04/2008	£610.00	01/04/2008	£610.00	0.0%						SF
				- per month		01/04/2008	£61.00	01/04/2008	£61.00	0.0%						SI
				- St Lukes per shelf		01/04/2009	£305.00	01/04/2012	£320.00	4.9%	In line with increased costs					
				c) Environmental Monitoring												
				(per month)												SF
				- for 3 thermohygrographs		01/04/2008	£61.00	01/04/2012	£40.00	-34.4%						SF
				<ul> <li>for each additional thermohygrograph</li> </ul>		01/04/2008	£15.00	01/04/2012	£0.00	-100.0%	Charge removed as part of the					
-				Loan of datalogger and printout per				01/04/2012	£40.00		New Charges					SF
U U				period up to 2 months							-					
Page				Environmental summary				01/04/2012	£40.00							SI
				d) Conservation Advice	С											
N				- per day		01/04/2009	£320.00	01/04/2009	£320.00	0.0%						SF
25				- per half-day		01/04/2008	£160.00	01/04/2008	£160.00	0.0%						SI
ð				e) Museum Pest Management plus materials	D	04/04/0000		04/04/0000	0000.00	0.0%						0
				- per day		01/04/2009	£320.00	01/04/2009	£320.00	0.0%						SF
				- per half day		01/04/2008	£160.00	01/04/2008	£160.00	0.0%						SF
				- per hour		01/04/2009	£40.00	01/04/2009	£40.00	0.0%						Sr
				<li>f) Hire of display equipment Cases</li>												
				- per day		01/04/2009	£5.00	01/04/2009	£5.00	0.0%						SF
				- per week		01/04/2009	£30.00	01/04/2009	£30.00	0.0%						SI
				- per month		01/04/2004	£75.00	01/04/2004	£75.00	0.0%						SF
				Screens		01/04/2004	210.00	01/04/2004	215.00	0.070						0
				- per day		01/04/2007	£4.00	01/04/2007	£4.00	0.0%						SI
				- per week		01/04/2004	£15.00	01/04/2004	£15.00	0.0%						SF
				- per month		01/04/2004	£40.00	01/04/2004	£40.00	0.0%						SI
				g) Labour (per hour) including delivery	Е	01/04/2008	£40.00	01/04/2012	£50.00	25.0%						SI
				and collection												
		D	To Meet Costs	RESEARCH ENQUIRIES									3	4		1
				- written reply to each enquiry								N				
				per hour (or pro-rata)		01/04/2011	£27.00	01/04/2011	£27.00	0.0%		Minimum 30 minutes £13.50. Maximum 2 hours £54.00.				SF
				- higher rate for businesses								10015 204.00.				1
				and profit-making organisations		01/04/2011	£40.00	01/04/2011	£40.00	0.0%		Minimum 30 minutes				SF
												£20.00. Maximum 2 hours £80.00.				
												HOUIS LOU.UU.				1

#### Annex 4b

		Legal			1	201	1/12	201	2/13				Expected	Expected	Income	VAT
Ref.	Service Area	position on charging	Charging Objectives of Service	Type of charge	Note	Effective Date	Rate (ex. VAT)	Effective Date	Proposed Rate (ex. VAT)	% increase in fees & charges	Reasons For Change	Additional Information	Income 2011/12 Total £000	Income 2012/13 Total £000	rising above 2.00% inflation to meet pressures	Class
SCS4-2	Heritage Services (cont'd)	D	To recover costs.	CD-ROM CHARGES a) Searches: - charge per search - printing (per page of text) - printing (digital mapping) - conversion to disk b) Current Awareness: - Profile set-up - Annual Subscription		01/04/1999 01/04/1999 01/04/2000 01/04/1999 01/04/1999 01/04/1999	£0.25 £0.50 £1.50 £25.00	01/10/2011 01/10/2011 01/10/2011 01/10/2011 01/10/2011 01/10/2011	£0.00 £0.00 £0.00 £0.00 £0.00 £0.00	-100.0% -100.0% -100.0% -100.0% -100.0% -100.0%			1	0	-1	1 SR SR SR SR SR SR
Po		D	To recover costs	MICROFORM COPYING a) Self Service Copying - per A4 copy - per A3 copy b) Copying by Staff - per A4 copy - per A3 copy		01/04/2008 01/04/2008 01/04/2008	£0.50 £0.75 £1.00	01/04/2008 01/04/2012 01/04/2012	£0.50 £0.50 £1.00 £1.00	0.0% -33.3% 0.0% -50.0%			7	7	0	SR SR SR SR SR
Page 257		D	To recover costs	PHOTOCOPIES Self Service Copying - - per A4 copy - per A3 copy Local Studies - Staff Operated Copying - - per A4 copy - per A3 copy				01/10/2011 01/10/2011 01/10/2011 01/10/2011	£0.20 £0.20 £0.50 £0.50		New charges New charges					SR SR SR
				All Archive Documents and Delicate Documents - per A4 copy - per A3 copy				01/10/2011 01/10/2011	£1.00 £1.00		New charges					SR SR SR

		1	1		r	0044	40	004	2/4.0			1		<b>F</b>		1 1/4 7
		Legal				2011	/12	2012	2/13	0/ 1		A 1 PC	Expected	Expected	Income	VAT
Ref.	Service Area	position	Charging							% increase	Reasons	Additional	Income	Income	rising above	Class
		on	Objectives	Type of charge	Note		Rate	Effective	Proposed	in fees	For	Information	2011/12	2012/13	2.00%	
		charging	of Service			Date	(ex. VAT)	Date	Rate	& charges	Change		Total	Total	inflation to	
									(ex. VAT)				£000	£000	meet pressures	
SCS4-2	Heritage Services (cont'd)	D	To recover costs	Computer Printouts												
				Self Service -												
				- per A4 copy				01/10/2011	£0.20		New charges					SR
				- per A3 copy				01/10/2011	£0.20							SR
												Ï				
				Staff Operated Copying -												
				- per A4 copy				01/10/2011	£0.50		New charges					SR
				- per A3 copy				01/10/2011	£0.50							SR
		D	To recover costs	Certificates												
				Per Copy - Motor Vehicle Registration copies				04/40/0044	07.00		M					0.5
				Baptism Certificates				01/10/2011	£7.00		New charges					SR
				Marriage Certificates				01/10/2011	£9.00 £9.00							SR
				Marnage Certificates				01/10/2011	£9.00							SR
Τ																
Page :		D	To recover costs	COPIES OF RECORDINGS from Oral History		01/04/1997	£16.00	01/04/2012	£15.00	-6.3%	Rationalise charges					SR
1 N																+
258		D	To recover costs	ADMINISTRATIVE CHARGE Minimum charge for providing an invoice for any service		01/04/2011	£20.00	01/04/2011	£20.00	0.0%						SR

		Legal				2011	1/12	201	2/13				Expected	Expected	Income	VAT
Ref.	Service Area	position on charging	Charging Objectives of Service	Type of charge	Note	Effective Date	Rate (ex. VAT)	Effective Date	Proposed Rate (ex. VAT)	% increase in fees & charges	Reasons For Change	Additional Information	Income 2011/12 Total £000	Income 2012/13 Total £000	rising above 2.00% inflation to meet pressures	Class
SCS4-2	Heritage Services (cont'd)	D	To recover Costs	Photographic Photograph Documents Photographic Prints by External Photographer	н	01/04/2008		01/10/2011	Various		New charge - Prices on application	External Photographer	0	0	,	0 SR
		D	To recover Costs	Postage & Packing - Reinforced Envelope in reinforced C4 envelope Cardboard Tube - Copies supplied in 450mm cardboard tube Disc Mailer - CR-ROM supplied in disc mailer Air Mail - additional to basic cost				01/10/2011 01/10/2011 01/10/2011 01/10/2011	£2.00 £4.00 £4.00 £2.00		New Charges					SR SR SR SR
P		D	To Recover Costs	LECTURE FEES plus travel and current OCC rates		01/04/2011	£40.00	01/04/2012	£50.00	25.0%	Meet increased costs		0	2	:	2 SR
Page 2		D	To Recover Costs	Use of Oxfordshire Museum Garden for Wedding Photography		01/04/2011	£75.00	01/04/2011	£75.00	0.0%			0	0		0 EX
25	Sub-Total Heritage Services												25	29		4

Legal Position on charging

SP Statutory Prohibited

SA Statutory Arrangements

D Discretionary (LG Act 2003)

#### Notes

- A: 20% Commission is charges on all sales
- B: 10% discount offered to Members of OMC, for work committed over £1,000 or more than 2 years.
- C: Concessions of 50% proposed for community groups that meet specified criteria.
  - D: Preventative & Fumigation. Minimum 4 hours labour charged for set up.
  - E: Transport outside County charged at Mileage / Hourly rate. Materials at cost.
  - F: standardise rates due to closure of Central Library, OxS moving to ORO temporarily in 08/09

G: ORO & OS have large income targets - charges reflect the need to meet these

H: Photograph Documents with digital cameras - preserve documents from photcopying

I: New way of charging to accurately reflect staff time to set up

#### VAT Class

SR Standard Rate (20% 4 Jan 2011)

ZR Zero Rated

NB Non Business

EX Exempt

### 5. ADULT SOCIAL CARE - S&CS - Review of Charges 2012/13

		Legal			2011/	12	201	2/13	% increase	Expected	Expected	Income	VAT
Ref.	Service Area	position on charging	Charging Objectives of Service	Type of charge	Effective Date	Rate	Effective Date	Proposed Rate	in fees & charges	Income 2011/12 Total £000	Income 2012/13 Total £000	rising above 2.00% inflation to meet pressures	Class
SCS1	ADULT SOCIAL CARE												
SCS1-1	Older People & Physical Disabilities												
	Alert Service	SA	The Alert Service can be defined as the provision of equipment <u>plus</u> the monitoring of that equipment – it is not possible to have one without the other.	Weekiy Charges:						0	0	C	)
			Assessment, review, base alarm unit, pendant, monitoring, temporary movement into level 2 for a maximum of 6 weeks in any one rolling calendar year. Sensors installed according to assessed need	Level 1	01/11/2010	£5.00	01/11/2010	£5.00	0.0%	0	20	20	0 NB
			Assessment, review, base alarm unit, pendant, monitoring, planned support, 24/7 emergency response. Sensors installed according to assessed need	Level 2	01/11/2010	£22.00	01/11/2010	£22.00	0.0%	0	10	10	0 NB
_	Older People												
J	Care Homes	SA	Residents who are financially supported by the County Council in Residential and Nursing Homes are subject to a financial assessment under the National Assistance Regulations 2005. Under these Regs the Dept of Works and Pensions determine the minimum charge	Financially assessed contributions from clients in Care Homes Supported clients are those which have a capital threshold below £23,250 Contributions are set based on a financial assessment and vary accordingly.	01/04/2011	Various	01/04/2012	Various		13,463	13,111	-621	1 NB
	Fairer Charqinq	SA	With effect from April 2003, all clients receiving non-residential services are subject to the Fairer Charging Policies for Home Care and Non-Residential Services.	Domiciliary Charging No charge for clients with income at or below the level of basic Income Support plus 25% Single Care Assistant - Weekday 15 mins 30 mins 45 mins 1 hour	01/04/2011 01/04/2011 01/04/2011 01/04/2011	£9.93 £12.55 £15.33 £18.04	01/04/2012	£10.13 £12.80 £15.64 £18.40	2.0% 2.0% 2.0% 2.0%	4.894	5,309	317	7 NB NB NB NB
			Clients are financially assessed under new statutory Government Regs according to their	Single Care Assistant - Weekend									
			income and capital to contribute towards their	15 mins 30 mins	01/04/2011 01/04/2011	£10.06 £15.26		£10.26 £15.57	2.0% 2.0%				NB NB
			care charges and these will therefore range from nil to the full cost of services being	45 mins	01/04/2011	£18.76		£19.14	2.0%				NB
			provided.	1 hour	01/04/2011	£23.18	01/04/2012	£23.64	2.0%				NB
				More than one Care Assist - Weekday									
				15 mins	01/04/2011		01/04/2012	£15.57	2.0%				NB
				30 mins	01/04/2011	£20.98		£21.40	2.0%				NB
				45 mins 1 hour	01/04/2011 01/04/2011	£26.53 £32.03	01/04/2012 01/04/2012	£27.06 £32.67	2.0% 2.0%				NB NB
				i nour	01/04/2011	£32.03	01/04/2012	£32.67	2.0%				NB

### 5. ADULT SOCIAL CARE - S&CS - Review of Charges 2012/13

Г			Legal			2011/	12	201	2/13	% increase	Expected	Expected	Income	VAT
	Ref.	Service Area	position on charging	Charging Objectives of Service	Type of charge	Effective Date	Rate	Effective Date	Proposed Rate	in fees & charges	Income 2011/12 Total £000	Income 2012/13 Total £000	rising above 2.00% inflation to meet pressures	Class
					More than one Care Assist - Weekend 15 mins 30 mins 45 mins 1 hour Laundry service (To Be Confirmed)	01/04/2011 01/04/2011 01/04/2011 01/04/2011	£25.33 £32.46	01/04/2012 01/04/2012 01/04/2012 01/04/2012 01/04/2012 TBC	£15.72 £25.84 £33.11 £42.14 TBC		narge will be in			NB NB NB NB
					Day Care Charging Day Care for Older People (max charge) Charge per day (To Be Confirmed) Transport to day centre (To Be Confirmed)	01/04/2010	£10	твс	твс	This new cł	301 ect to consulta harge will be in wing consultat	ntroduced	6	NB
Page :	J	Physical Disabilities			Nominal charge per week for Home Support - For clients who are not immediately judged to be responsible for paying the full cost of their care	01/04/2010	£30	01/04/2010	£30	0.0%				NB
e 261		Pooled Budget Contribution	SA	Statutory Requirement	Financially assessed contributions from clients in Care Homes Supported clients are those which have a capital threshold below £23,000. Contributions are set based on a financial assessment and vary accordingly.	01/04/2011	Various	01/04/2012	Various		468	385	-92	NB
		Fairer Charging	SA	Same charging scheme as shown under Older People		01/04/2011	Various	01/04/2012	Various	-	151	246	92	NB
		Sub-Total Older People & Physical Disabilities									19,277	19,394	-269	
1	SCS1-3	Mental Health Residential Services	SA	Statutory Requirement	Financially assessed contributions from clients in Care Homes	01/04/2011	Various	01/04/2012	Various		72	74	1	NB
			SP	Nil contribution for clients covered by S117	Supported clients are those which have a capital threshold below £23,000. Contributions are set based on a financial assessment and varv accordingly									NB
		Drugs and Alcohol	SA		As above	01/04/2011	Various	01/04/2012	Various	-	81	83	0	NB
		Fairer Charging	SA	Same charging scheme as shown under Older People		01/04/2011	Various	01/04/2012	Various	-	24	25	1	NB

#### 5. ADULT SOCIAL CARE - S&CS - Review of Charges 2012/13

		Legal			2011/	12	201	2/13	% increase	Expected	Expected	Income	V
Ref.	Service Area	position on charging	Charging Objectives of Service	Type of charge	Effective Date	Rate	Effective Date	Proposed Rate	in fees & charges	Income 2011/12 Total £000	Income 2012/13 Total £000	rising above 2.00% inflation to meet pressures	С
	Sub-Total Integrated Mental Health Service									177	182		1
	Services for all client groups Day Services	D		Private clients only. Other clients are assessed through fairer charging	01/04/2011	Various	01/04/2012	Various	-	157	139	-2'	1
	Sub-Total Planning Day Services & Prevention									157	139	-21	1
CS1	OCC Contribution to Learning Disabilities Pool												
	Residential External	SA	Statutory Requirement	Financially assessed contributions from clients in Care Homes Supported clients are those which have a capital threshold below £23,000. Contributions are set based on a financial assessment and vary accordingly.	01/04/2011	Various	01/04/2012	Various	-	1,540	1,260	-31	1
	Fairer Charging	SA	Statutory Requirement	Home Care & Day Care -same basic scheme as shown under Older People	01/04/2011	Various	01/04/2012	Various	-	1,326	1,166	-187	7
				Supported Living	01/04/2011	Various	01/04/2012	Various	-	1,158	59	-1,122	2
		D		Adult Placements (including those for other client groups)	01/04/2011	Various	01/04/2012	Various	-	213	218		1
				Supported living - additional support for client holidays	01/04/2011	Various	01/04/2012	Various	-	6		-6	6
	Sub-Total Learning Disabilities									4,243	2,703	-1,62	5
		-	1	1						00.054	00.440	1.04	ᠴ
	Sub-Total Learning Disabilities Sub-total Adult Social Care									4,243 23,854	2,703 22,418		

CA7

Legal Position on charging SP Statutory Prohibited Statutory Prohibited

SA D Statutory Arrangements

Discretionary (LG Act 2003)

#### VAT Class

SR Standard Rate (20% 4 Jan 2011) ZR

Zero Rated Non Business

NB ΕX

#### Exempt

#### 6. FIRE & RESCUE - S&CS - Review of Charges 2012/13

Service Area	position on charging D	The charge is to cover the cost of an operational firefighter plus overheads. The charge compares with the hiring of a similar type of heavy plant such as a large mobile crane or Cherry Picker.	Type of charge Special Services: a) Personnel, regardless of rank, per hour or part hour. b) Aerial Ladder Platform per hour or part hour, excluding petrol.	Effective Date 01/04/2011 01/04/2011	Rate £42.00 Incl VAT £220.00	Effective Date	Proposed Rate	% increase in fees & charges 2.4%	Income 2011/12 Total £000 7	Income 2012/13 Total £000 2	rising above 2% inflation to meet pressures -5	Clas SR
	D	The charge is to cover the cost of an operational firefighter plus overheads. The charge compares with the hiring of a similar type of heavy plant such as a large mobile crane or Cherry Picker.	a) Personnel, regardless of rank, per hour or part hour. b) Aerial Ladder Platform per hour or part hour,		<u>Incl</u> VAT	01/04/2012	£43.00	2.4%	7	2	-5	-
Service Delivery	D	The charge is to cover the cost of an operational firefighter plus overheads. The charge compares with the hiring of a similar type of heavy plant such as a large mobile crane or Cherry Picker.	a) Personnel, regardless of rank, per hour or part hour. b) Aerial Ladder Platform per hour or part hour,		<u>Incl</u> VAT	01/04/2012	£43.00	2.4%	7	2	-5	-
		a similar type of heavy plant such as a large mobile crane or Cherry Picker.	per hour or part hour,	01/04/2011	£220.00							
		This shares compares with the binner of			Incl VAT	01/04/2012	£224.00	1.8%				S
		This charge compares with the hiring of smaller plant with multiple special tools.		01/04/2011	£85.00 <u>Incl</u> VAT	01/04/2012	£87.00	2.4%				s
		The charge compares with the hiring of smaller self contained plant such as a small Cherry Picker.	d) Vehicles/appliances NOT exceeding 2 tons (unladen) per hour or part hour.	01/04/2011	£58.00 <u>Incl</u> VAT	01/04/2012	£59.00	1.7%				s
	D	Recovery of costs relevant to the retrieval of a Fire Report,	Fire Reports: a) Preparation of Fire Report	01/04/2011	£35.00	01/04/2012	£36.00	2.9%	3	2	-1	1
		Recovery of costs relevant to time spent investigating the fire, preparation of report and posting to client.	<ul> <li>b) Preparation of a Fire Investigation Report</li> <li>i) short or extracted</li> <li>ii) full report or one involving extensive enquiries, photographs etc.</li> <li>iii) full report or one on major incidents requiring extensive protracted investigation etc.</li> </ul>	01/04/2011 01/04/2011 01/04/2011	£265.00 £350.00 £526.00	01/04/2012 01/04/2012 01/04/2012	£270.00 £357.00 £537.00	1.9% 2.0% 2.1%				N N N
	D	The charge is to cover the cost of an operational officer for an interview on one of the Fire Service site locations.	Insurance Interviews	01/04/2011	£69.50	01/04/2012	£71.00	2.2%				N
Service Support Service Support Management	D	Annual charge made to alarm receiver centres and users of dedicated dial in facilities in respect of unwanted fire alarms	Direct Dial in Facilities Charges made to alarm receiver centres & users of dedicated dial in facilities in respect of unwanted fire alarms	01/04/2011	£407.00 <u>Excl.</u> VAT	01/04/2012	£415.00	2.0%	6	8	2	2 :
	ervice Support ervice Support Management	ervice Support D ervice Support Management	ervice Support D Annual charge made to alarm receiver centres and users of dedicated dial in facilities in respect of unwanted fire	ervice Support       D       Annual charge made to alarm receiver centres and users of dedicated dial in facilities in respect of unwanted fire       Direct Dial in Facilities	ervice Support       D       Annual charge made to alarm receiver centres and users of dedicated dial in facilities in respect of unwanted fire dedicated dial in facilities in       Direct Dial in Facilities       01/04/2011	ervice Support       D       Annual charge made to alarm receiver centres and users of dedicated dial in facilities in respect of unwanted fire       Direct Dial in Facilities in       01/04/2011       £407.00	ervice Support       D       Annual charge made to alarm receiver centres and users of dedicated dial in facilities in respect of unwanted fire       Direct Dial in Facilities in       01/04/2011       £526.00       01/04/2012         ervice Support       D       The charge is to cover the cost of an operational officer for an interview on one of the Fire Service site locations.       Insurance Interviews       01/04/2011       £69.50       01/04/2012         ervice Support       D       Annual charge made to alarm receiver centres and users of dedicated dial in facilities in respect of unwanted fire       Direct Dial in Facilities in       01/04/2011       £407.00       Excl. VAT	ervice Support       D       Annual charge made to alarm receiver centres and users of dedicated dial in facilities in respect of unwanted fire       Direct Dial in Facilities in       01/04/2011       £407.00       01/04/2012       £415.00	ervice Support       D       Annual charge made to alarm receiver centres and users of dedicated dial in facilities in respect of unwanted fire       Direct Dial in Facilities in receiver centres & users of dedicated dial in facilities in       D1/04/2011       £526.00       01/04/2012       £537.00       2.1%         ervice Support       D       The charge is to cover the cost of an operational officer for an interview on one of the Fire Service site locations.       Insurance Interviews       01/04/2011       £69.50       01/04/2012       £71.00       2.2%	ervice Support       D       Annual charge made to alarm receiver centres and users of dedicated dial in facilities in respect of unwanted fire       Direct Dial in Facilities in receiver centres & users of dedicated dial in facilities in respect of unwanted fire       Di/04/2011       £407.00       Di/04/2012       £415.00       2.0%       6	ervice Support       D       Annual charge made to alarm receiver centres and users of dedicated dial in facilities in respect of unwanted fire       Diffect Dial in Facilities in respect of unwanted fire       Diffect Dial in facilities in respect of unwanted fire       Diffect Dial in facilities in respect of unwanted fire       Diffect Dial in facilities in respect of unwanted fire       Diffect Dial in facilities in       Diffect Dial in facilities i	ervice Support       D       Annual charge made to alarm receiver centres and users of dedicated dial in facilities in respect of unwanted fire facilities in respect of unwanted fire service durated dial in facilities in respect of unwanted fire       01/04/2011       £526.00       01/04/2012       £537.00       2.1%       2.1%       2.1%       2.1%       2.1%       2.1%       2.1%       2.1%       2.1%       2.1%       2.1%       2.1%       2.1%       2.1%       2.1%       2.1%       2.1%       2.1%       2.1%       2.1%       2.1%       2.1%       2.1%       2.1%       2.1%       2.1%       2.1%       2.1%       2.1%       2.1%       2.1%       2.1%       2.1%       2.1%       2.1%       2.1%       2.1%       2.1%       2.1%       2.1%       2.1%       2.1%       2.1%       2.1%       2.1%       2.1%       2.1%       2.1%       2.1%       2.1%       2.1%       2.1%       2.1%       2.1%       2.1%       2.1%       2.1%       2.1%       2.1%       2.1%       2.1%       2.1%       2.1%       2.1%       2.1%       2.1%       2.1%       2.1%       2.1%       2.1%       2.1%       2.1%       2.1%       2.1%       2.1%       2.1%       2.1%       2.1%       2.1%       2.1%       2.1%       2.1% <t< td=""></t<>

#### Legal Position on charging

SP Statutory Prohibited

SA Statutory Arrangements

D Discretionary (LG Act 2003)

VAT Class

SR Standard Rate (20% 4 Jan 2011)

ZR Zero Rated

NB Non Business

EX Exempt

		Legal			201	1/12	201	2/13			Expe	ected	Ex	pected	Income	VAT
Ref.	Service Area	position on charging	Charging Objectives of Service	Type of charge	Effective Date	Rate	Effective Date	Proposed Rate	% increase in fees & charges	Reasons for change	Inco 201 Unit	ome 1/12 Total £000		ncome 012/13 Total	rising above 2% inflation to	Class
SCS2-5	TRADING STANDARDS		So that licence holders contribute towards the cost of the licensing system	Licences (for holding poisons register) Initial Registration Re-registration Change of Details	01/04/2011 01/04/2011 01/04/2011	£32.67 £17.22 £8.80	01/04/2012 01/04/2012 01/04/2012	£32.50 £17.50 £9.00	-0.5% 1.6% 2.3%	See Note 1	5 65 0		70	£000 1	meet pressures	NB NB NB
			So that licence holders contribute towards the cost of the licencing system	Performing animal licences	01/04/2011	£27.00	01/04/2012	£27.50	1.9%			0		0	0	NB
Pag			Statutory Charge for issuing a licence to store explosives.	Explosive Acts 1875 & 1923: a) Initial Licence Fees for storage of mixed explosives -one year's duration -two year's duration -three year's duration b) Renewal Licence Fees for storage of mixed explosives -one year's duration -two year's duration -three year's duration c) Initial Registration Fee for	01/04/2011 01/04/2011 01/04/2011 01/04/2011 01/04/2011 01/04/2011	£178.00 £234.00 £292.00 £83.00 £141.00 £198.00	01/04/2011 01/04/2011 01/04/2011 01/04/2011 01/04/2011 01/04/2011	£178.00 £234.00 £292.00 £83.00 £141.00 £198.00	0.0% 0.0% 0.0% 0.0% 0.0%			14		14	0	NB NB NB NB NB
e 264				c) initial Registration Fee for storage of mixed explosives -one year's duration -two year's duration -three year's duration	01/04/2011 01/04/2011 01/04/2011	£105.00 £136.00 £166.00	01/04/2011 01/04/2011 01/04/2011	£105.00 £136.00 £166.00	0.0% 0.0% 0.0%	See Note 2						NB NB NB
				d) Renewal Registration Fee for storage of mixed explosives -one year's duration -two year's duration -three year's duration	01/04/2011 01/04/2011 01/04/2011	£52.00 £83.00 £115.00	01/04/2011 01/04/2011 01/04/2011	£52.00 £83.00 £115.00	0.0% 0.0% 0.0%							NB NB
				e) Varying a licence - varying name or address - Transfer of licence/registration - Replacement of licence/registration	01/04/2011 01/04/2011 01/04/2011	£35.00 £35.00 £35.00	01/04/2011 01/04/2011 01/04/2011	£35.00 £35.00 £35.00	0.0% 0.0% 0.0%							NB NB NB

_		Legal			201	1/12	201	12/13		_		ected		cpected	Income	VAT
Ref.	Service Area	position on	Charging Objectives	Type of charge	Effective	Rate	Effective	Proposed	% increase in fees	Reasons for		ome 1/12		ncome 012/13	rising above 2%	Class
		charging	of Service		Date		Date	Rate	& charges	change	Unit	Total £000	Unit	Total	inflation to	
SCS2-5	<u>TRADING STANDARDS</u> (Cont'd)	SA	Statutory Charge for issuing a licence to store petroleum.	Dangerous Substances and Explosive Atmospherics								2000		£000	meet pressures	
				Regulations 2002: a) Not exceeding 2,500 litres b) Exceeding 2,500 litres but less than 50,000 litres c) Over 50,000 litres d) Transfer licence	01/04/2011 01/04/2011 01/04/2011 01/04/2011	£42.00 £58.00 £120.00 £8.00	01/04/2011 01/04/2011 01/04/2011 01/04/2011	£58.00	0.0% 0.0% 0.0%	See Note 2		14		14	0	NB NB NB NB
		D	So that fee payers contribute towards the costs of the tests.	Testing fees - verifying weights and measures	01/04/2011	Various	01/04/2011		-		Various	65		59	-7	SR
				Hourly rate	01/04/2011	£69.62	01/04/2012	£71.00	2.0%							
				Weighing instruments 15k or less - First item - Reduced fee for second item - Reduced fee for 3 items or more	01/04/2011 01/04/2011 01/04/2011	£35.97 £29.21 £27.82	01/04/2012 01/04/2012 01/04/2012	£30.00	1.5% 2.7% 2.4%							
				Over 15Kg to 1,000kg - First item - Reduced fee for second item - Reduced fee for 3 items or more	01/04/2011 01/04/2011 01/04/2011	£60.58 £48.14 £45.64	01/04/2012 01/04/2012 01/04/2012	£49.00	2.3% 1.8% 1.9%							
Page				Over 1.000kg to 10t - First item - Reduced fee for second item - Reduced fee for 3 items or more - Weights and labour provided	01/04/2011 01/04/2011 01/04/2011 01/04/2011	£186.56 £149.49 N/A Hourly rate	01/04/2012 01/04/2012		2.1% 2.0%							
265				Over 10t to 60t - First item - Reduced fee for second item - Reduced fee for 3 items or more - Weights and labour provided	01/04/2011 01/04/2011 01/04/2011 01/04/2011	£310.20 £248.39 N/A Hourly rate	01/04/2012 01/04/2012		2.0% 2.1%							
				Where a second person must attend or where a second series of tests is needed When specialist equipment is needed	01/04/2011 01/04/2011	50% added to above rates Charge per hour, day or										
				Testing outside normal hours Outside 8:30-17:00, Monday to Friday and on Saturday: Trading Stamdards Officer, per hour Non Trading Standards Officer, per hour	01/04/2011 01/04/2011	£10.30 £7.21	01/04/2012 01/04/2012		1.9% 4.0%							
				On Sundavs and Bank Holidavs Trading Stamdards Officer, per hour Non Trading Standards Officer, per hour	01/04/2011 01/04/2011	£20.60 £14.42	01/04/2012 01/04/2012		1.9% 0.6%							
				Weights 500mg- 5Kg - First item - Second and subsequent items	01/04/2011 01/04/2011	£5.63 £4.50	01/04/2012 01/04/2012		-2.3% 0.0%							
				Below 500mq and above 5Kq - First item - Second and subsequent items	01/04/2011 01/04/2011	£8.99 £6.74	01/04/2012 01/04/2012		0.1% 3.9%							

				1									_			
Ref.	Service Area	Legal position	Charging		2011	/12	201	2/13	% increase	Reasons	Expe			pected	Income rising above	VAT Class
Rei.	Service Area	on	Objectives	Type of charge	Effective	Rate	Effective	Proposed	in fees	for	201			012/13	2%	Class
		charging	of Service		Date	Rute	Date	Rate	& charges	change	Unit	Total	Unit	Total	inflation to	
												£000		£000	meet pressures	
SCS2-5	TRADING STANDARDS			Measuring instruments for Liquid fuel and Lubricants												
	(Cont'd)			Per Nozzle - First item	01/04/2011	£102.76	01/04/2012	£105.00	2.2%							
				- Second and subsequent items	01/04/2011	£63.82		£65.00	1.8%							
				on same site												
					01/04/2011	£69.62	01/04/2012	£71.00	2.0%							
				Testing peripheral electronic equipment on a separate visit (per site)	01/04/2011	109.02	01/04/2012	£71.00	2.0%							
				separate visit (per site)												
				Testing of credit card acceptor (per unit, regardless	01/04/2011	£69.62	01/04/2012	£71.00	2.0%							
				of number of nozzles etc)												
				Measuring instruments - Intoxicating liquour												
				150ml or less - First item	01/04/2011	£14.60		£15.00 £12.00	2.7% 2.7%							
				- Second and subsequent items	01/04/2011	£11.68	01/04/2012	£12.00	2.1%							
				Above 150ml - First item	01/04/2011	£17.98	01/04/2012	£18.50	2.9%							
				- Second and subsequent items	01/04/2011	£14.39	01/04/2012	£14.50	0.8%							
				Length measures 3 metres or less - First item	01/04/2011	£8.99	01/04/2012	£9.00	0.1%							
σ				- Second and subsequent items	01/04/2011	£6.74	01/04/2012	£7.00	3.9%							
ag																
Ö				Capacity measures		05.00		05.50	0.004							
ē				1 litre or less - First item - Second and subsequent items	01/04/2011 01/04/2011	£5.63 £4.50	01/04/2012 01/04/2012	£5.50 £4.50	-2.3% 0.0%							
				- Second and subsequent tierns	01/04/2011	£4.50	01/04/2012	£4.50	0.0%							
N				Cubic ballast measures	01/04/2011	£152.84	01/04/2012	£156.00	2.1%							
0																
σ				Average quantity measures	01/04/2011	£24.73	01/04/2012	£25.00	1.1%							
				Average quantity templates - First item	01/04/2011	£42.70	01/04/2012	£43.50	1.9%							
				- Second and subsequent items	01/04/2011	£16.85		£17.00	0.9%							

		Legal			201	1/12	201	12/13			Expe	cted	E	pected	Income	VAT
Ref.	Service Area	position	Charging						% increase	Reasons		ome		ncome	rising above	Class
		on charging	Objectives of Service	Type of charge	Effective Date	Rate	Effective Date	Proposed Rate	in fees & charges	for change	201 Unit	1/12 Total	Unit	012/13 Total	2% inflation to	
												£000		£000	meet pressures	s
SCS2-5	TRADING STANDARDS			Pharmaceutical measures at manufacturers premises												
	(Cont'd)			0-50 items - 5 graduations	01/04/2011	£2.44	01/04/2012	£2.50	2.4%							
				- 6 graduations	01/04/2011	£2.59 £3.63	01/04/2012	£2.50 £3.50	-3.3% -3.5%							
				- 7 to 10 graduations	01/04/2011	£3.03	01/04/2012	£3.50	-3.5%							
				50-100 items - 5 graduations	01/04/2011	£1.96		£2.00	2.2%							
				- 6 graduations - 7 to 10 graduations	01/04/2011 01/04/2011	£2.07 £2.91	01/04/2012 01/04/2012	£2.00 £3.00	-3.4% 3.3%							
				100+ items - 5 graduations - 6 graduations	01/04/2011 01/04/2011	£1.83 £1.94	01/04/2012 01/04/2012	£2.00 £2.00	9.1% 3.3%							
				- 7 to 10 graduations	01/04/2011	£2.72		£3.00	10.3%							
		D		Hire of cattle crush:												
				Oxfordshire businesses												
				- First day	01/04/2011	£253.75		£259.00	2.1%			1		1	0	) SR
				- Subsequent days - Additional fee for re-location	01/04/2011 01/04/2011	£76.13 £15.23	01/04/2012 01/04/2012	£77.50 £15.53	1.8% 2.0%							
				(per hour)					,							
				Non-Oxfordshire businesses												
ס				- First dav	01/04/2011	£304.50		£310.50	2.0%							
۵ ۵				<ul> <li>Subsequent days</li> <li>Additional fee for re-location</li> </ul>	01/04/2011 01/04/2011	£76.13 £15.23	01/04/2012 01/04/2012	£77.50 £15.50	1.8% 1.8%							
ag				(per hour)												
θ			To recover costs incurred	Buy with Confidence Trader Approval scheme												) SR
26			administering the scheme	1-5 employees	01/04/2011	£101.50	01/04/2012	£103.50	2.0%			0		C	ľ	
67				6-20 employees	01/04/2011	£152.25 £203.00	01/04/2012	£155.50	2.1%							1
7				21+ employees	01/04/2011	£203.00	01/04/2012	£207.00	2.0%							
	Sub-Total Trading Standards											103		97	-8	3

#### Legal Position on charging

SP Statutory Prohibited

SA D Statutory Arrangements

Discretionary (LG Act 2003)

Note 1: National guidance on fees for this activity are issued by LG Regulation. OCC fees will be set following the issue of this guidance.

Note 2: Fees set by statute and have not yet been issued for 2012/13. We don't expect to be notified before the new year but were frozen for 2011/12

VAT Class

- Standard Rate (20% 4 Jan 2011) SR ZR Zero Rated
- NB Non Business

ΕX Exempt

Annex 4(b) - Review of Charges - 1. Children Education and Families - Page 4

#### 8. GYPSY & TRAVELLER SERVICE - S&CS - Review of Charges 2012/13

		Legal			2011/*	12	201	2/13			Expected	Expected	Income	VAT
Ref.	Service Area	position on charging	Charging Objectives of Service	Type of charge	Effective Date	Rate	Effective Date	Proposed Rate	% increase in fees & charges	Reasons for change	Income 2011/12 Total £000	Income 2012/13 Total £000	rising above 2% inflation to meet pressures	Class
SCS2-4	GYPSY & TRAVELLER SERVICES													
	Oxfordshire sites	D	Recovery of full cost	Weekly rent of plot to site resident	01/04/2011	£62.00	01/04/2012	£63.00	1.6%		238	242	-1	EX
	Buckinghamshire sites	D	Recovery of full cost	Weekly rent of plot to site resident	01/04/2011	£62.00	01/04/2012	£63.00	1.6%		206	209	-1	EX
		D	Recovery of full cost	Rent for plots at the Orchards	01/04/2011	£31.00	01/04/2012	£63.00	103.2%	The site is undergoing total refurbishment	7	14	7	EX
				(Rent at this site is lower because full facilities are not available)										
	Sub-Total Gypsy & Traveller Service										451	465	5	i
	Sub-Total Library Service										729		-86	i
	Sub-Total Heritage Services Sub-Total Adult Social care	1									25 23.854	29 22.418	4-1.913	; <del> </del>
	Sub-Total Fire & Rescue										25,854	12	-1,913	i l
	Sub-Total Trading Standards										103	97	-8	
TOTAL SOC	CIAL & COMMUNITY SERVICES										25,178	23,679	-2,003	j.

CA7

Statutory Prohibited

Cual Position on charging Cual Position on charging Statutory Prohibit Statutory Arrange Discretionary (LC OD OD Statutory Arrangements

Discretionary (LG Act 2003)

# <u>VAT Class</u> SR ZR NB

Standard Rate (20% 4 Jan 2011)

Zero Rated Non Business

EX Exempt

		Legal			20	11/12	201	2/13		Exp	ected	E	xpected	Income	VA
ef.	Service Area	position on	Charging Objectives	Type of charge	Effective Date	Rate	Effective Date	Proposed	% increase in fees		ome 1/12 Total		Income 2012/13 Total	rising above 2% inflation to	Cla
		charging	of Service		Date		Date	Rate	& charges	Unit	Total £000	Unit	£000	meet pressures	
E1	HIGHWAYS & TRANSPORT														
E1-2	Policy & Strategy	D	Cover Administration and Supervision Costs for S.38 & S.278 agreements relating to new developments	Admininstration and Supervision Fees for highway works on new developments - Percentage of Capital cost - Minimum charge (from 1 April 2010)	01/04/2005 01/04/2010	9% £1,500	01/04/2010	9% £1,500	0.0% 0.0%		340		347	(	0
				Additionally: - Technical Approvals		0.4%		0.4%	0.0%						
E1-3	Delivery	D	Recover costs	Temporary Traffic Regulation Orders Basic Charges: - Routine Temporary TRO - Emergency Notice	01/04/2011	£850.00 £425.00	01/04/2012 01/04/2012	£870.00 £435.00	2.4% 2.4%	40 225	34 96	40 225		(	0
				Advertising, maint of notices and exceptional staff time at cost		At cost	01/04/2012	At cost - min £40							
		D	Recover costs	Planning Obligation (by Unilateral Undertaking)											
				- Exclusion of property from eligibility for residents (etc) permits or similar	01/04/2011	£1,500.00		£1,500.00	0.0%	10	15	10	15	(	0
)				- TRO changes related to developments at cost (Minimum charge from 1/04/12)		MIN £1000 At cost	01/04/2011 01/04/2011	MIN £1000 At cost		5	5	5	5	C	0
		D	Recover cost of sign removal	Removal of unauthorised signs (a) Signs under 0.5 sq metre in area (b) Signs over 0.5 sq metre in area	01/04/2010 01/04/2010	£90.00 £125.00		£92.00 £128.00	2.2% 2.4%	7 3	1	7 3	1	(	0
		D		Tourism Signs - New charging framework from 2007: (a) Assessing application and detailed site assessment	01/04/2010	£230.00	01/04/2010	£230.00	0.0%		0		0	(	0
				(b) Design, manufacture & erection		Cost + 15%	01/04/2010	Cost + 15%	0.070						
				(c) Maintenance & removal		2/3 x (b) above	01/04/2010	2/3 x (b) above							
		D		Private access protection road markings		£50.00	01/04/2010	£55.00					0		

		Legal			20	011/12	201	2/13		Exp	ected	E	Expected	Income	VA
ef.	Service Area	position on charging	Charging Objectives of Service	Type of charge	Effective Date	Rate	Effective Date	Proposed Rate	% increase in fees & charges		ome 11/12 Total £000	Unit	Income 2012/13 Total £000	rising above 2% inflation to meet pressures	Clas
E1-3	Delivery (Cont'd)	D	Recover costs of design work for new street lighting schemes.	Design Work on Street Lighting for New Developments - Percentage of capital cost - Minimum Charge - Maximum Charge	1/4/2011 1/4/2011 1/4/2011	5% £246.00 £1,020.00	01/04/2012 01/04/2012 01/04/2012	5% £252.00 £1,044.00	0.0% 2.4% 2.4%	25		25		C	) SI SI
		D	Recover costs of design work for new street lighting schemes.	Re-submission of Design Work on Street Lighting	01/04/2011	£66.00	01/04/2012	£68.00	3.0%	3	0	3	0	C	) s
		D	Cover administration costs of attending to enquiries, including retrieval, printing and dispatch of accident data	Sale of Accident Analysis Reports	01/04/2011	£33.00	01/04/2012	£34.00	3.0%	40	1	40	1	C	5 5
:1-4		D	Recover reasonable costs	Staff Admin Time responding to external requests for Private Works in Highway related matters	01/04/2011	£40.00 per hr. or 15% of total works	01/04/2011	£40.00	0.0%		9		9	C	D
E1-4	Customer & Business	SA SA	Ensure reinstatement is undertaken Ensure reinstatement is undertaken	Reinstatement of Trenches Site Supervision by Highways Inspectors - Standard Charge for Defect Inspections set by Statutorv Regulation Reinstatement of Trenches Site Supervision by Highways Inspectors - Standard Charge for Sample Inspections set by Statutory Regulation	01/04/2009 01/04/2009	£47.50 £50.00			0.0%	1,470 6,000	70 300			-1 -6	
		SA	Recover costs	Commuted fee for licence of private apparatus in the highway, including the admin cost of maintaining the licence record	01/04/2001	£600.00	01/04/2001	£600.00	0.0%	35	21	35	21	C	D
		SA	Recover costs	Fixed Penalty Notice income from statutory undertakers for non-compliance with Sections 54, 55, 57, 70, 74 of the New Roads and Street Works Act (NRSWA) Discounted rate	12/05/2008 12/05/2008	£120.00 £80.00		£120.00 £80.00	0.0%	50				c	0

		Legal			20	11/12	201	2/13		Exp	ected	I	Expected	Income	VAT
Ref.	Service Area	position	Charging			-			% increase		ome		Income	rising above	Class
		on charging	Objectives of Service	Type of charge	Effective Date	Rate	Effective Date	Proposed Rate	in fees & charges	Unit	1/12 Total	Unit	2012/13 Total	2% inflation to	
		onarging			Dute		Build	Rute	a onargeo	onic	£000	onic	£000	meet pressures	
EE1-4	Customer & Business (Cont'd)	SA	Recover costs	Charge to public utilities for outstaying prescribed and/or reasonable periods for their works in the highway.	01/06/2001	Various As per scale of charges	01/06/2001	Various As per scale of charges		100	50	100	50	-1	NB
		D	Recover costs	Filming Policy - On or in the vicinity of the Highway: - Application Fee for permission to film Crew Size 1-5 Crew Size 6-12 Crew Size 12-29 Crew Size 30+ - Further Associated charges (site visits, materials, alterations, clearance etc)	01/04/2011 01/04/2011 01/04/2011 01/04/2011 01/04/2011	£50.00 £100.00 £300.00 £1,000.00 Various at cost	01/04/2012 01/04/2012 01/04/2012	£52.50 £105.00 £315.00 £1,050.00 Various at cost	5.0% 5.0% 5.0%		4		4	O	NB
Page 271		D	Recover costs Recover costs	Vehicle Crossings (residential) Vehicle Crossings (multiple access and commercial use)	01/04/2011 01/04/2011	£80.00 £300.00		£84.00 £315.00	5.0%	650 5	52	650		2	NB NB
271		D	Recover costs	Vehicle Crossings - Design and Testing Costs	01/04/2009	at cost	01/04/2012	at cost			2		2	C	NB
		D	Recover costs	Highway Material Storage Licence	01/04/2011	£40.00	01/04/2012	£42.00	5.0%	20	1	20	1	C	NB
		D	Recover costs	Renewal of Material Storage Licence	01/04/2011	£20.00	01/04/2012	£21.00	5.0%	20	0	20	0	C	NB
		D	Recover costs	Skip Licences	01/04/2011	£40.00	01/04/2012	£42.00	5.0%	2,150	86	2,050	86	-2	NB
		D	Recover costs	Skip Licence Renewals	01/04/2011	£25.00	01/04/2012	£26.00	4.0%	750	19	720	19	-1	NB
		D D	Recover costs Recover costs	Scaffolding Licences up to 8m length - one month occupation Scaffolding Licences Renewals - one month occupation	01/04/2011 01/04/2011	£90.00 £70.00		£95.00 £74.00	5.6% 5.7%	460 100	41 7	460 100		2	NB NB

		Legal			20	011/12	201	2/13			ected		xpected	Income	VAT
Ref.	Service Area	position on charging	Charging Objectives of Service	Type of charge	Effective Date	Rate	Effective Date	Proposed Rate	% increase in fees & charges		ome 1/12 Total £000		Income 2012/13 Total £000	rising above 2% inflation to meet pressures	Class
EE1-4	Customer & Business (Cont'd)	D D D D D D	Recover costs	Scaffolding Licences 8.1m+ - one month occupation Scaffolding Licences Renewals - one month occupation Tower Scaffolding Licences/Cherry Picker / Small Lift / Small crane - 2 days occupation Scaffolding Licences Renewals - 2 days occupation Hoarding Consents up to 8m length - one month occupation Hoarding Consents Renewals	01/04/2011 01/04/2011 01/04/2011 01/04/2011 01/04/2011 01/04/2011	£100.00 £85.00 £60.00 £60.00 £90.00 £70.00	01/04/2012 01/04/2012 01/04/2012	£63.00 £63.00 £95.00	5.0% 5.9% 5.0% 5.0% 5.6% 5.7%	100 20 300 30 20 4	2000 10 2 18 2 2 0	100 20 300 30 20	11 2 19 2 2 0	meet pressures         0           0         0           1         0           0         0           0         0	D NB NB NB NB NB NB
Page 272			Recover costs Recover costs Recover costs	- one month occupation     Hoarding Consents 8.1m +     - one month occupation     Hoarding Consents Renewals     - one month occupation     Oversailing Consents - structures oversailing     the highway	01/04/2011 01/04/2011 01/04/2011	£100.00 £85.00 £150.00	01/04/2012 01/04/2012 01/04/2012	£105.00 £90.00	5.0%	4 10 4 8	1 0 1	10 4 8	1		) NB ) NB ) NB
		D	Recover costs	Oversailing Consents - temporary traffic monitoring/CCTV oversailing the highway attached to OCC propertv	01/04/2011	£50.00	01/04/2012	£52.50	5.0%	40	2	40	2	0	) NB
		D	Recover costs	Table & Chairs Licence Annual charges - new framework Up to 2 tables & 8 seats For 3 to 4 tables & up to 16 seats For 5 to 10 tables & up to 40 seats For 11 or more tables & over 40 seats	01/04/2011	£180 £450 £820 £1,250	01/04/2012 01/04/2012 01/04/2012 01/04/2012	£475 £860	5.6% 5.6% 4.9% 5.2%		9		9	0	NB NB NB NB
		D	Recover costs	Supply of Highway related information, including Personal Search Fees - Written response to enquiries Verbal response to enquiries	01/04/2011 01/04/2011	£60.00 £12.24	01/04/2012 01/04/2012		4.0% 2.9%	1,100	66 0	1,100	68 0	1	I SR D SR

		Legal			20	11/12	201	2/13		Exp	ected	E	Expected	Income	VAT
Ref.	Service Area	position	Charging						% increase	Inc	ome		Income	rising above	Class
		on	Objectives	Type of charge	Effective	Rate	Effective	Proposed	in fees	201	1/12		2012/13	2%	
		charging	of Service		Date		Date	Rate	& charges	Unit	Total	Unit	Total	inflation to	
											£000		£000	meet pressures	
EE1-4	Customer & Business (Cont'd)	D	Recover costs	Supply of Conveyancing 29	01/04/2002	£10,000.00	01/04/2002	£10.000.00	0.0%	5	50	5	50	4	I NB
EE 1-4	Customer & Business (Cont u)	D	Recover costs	Highway Search Information	01/04/2002	£10,000.00	01/04/2002	£10,000.00	0.0%	5	50	5	50	-1	I IND
		D	Recover costs	Supply of Traffic Survey Data -	01/04/2011						3		3	0	D
				First Data Item		£188.00			5.3%						SR
				Additional Data Items on same order		£117.50	01/04/2012		6.4%						SR
				Additional weeks at ATC sites		£29.38	01/04/2012	£30.00	2.1%						SR
EE1-42	On-Street Parking & Park and Ride	D	Cover Admin Costs	Supply copies of signal controller	01/01/2010	£40	01/01/2012	£42	5.0%	5	0	5	0	0	) SR
				specifications and site drawings	04/04/0040	000.00	04/04/0040	004.00	5.00/	40		40			
				Additional site in same request	01/01/2010	£20.00	01/01/2012	£21.00	5.0%	10	0	10	0	u	) SR
		D	Contribute towards	Park and Ride Car Park charges	01/04/2007	Free					0		0	0	<b>b</b>
Pane		5	operating costs of park		0 110 112001	1100					Ū		, s		
ť			and ride facilities	Long stay at Thornhill & Water Eaton only -			01/04/12	ТВА	This ne	w charge	is subject	to cons	ultation		
К				charges subject to consultation			0.000.12	12/1							
				Excess Charge Notices -											
4 Z				Fines paid within 14 days		£20.00	01/04/12	£20.00	0.0%						NB
				Fines paid after 14 & up to 28 days		£40.00	01/04/12	£40.00	0.0%						NB
ъ S															

		Legal			20	011/12	201	2/13		Exp	ected	E	Expected	Income	VAT
Ref.	Service Area	position	Charging						% increase	Inc	ome		Income	rising above	Class
		on	Objectives	Type of charge	Effective	Rate	Effective	Proposed	in fees	201	11/12		2012/13	2%	
		charging	of Service		Date		Date	Rate	& charges	Unit	Total	Unit	Total	inflation to	
											£000		£000	meet pressures	
EE1-42	On-Stree Parking & Park and Ride (Cont'd)	D	On Street Parking	On Street Parking - Pay and Display Oxford City Centre - Central Area 8am-6:30pm Mon-Sat 30 min 1 hour 2 hours (where applicable) 3 hours (where applicable)	13/09/2010 13/09/2010 13/09/2010 13/09/2010	£1.00 £2.50 £4.00 £4.00	13/09/2010 13/09/2010 13/09/2010		0.0% 0.0% 0.0%		5,446		5,555	C	NB NB NB
				8am-6:30pm Sunday 6:30pm - 10pm daily Oxford City Centre - Outer Areas 8am-6:30pm Mon-Sat (or as applicable) 30 min	30/08/2011 30/08/2011 13/09/2010	As Mon-Sat £2.50 £1.00			0.0% 0.0% 0.0%						NB
Page 27				1 hour 2 hours 8am-10pm Sunday (where applicable) 6.30pm - 10pm daily (where applicable) Abingdon 8am-6pm (excl. Sundays, B hols.)	13/09/2010 13/09/2010 30/08/2011 30/08/2011	£2.00 £3.00 £2.00 £2.00	13/09/2010 13/09/2010 30/08/2011 30/08/2011	£2.00 £3.00 £2.00 £2.00	0.0% 0.0% 0.0% 0.0%						NB NB
274				1 hour 2 hours (the maximum) Visitor permit (24 hours) Henley 8am-6pm (excl. Sundays, B Hols.)	01/04/2010 01/04/2010 01/04/2010	£0.40 £0.60 £0.40	01/04/2010 01/04/2010 01/04/2010	£0.40 £0.60 £0.40	0.0% 0.0% 0.0%						NB NB NB
				1 hour 2 hours (the maximum) Visitors permit (24 hours) Wallingford 8am-6pm (excl. Sundays, B hols.) 1.5 hours (the maximum)	01/04/2010 01/04/2010 01/04/2010 01/04/2010	£0.30 £0.40 £0.30 £0.30	01/04/2010 01/04/2010	£0.30	0.0% 0.0% 0.0%						NB NB NB
				Vehicle Removal Charge	01/04/2010	£105.00	01/04/2010	£105.00	0.0%						NB

Ref.       Service Area         EE1-42       On-Stree Parking & Park and Ride (Cont'd)         Page 235       Image: Control of the service of the serv		Lanal	1	1		4440		0/40		E					VAT
EE1-42 On-Stree Parking & Park and Ride (Cont'd)		Legal			20	11/12	201	2/13	0/ 1		ected		xpected	Income	
(Cont'd)	а	position	Charging						% increase		ome		Income	rising above	Class
(Cont'd)		on	Objectives	Type of charge	Effective	Rate	Effective	Proposed	in fees		1/12		2012/13	2%	
(Cont'd)		charging	of Service		Date		Date	Rate	& charges	Unit	Total	Unit	Total	inflation to	
(Cont'd)											£000		£000	meet pressures	
	rking & Park and Ride	D	Parking Permits	Parking Permits - Oxford (per annum) Oxford residents (excl. Kassam stadium)1st & 2nd Car Oxford residents (excl. Kassam stadium) 3rd Car Oxford residents (kassam stadium) 4th Car Oxford residents (Kassam stadium area) Business permits Traders permits per week Visitors permits - First 25 Visitors permits - 2nd 25 (total cost) Residents Parking Permits - Abingdon (per annum) Henley (per annum) Excess Charge Notices - Fines paid within 14 days Fines paid after 14 & up to 28 days Penalty Charge Notices - higher contraventions Fines paid after 14 & up to 28 days Penalty Charge Notices - lower contraventions Fines paid within 14 days Fines paid after 14 & up to 28 days Benalty Charge Notices - lower contraventions Fines paid within 14 days Fines paid after 14 & up to 28 days	01/04/2011 04/01/2011 04/01/2011 01/04/2010 01/04/2010 01/04/2010 01/04/2011 01/04/2018 01/04/2008 01/04/2008 01/04/2008	£50.00 £100.00 £1150.00 £110.00 £15.00 Free £16.00 £100.00 £65.00 £20.00 £40.00 £35.00 £70.00 £25.00 £25.00 £30.00	01/04/2011 01/04/2011 01/04/2011 01/04/2010 01/04/2012 01/04/2012 01/04/2012 01/04/2012 01/04/2012 01/04/2012 01/04/2008 01/04/2008 01/04/2008 01/04/2008	£50.00 £100.00 £1150.00 £1100.00 £16.00 Free £16.00 £100.00 £65.00 £20.00 £40.00 £35.00 £35.00 £25.00 £50.00	0.0% 0.0% 0.0% 0.0% 0.0% 0.0% 0.0% 0.0%		£000		£000	meet pressures	NB NB NB NB NB NB NB NB NB NB NB NB NB N
				Fines paid after 14 & up to 28 days		£60.00	01/04/2012	£60.00	0.0%						NB
Sub-Total Highways & Transport	ghways & Transport										6,785		6,914	-6	

# Legal Position on charging SP Statutory Prohibited

- Statutory Prohibited
- SA Statutory Arrangements
- D Discretionary (LG Act 2003)

Note 1. This charge may be reviewed further

2. Please note - detailed changes are being considered and the resulting income is estimated

3. Income from Parking Permits is included in the On Street Parking total

#### VAT Class

Standard Rate (20% 4 Jan 2011) SR

ZR Zero Rated

NB Non Business ΕX Exempt

#### Annex 4b

### 10. SUSTAINABLE DEVELOPMENT, WASTE MANAGEMENT, COUNTRYSIDE - E&E - Review of Charges 2012/13

Ref.	Service Area	Legal position	Charging		201	1/12	201	2/13	% increase	Reasons	Expe			Expected Income	Income rising above	VAT Class
Rei.	Service Area	on	Objectives	Type of charge	Effective	Rate	Effective	Proposed	in fees	for		1/12		2012/13	2%	Class
		charging	of Service	.,,,,,,,,,,,,,,,,,,,,,,,,,,,,,,,,,,,,,,	Date		Date	Rate	& charges	change	Unit	Total	Unit	Total	inflation to	
												£000		£000	meet pressures	
EE2	SUSTAINABLE DEVELOPMENT															
EE2-2	Planning Implementation	SA	To contribute to cost of deciding on minerals and waste development control application & County Council's own developments	Planning Applications	01/04/2006	Various	01/04/2006	Various				179		160	-23	NB
		D	To contribute to cost of providing providing pre-app advice to applicants/developers	Pre - application advice	01/01/2011	Various	01/01/2011	Various				20		10	-10	NB
		D	To contribute to cost of providing the development control service	Clearance of conditions on planning permissions	01/10/2010	£85.00 per request	01/10/2010	£85.00 per request	0.0%	no change		5		2	-3	NB
Page		D	Recover costs	Supply of information in regards to Planning Obligations and other associated legal agreements												
(D)				Written response to enquiries	01/04/2011	£60.00	01/04/2012	£62.40	4.0%		8	1	8	0	-1	SR
276				Copies of Planning Obligations and other associated legal agreements (i.e S38, S278, Bonds, Routing Agreements etc)												
				Electronic Copies Paper Copies	01/04/2011 01/04/2011	£18.00 £24.00	01/04/2011 01/04/2011	£18.00 £24.00		no change no change	6	0	6 6	0 0	0 0	SR SR
		D	Recovery of costs	Charging administration fee for managing & monitoring S.106 agreements relating to planning	01/04/2006	Various	01/04/2006	Various	0.0%			21		22	1	NB
		SA	Recovery of costs	Charging for Monitoring of Minerals		£288.00		288.00	0.0%	no change						
				Sites - Active Sites Charging for Monitoring of Minerals		per visit £96.00		per visit 96.00	0.0%	no change		19		19	0	NB
				Sites - Dormant Sites		per visit		per visit	0.0%	no change		19		19	0	IND
		D	To contribute to cost of Historic Environmental Record (HER) consultations.	Charge for digitised HER data to commercial organisations	01/04/2011	£75.00 per hour	01/4/2011	£75.00 per hour	0.0%	no change		1		1	0	NB
		D	To contribute to cost of HER consultations.	Charge for commercial visits to the HER.	01/04/2011	£75.00 per hour	01/4/2011	£75.00 per hour	0.0%	no change		1		1	0	NB
		D	To contribute to the cost of monitoring fieldwork.	Charge for monitoring of archaeological fieldwork .	01/04/2011	Various	01/4/2011	Various		no change		1		1	0	NB
		D	To contribute to the cost of arranging for archaeological fieldwork.	Charge for writing briefs for archaeological fieldwork required for commercial developments.	01/04/2011	£75.00 per brief	01/4/2011	£75.00 per brief		no change		1		1	0	NB

#### Annex 4b

### 10. SUSTAINABLE DEVELOPMENT, WASTE MANAGEMENT, COUNTRYSIDE - E&E - Review of Charges 2012/13

r	1	r	1	1				0//0					_			
Ref.	Service Area	Legal position	Charging		201	1/12	201	2/13	% increase	Reasons	Expe	ected ome		Expected Income	Income rising above	VAT Class
Nel.	Service Area	on	Objectives	Type of charge	Effective	Rate	Effective	Proposed	in fees	for		1/12		2012/13	2%	01855
		charging	of Service		Date		Date	Rate	& charges	change	Unit	Total	Unit	Total	inflation to	
												£000		£000	meet pressures	
EE2-4	Waste Management General Site Costs	D	Recover costs	Disposal of Large Scale DIY Waste	01/04/2011	£1.00 per item	01/04/2011	£1.00	0.0%	no change		9		11	2	SR
		D	To recover costs of disposing of tyres	Standard motorcycle and car tyres Oversized car (no lorry tyres)	01/04/2011 01/04/2008	£2.50 £4.00	01/04/2011 01/04/2008	£2.50 £4.00	0.0% 0.0%	no change no change		5 1		7 1	2 0	SR SR
EE2-5	Countryside															
EE2-51	Countryside Services	SA	Recovery of costs under DoE Circular 3/1993	Public Path Order Charges a) Applications received between 10/3/93 - 21/8/96	01/04/2003	£400.00	01/04/2003	£400.00	0.0%	no change	2	1	2	1	0	NB
		SA	Recovery of costs under DoE Circular 11/1996	b) Orders confirmed unopposed	01/04/2011	£1,105.00	01/04/2012	£1,127.00	2.0%		7	8	8	9	1	NB
Page		SA	Recovery of costs under DoE Circular 11/1996	c) Orders confirmed - objections withdrawn	01/04/2011	£1,520.00	01/04/2012	£1,550.00	2.0%		0	0		0	0	NB
277		SA	Recovery of costs under DoE Circular 11/1996	d) Orders opposed - not proceeded with	01/04/2011	£1,728.00	01/04/2012	£1,762.00	2.0%		0	0		0	0	NB
		SA	Recovery of costs under DoE Circular 11/1996	e) Orders opposed - submitted to SoS	01/04/2011	£2,115.00	01/04/2012	£2,157.00	2.0%		2	4	1	2	-2	NB
		D	Recovery of full cost	Commons Registration Authority Common searches	01/04/2011	£17.76	01/04/2012	£18.11	2.0%		1200	21	1,200	21	0	NB
		SA	Recovery of reasonable fee under Commons Registration (General) Regulations 1966	Certified copy of register (per parcel - max. 10 sheets)	01/04/2011	£17.76	01/04/2012	£18.11	2.0%		56	1	30	1	0	NB
		D	Recover costs	Supply of Highway related information Written response to enquiries	01/04/2011	£60.00	01/04/2012	£62.40	4.0%		0	0	0	0	0	SR
		D	Recover costs	Sale of Planprints - up to A1 size	01/04/2008	£7.90	01/04/2008	£7.90	0.0%	no change	0	0	0	0	0	SR
			Recover costs	Sale of Photocopies (per side) A4 - black & white A4 - colour A3 - black & white A3 - colour	01/04/2011 01/04/2011 01/04/2011 01/04/2011	£0.25 £0.30 £0.35 £0.40	01/04/2011 01/04/2011 01/04/2011 01/04/2011	£0.25 £0.30 £0.35 £0.40	0.0% 0.0% 0.0% 0.0%	no change no change no change no change	0 0 0 0	0 0 0 0	0 0 0 0	0 0 0	0 0 0 0	SR SR SR SR

#### 10. SUSTAINABLE DEVELOPMENT, WASTE MANAGEMENT, COUNTRYSIDE - E&E - Review of Charges 2012/13

		Legal			201	1/12	201	2/13			Expe	cted	E	Expected	Income	VAT
Ref.	Service Area	position on	Charging Objectives	Type of charge	Effective	Rate	Effective	Proposed	% increase in fees	Reasons for	Inco 201	ome 1/12		Income 2012/13	rising above 2%	Class
		charging	of Service	. jpo el enalgo	Date	itato	Date	Rate	& charges	change	Unit	Total	Unit	Total	inflation to	
												£000		£000	meet pressures	
		D	Recover costs	Copy of Legal Order package	01/04/2011	£3.40	01/04/2011	£3.40	0.0%	no change	0	0	0	0	0	) SR
		D	Recovery of cost	Protectes Species Advice to District Authorities (hourly rate)	07/10/2011	£20.00	07/10/2011	£20.00	0.0%				50	1	1	NB
		D	Recovery of cost	Specialist Ecological Planning Advice for District Authorities (hourly rate -	07/10/2011	£22.00	07/10/2011	£22.00	0.0%				40	1	1	NB
		D	2	Specialist Ecological Planning Advice for District Authorities (hourly rate, senior staff)	07/10/2011	£30.50	07/10/2011	£30.50	0.0%				4	0	0	) NB
	Sub-Total Sustainable Development											299		272	-33	,

- SP SA D SA SA SA SA Statutory Prohibi Statutory Arrange Discretionary (LC Statutory Prohibited
- age Statutory Arrangements
- Discretionary (LG Act 2003)

VAT Class Standard Rate (20% 4 Jan 2011)

ZR Zero Rated

NB Non Business

SR

ΕX Exempt

### 11. PROPERTY ASSET MANAGEMENT & DIRECTOR'S OFFICE- E&E - Review of Charges 2012/13

		Legal			2011	/12	201	2/13		Expected	Expected	Income	VAT
Ref.	Service Area	position on charging	Charging Objectives of Service	Type of charge	Effective Date	Rate	Effective Date	Proposed Rate	% increase in fees & charges	Income 2011/12 Total £000	Income 2012/13 Total £000	rising above 2% inflation to meet pressures	Class
EE3	PROPERTY ASSET MANAGEMENT Corporate Properties Staff Housing Smallholdings Oxford Castle site (opted) Any provision for parking a motorcar - garage etc	D D D	Recovery of full cost Recovery of full cost Recovery of full cost	Rents controlled by terms of the lease	01/04/2009 01/04/2009 01/04/2009	Various Various Various	01/04/2009 01/04/2009 01/04/2009	Various Various Various		292 142 48	298 142 50	0 -3 1	EX EX EX SR SR
	Sub-Total Property Asset Management									482	490	-2	
EE3-2	FACILITIES MANAGEMENT Admin Support Services	D	Recover costs Recover costs	Sale of Planprints - up to A1 size - up to A0 size - over A0 size Sale of Photocopies (per side) A4 - black & white A4 - colour A3 - black & white A3 - colour	01/04/2008 01/04/2008 01/04/2008 01/04/2011 01/04/2011 01/04/2011 01/04/2011	£7.90 £9.90 £14.80 £0.25 £0.30 £0.35 £0.40	01/04/2008 01/04/2008 01/04/2008 01/04/2011 01/04/2011 01/04/2011 01/04/2011	£7.90 £9.90 £14.80 £0.25 £0.30 £0.35 £0.40	0.0% 0.0% 0.0% 0.0% 0.0% 0.0%	0	0	0	SR SR SR SR SR SR SR
		D	Recover costs	Staff time responding to external requests for information (per hour)	01/04/2010	£40.00	01/04/2012	£40.00	0.0%	0	0	0	SR
		D	Recover costs	Sale of Publications - Various	01/04/2008	Various	01/04/2008	Various		1	0	-1	ZR
	Sub-Total Director's Office									1	0	-1	$\square$
EE5-5	Food with Thought	D	Cost of providing lunchtime meal.	<u>School Meals Service</u> (a) Meals Income - Pupils (b) Meals Income - Adults	01/09/2011 01/09/2011	£2.10 £3.00	01/09/2012 01/09/2012	£2.00 £3.00	-4.8% 0.0%	0 0	0	0 0	NB SR
	Sub-Total PAM, Director's Office, FWT									483	490	-2	

Legal Position on charging

SP Statutory Prohibited

SA Statutory Arrangements

D Discretionary (LG Act 2003)

#### VAT Class

SR Standard Rate (20% 4 Jan 2011)

ZR Zero Rated

NB Non Business

EX Exempt

#### 12. ADULT LEARNING - Customer Services - Review of Charges 2012/13

				l									1 1
		Legal			2011/	12	201	2/13		Expected	Expected	Income	VAT
Ref.	Service Area	position	Charging						% increase	Income	Income	rising above	Class
		on	Objectives	Type of charge	Effective	Rate	Effective	Proposed	in fees	2011/12	2012/13	2%	
		charging	of Service		Date		Date	Rate	& charges	Total	Total	inflation to	
										£000	£000	meet pressures	
EE5	OXFORDSHIRE CUSTOMER SERVICES												
	Adult Learning	D	To recover costs and	HIRE OF ADULT LEARNING PREMISES						5	F		
EE0-8	Adult Learning	D	develop an additional	For educational purposes						5	5	U	,
			income stream										
				For community groups:									
				Classroom/Adult Learning Lounge (max. 20 learners)	01/09/2010	£8.80	01/09/2010	£8.80	0.0%				EX
				Specialist workroom (e.g. woodwork, sewing machines,	01/09/2010	£22.00	01/09/2010	£22.00	0.0%				EX
				pottery) ICT Suite - including consumables (max. 12 learners)	04/00/0040	000.00	01/09/2010	000.00	0.0%				EX
				Hall, Gym, Lecture Theatre, Auditorium	01/09/2010			£22.00 £13.20	0.0%				EX
				Outdoors facilities	01/09/2010 01/09/2010		01/09/2010 01/09/2010	£13.20 £5.50	0.0%				EX
				Outdoors facilities with use of indoor changing facilities	01/09/2010			£5.50 £11.00	0.0%				EX
				Outdoors facilities with use of indoor changing facilities	01/09/2010	£11.00	01/09/2010	£11.00	0.0%				EX
				For non-commnity groups:									
				Currently there is a wide range of charges, and some									
				community groups are not charged.									
		D	To contribute towards the	ADULT LEARNING COURSE FEES						764	715	-64	L
			cost of the service	Personal & Community Development Learning:									
				Standard Courses	01/09/2010	£4.00	01/09/2010	£4.00	0.0%				EX
				Workshops	01/09/2010	£5.50	01/09/2010	£5.50	0.0%				EX
				Lip-Reading	01/09/2010	£2.00	01/09/2010	£2.00	0.0%				EX
				ESOL (English Speakers of Other Languages)	01/01/2010	£3.00	01/09/2010	£3.00	0.0%				EX
				Further Education:									
				Standard Courses	04/00/2000	NI/A	01/09/2010	N1/A					EV
				GCSE	01/09/2008 01/09/2010		01/09/2010	N/A £3.55	0.0%				EX EX
					51/03/2010	20.00	01/03/2010	25.00	0.0%				L^
				Overseas Learners - EFL, PCDL, FE	01/09/2010	£6.50	01/09/2010	£6.50	0.0%				EX
				Plus Groups - Standard Courses	01/09/2010		01/09/2010	£5.50	0.0%				EX
									2.070				
	Sub-Total Adult Learning	1								769	720	-64	

#### Legal Position on charging

SP Statutory Prohibited

SA Statutory Arrangements

D Discretionary (LG Act 2003)

#### VAT Class

SR Standard Rate (20% 4 Jan 2011)

ZR Zero Rated

- NB Non Business
- EX Exempt

#### 13. OXFORDSHIRE CUSTOMER SERVICES - Review of Charges 2012/13

	Legal			2011	12	201	2/13		Expected	Expected	Income	VAT
Service Area	position on charging	Charging Objectives of Service	Type of charge	Effective Date	Rate	Effective Date	Proposed Rate	% increase in fees & charges	Income 2011/12 Total £000	Income 2012/13 Total £000	rising above 2% inflation to meet pressures	Class
OXFORDSHIRE CUSTOMER SERVICES												
Money Management Payroll Control Learning & Development	SA D D	Recovery of full cost Recovery of full cost Recovery of full cost	Court of Protection income Provision of payroll services etc Fire prevention training						103 10 120	103 10 83	-2 0 -39	2 NB 0 SR 0 SR
Occupational Health Service	D	Recovery of full cost	Provision of service to outside bodies						1	1	0	) SR
Translation Service		Recovery of full cost	Translation services	01/04/2008	Various			-	12	12	0	) SR
Sub-Total Customer Services									246	209	-42	2
Cub Tatal Ulaborate & Tanana at				r					6 795	6 014		
Sub-Total Property Asset Management									483	490	-2	2
Sub-Total Adult Learning									769	720	-64	<u>با</u>
				1								
	Money Management Payroll Control Learning & Development Occupational Health Service Translation Service Sub-Total Customer Services Sub-Total Highways & Transport Sub-Total Highways & Transport Sub-Total Property Asset Management	Service Area     position on charging       OXFORDSHIRE CUSTOMER SERVICES	Service Area     position on charging     Charging Objectives of Service       OXFORDSHIRE CUSTOMER SERVICES     A       Money Management Payroll Control Learning & Development     SA       D     Recovery of full cost       Cocupational Health Service     D       Recovery of full cost     Recovery of full cost       Translation Service     D       Sub-Total Highways & Transport     Sub-Total Sustainable Development       Sub-Total Adult Learning     D	Service Area       position on charging       Charging Objectives of Service       Type of charge         OXFORDSHIRE CUSTOMER SERVICES       SA       Recovery of full cost       Court of Protection income         Money Management       SA       Recovery of full cost       Provision of payroll services etc         Payroll Control       D       Recovery of full cost       Provision of payroll services etc         Learning & Development       D       Recovery of full cost       Provision of service to outside bodies         Occupational Health Service       D       Recovery of full cost       Translation services         Sub-Total Customer Services       Image: Court of Protection income       Image: Court of Provision of payroll services         Sub-Total Highways & Transport       Image: Court of full cost       Image: Court of Protection income         Sub-Total Adult Learning       Image: Court of Protection income       Image: Court of Protection income         Sub-Total Adult Learning       Image: Court of Protection income       Image: Court of Protection income	Service Area       position on charging       Charging Objectives of Service       Type of charge       Effective Date         OXFORDSHIRE CUSTOMER SERVICES       SA Money Management Payroll Control Learning & Development       SA D D       Recovery of full cost Recovery of full cost       Court of Protection income Provision of payroll services etc Fire prevention training         Occupational Health Service       D       Recovery of full cost Recovery of full cost       Provision of service to outside bodies       01/04/2008         Sub-Total Customer Services       Image: Court of Protection income Provision of payroll services etc Fire prevention training       01/04/2008         Sub-Total Highways & Transport       Image: Court of Protection income Provision of service       01/04/2008         Sub-Total Property Asset Management       Image: Court of Protection income Provision of service       01/04/2008	Service Area       position on charging       Charging Objectives of Service       Type of charge       Effective Date       Rate         OXFORDSHIRE CUSTOMER SERVICES       SA       Recovery of full cost       Court of Protection income Provision of payroll services etc Fire prevention training       SA       Recovery of full cost       Court of Protection income Provision of payroll services etc Fire prevention training       Image: Court of Protection income Provision of payroll services etc Fire prevention training       Image: Court of Protection income Provision of payroll services etc Fire prevention training       Image: Court of Protection income Provision of services etc Fire prevention training       Image: Court of Protection income Provision of services etc Fire prevention training       Image: Court of Protection income Provision of services etc Fire prevention training       Image: Court of Protection income Provision of services etc bodies       Image: Court of Protection income Provision of services etc Provision of services       Image: Court of Protection income Provision of services etc bodies       Image: Court of Protection income Provision of services       Image: Court of Protection income Provision of service incourtiside       Image: Court of Prote	Service Area       position on charging       Charging Objectives of Service       Type of charge       Effective Date       Rate       Effective Date         OXFORDSHIRE CUSTOMER SERVICES       SA       Recovery of full cost       Court of Protection income Provision of payroll services etc Fire prevention training       Image: Court of Protection income Provision of payroll services etc Fire prevention training       Image: Court of Protection income Provision of service to outside bodies         Occupational Health Service       D       Recovery of full cost Recovery of full cost       Provision of service to outside bodies       O1/04/2008       Various         Sub-Total Lustomer Services       Image: Court of Protection income Provision of service to outside bodies       Image: Court of Protection income Provision of service to outside bodies       O1/04/2008       Various         Sub-Total Customer Services       Image: Court of Protection income Provision of service to outside bodies       Image: Court of Protection income Provision of service to outside bodies       Image: Court of Protection income Provision of service to outside bodies       Image: Court of Protection income Provision of service to outside bodies       Image: Court of Protection income Provision of service to outside bodies       Image: Court of Protection income Provision of service to outside bodies       Image: Court of Protection income Provision of service to outside bodies       Image: Court of Protection income Provision of service to outside bodies       Image: Court of Protection income Provision of service to outside bodies       <	Service Area       position on charging       Charging Objectives of Service       Type of charge       Effective Date       Rate       Effective Date       Rate       Proposed Rate         OXFORDSHIRE CUSTOMER SERVICES       SA Money Management Payroll Control Learning & Development       SA D       Recovery of full cost Recovery of full cost       Court of Protection income Provision of payroll services etc Fire prevention training       Image: Court of Protection income Provision of service to outside bodies       Image: Court of Protection income Provision of service to outside bodies       Image: Court of Protection income Provision of service to outside bodies       Image: Court of Protection income Provision of service to outside bodies       Image: Court of Protection income Provision of service to outside bodies       Image: Court of Protection income Provision of service to outside bodies       Image: Court of Protection income Provision of service to outside bodies       Image: Court of Protection income Provision of service to outside bodies       Image: Court of Protection income Provision of service to outside bodies       Image: Court of Protection income Provision of service to outside bodies       Image: Court of Protection income Provision of service to outside bodies       Image: Court of Protection income Provision of service to outside bodies       Image: Court of Protection income Provision of service to outside bodies       Image: Court of Protection income Provision of service to outside bodies       Image: Court of Protection income Provision of service to outside bodies       Image: Court of Protection income Provision of service to outside bodies       Image: Court of Prot	Service Area       position charging       Charging Objectives of Service       Type of charge       Effective Date       Rate       Effective Date       Proposed       % increase in fees & charges         OXFORDSHIRE CUSTOMER SERVICES       SA       Recovery of full cost       Court of Protection income Provision of payroll services etc Effective Date       Image: Court of Protection income Provision of payroll services etc Fire prevention training       Image: Court of Protection income Provision of payroll services etc Fire prevention training       Image: Court of Protection income Provision of payroll services etc Fire prevention training       Image: Court of Protection income Provision of payroll services etc Fire prevention training       Image: Court of Protection income Provision of service to outside bodies       Image: Court of Protection income Provision of service to outside bodies       Image: Court of Protection income Provision of service to outside bodies       Image: Court of Protection income Provision of service to outside bodies       Image: Court of Protection income Provision of service to outside bodies       Image: Court of Protection income Provision of service to outside bodies       Image: Court of Protection income Provision of service to outside bodies       Image: Court of Protection income Provision of service to outside bodies       Image: Court of Protection income Provision of service to outside bodies       Image: Court of Protection income Provision of service to outside bodies       Image: Court of Protection income Provision of service to outside bodies       Image: Court of Protection income Provision of service to outside bodies       Image: Court of Protection incom	Service Area       position on charging       Charging Objectives of Service       Type of charge       Effective Date       Rate       Effective Rate       Proposed Rate       % increase in fees & charges       income 2011/12         OXFORDSHIRE CUSTOMER SERVICES       SA       Recovery of full cost       Court of Protection income Provision of payroll services etc Learning & Development       SA       Recovery of full cost       Court of Protection income Provision of payroll services etc Fire prevention training       Image: Sa and Sa	Service Area       position on charging       Charging Objectives of Service       Type of charge       Feffective Date       Rate       Effective Date       Proposed Rate       % increase % infeese % charges       income 2012/13 Total £000         OXFORDSHIRE CUSTOMER SERVICES       X       Recovery of full cost       Court of Protection income Provision of payroli services etc Fire prevention training       Image: Service fire prevention training       Image: Service fire prevention training       103       103         Occupational Health Service       D       Recovery of full cost       Fire prevention training       Image: Service for payroli services of bodies       01/04/2008       Various       Image: Service for payroli service for payroli service for outside bodies       01/04/2008       Various       Image: Service for payroli service for payroli service for outside bodies       01/04/2008       Various       Image: Service for payroli service for outside bodies       01/04/2008       Various       Image: Service for payroli service for outside bodies       01/04/2008       Various       Image: Service for payroli service for outside bodies       01/04/2008       Various       Image: Service for payroli service for outside bodies       01/04/2008       Various       Image: Service for payroli service for payroli service for outside bodies       01/04/2008       Various       Image: Service for payroli service for payroli service for payroli service for payroli service for outside bodies       01/04/2008       Vari	Service Area       position on charging       Charging Objectives of Service       Type of charge       Fflective Date       Rate       Effective Date       Proposed       % increase in fees & charges       income 21/1/12 Total 5000       income 2%       income in fees & charges       income 201/1/12 Total 5000       income 2%       income 201/1/12 Total 5000       incom 201/1/12 Total 5000 <thincom 5000</thincom 

#### Legal Position on charging

- SP Statutory Prohibited
- SA

Statutory Arrangements Discretionary (LG Act 2003) D

VAT Class

SR Standard Rate (20% 4 Jan 2011)

Zero Rated Non Business

ZR NB EX Exempt

# 14. REGISTRATION SERVICES - CEO - Review of Charges 2012/13

Ref.	Service Area	Legal position on	Charging Objectives	Type of charge	2011 Effective	/12 Rate	201 Effective	2/13 Proposed	% increase in fees & charges	Expe Inco 201	ome	Inc	ected come 12/13	Income rising above 2%	VAT Class
		charging	of Service		Date	Date	Date	Rate		Unit	Total £000	Unit	Total £000	inflation to meet pressures	
	CHIEF EXECUTIVE'S OFFICE Registration Service	D	To raise revenue to cover the costs of the registration service	To licence approved premises for a three-year period	01/04/2010	£1,950.00	01/04/2010	£1,950.00	0.0%	29	57	29	57	-1	I NB
		D	To cover a proportioin of the costs	Marriage & Civil partnership fees at former Reg Marriage rooms Monday - Friday and Saturday 9.15am and 12 noon.											
		Banbury Bodic Bicester - Gart Didcot - Broad	Abingdon- Roysse Court (Mon -Fri) Banbury Bodicote House Bicester - Garth Park Didcot - Broadway Room Henley - Regatta Court Oxford - Tidmarsh Lane	01/04/2011 01/04/2011 01/04/2011 01/04/2011 01/04/2011	£170.00 £170.00 £170.00 £170.00 £170.00	01/04/2012 01/04/2012 01/04/2012 01/04/2012 01/04/2012	£180.00 £180.00 £180.00 £180.00 £180.00	5.9% 5.9% 5.9% 5.9%						EX EX EX EX EX	
		SA		RO Wed- Fri Dexter Room Tues-Fri Dexter Room Sat AM Wheatley - Shotover Room Witney - Windrush Rooms Total for all district Offices Total for all district Offices Total for all district Offices	01/04/2010 01/04/2011 01/04/2011 01/04/2011 01/04/2011 01/04/2011 01/04/2011 01/04/2011	£43.50 £100.00 £170.00 £170.00 £170.00 £170.00 £400.00 £490.00	01/04/2010 01/04/2012 01/04/2012 01/04/2012 01/04/2012 01/04/2012 01/04/2012 01/04/2012	£43.50 £110.00 £180.00 £180.00 £180.00 £180.00 £410.00 £500.00	0.0% 10.0% 5.9% 5.9% 5.9% 5.9% 2.5% 2.0%	164 172 134 485 140 6	7 17 23 82 56 3	164 172 134 485 140 6	7 19 24 87 57 3	0 2 1 3 0 0 0	0 EX 2 EX 1 EX EX 8 EX 0 EX 0 EX
			To raise revenue to cover the costs of the Redistration Service	Attended chapel Marriages at Approved Venues (9.00am to 5.00	01/04/2010 pm)	£83.50	01/04/2012	£83.50	0.0%	4		4		C	) EX
				Monday - Thursday Friday & Saturday Sunday & Bank Holiday	01/04/2011 01/04/2011 01/04/2011	£350.00 £400.00 £490.00	01/04/2012 01/04/2012 01/04/2012	£360.00 £410.00 £500.00	2.9% 2.5% 2.0%	108 860 117	38 344 57	108 860 117	39 353 58	0 2 0	) EX 2 EX ) EX
			To raise revenue to cover the costs of the Registration Service	Other Civil Ceremonies ( Naming Ceremonies, Vows, Partnership/Commitment Ceremonies) a Offices											
				Monday - Friday Saturday Sunday & Bank Holiday Individual Citizenship Ceremonies Group Citizenship Ceremony at County Hall	01/04/2011 01/04/2011 01/04/2011 01/04/2011 01/04/2010	£190.00 £210.00 £260.00 £140.00 £80.00	01/04/2012 01/04/2012 01/04/2012 01/04/2012 01/04/2010	£200.00 £220.00 £270.00 £150.00 £80.00	5.3% 4.8% 3.8% 7.1% 0.0%	0 24 16 17 926	0 5 4 2 74	0 24 16 17 926	0 5 4 2 74	0 0 0 0 -2	) SR ) SR ) SR ) SR 2 EX
			To raise revenue to cover the costs of the Registration Service	Other Civil Ceremonies (Naming Ceremonies, F Vows, Partnership/Commitment Ceremonies) a venues											
				Monday - Friday Saturday Sunday & Bank Holiday Individual Citizenship Ceremonies	01/04/2011 01/04/2011 01/04/2011 01/04/2011	£190.00 £210.00 £260.00 £200.00	01/04/2012 01/04/2012 01/04/2012 01/04/2012	£200.00 £220.00 £270.00 £210.00	5.3% 4.8% 3.8% 5.0%	4 5 12 0	1 1 3 0	4 5 12 0	1 1 3 0		) SR ) SR ) SR ) SR

#### 14. REGISTRATION SERVICES - CEO - Review of Charges 2012/13

Ref.	Service Area	Legal position	Charging		2011			2/13	% increase in fees		ome	Expected Income		Income rising above	VAT Class
			Objectives of Service	Type of charge	Effective Date	Rate	Effective Date	Proposed Rate	& charges	<u>201</u> Unit	1/12 Total £000	201 Unit	2/13 Total £000	2% inflation to meet pressures	
CEO4-8	Registration Services (cont'd)		To raise revenue to cover the costs of the Registration Service	Other Civil Ceremonies (Naming Ceremonies, R Vows, Partnership/Commitment Ceremonies) at approved by Oxfordshire County Council											
				Monday - Sunday/BH Saturday Sunday & Bank Holiday	01/04/2011 01/04/2011 01/04/2011	£350.00 £350.00 £350.00	01/04/2012 01/04/2012 01/04/2012	£360.00 £360.00 £360.00	2.9% 2.9% 2.9%	16 0 0	6 0 0	16 0 0	6 0 0	C C	) SR ) SR ) SR
				Civil Funerals	01/04/2010	£180.00	01/04/2010	£180.00	0.0%	32	6	32	6	c	ZR
I		D	To raise revenue to	Nationality Checking Service											
			cover the costs of the Registration Service	Adult ( single application) Child under 18 who applies separately to parents	01/04/2011 01/04/2011	£60.00 £30.00	01/04/2012 01/04/2012	£65.00 £35.00	8.3% 16.7%	668 98	40 3	668 98		2	2 SR 0 SR
1		SA	To raise revenue to cover the costs of the	Certificate Fees											
			Registration Service	Births, Deaths& Marriage Certificates on day of registration from a current register from a deposited register	01/04/2010 01/04/2010 01/04/2010	£3.50 £7.00 £9.00	01/04/2010 01/04/2010 01/04/2010	£3.50 £7.00 £9.00	0.0% 0.0% 0.0%	39,798 9,012	139 81	39,798 9,012		-3	EX
				Short Birth Certificate on day of registration from a current register from a deposited register	01/04/2010 01/04/2010 01/04/2010	£3.50 £7.00 £9.00	01/04/2010 01/04/2010 01/04/2010	£3.50 £7.00 £9.00	0.0% 0.0% 0.0%	46	1	46	1	C	EX EX EX
		SA		Searches in indexes General Search	01/04/2010	£18.00	01/04/2010	£18.00	0.0%						EX
		SA		Marriages and Civil Partnership Notice of Marriage/Civil Partnership (for 1 person)	01/04/2010	£33.50	01/04/2010	£33.50	0.0%	4,797	161	4,797	161	-3	B EX
				Commemorative Certificates	01/04/2010	£5.00	01/04/2010	£5.00	0.0%	273	1	273	1	C	SR
				Certificate fees are Statutory Fees and no notificate increases for 2011/12 have been received to date.	on of fee										
				*NB £3.50 is already included in fees for Registratio Approved Venue ceremony fees, but couples may than one and these are charged at £3.50.											
	Sub-total Registration										1,212		1,235	-1	.

CA7

#### Legal Position on charging

SP Statutory Prohibited

SA Statutory Arrangements

D Discretionary (LG Act 2003)

#### VAT Class

SR Standard Rate (20% 4 Jan 2011)

ZR Zero Rated NB Non Business

Exempt ΕX

Page 283

#### 15. CHIEF EXECUTIVE'S OFFICE - CEO - Review of Charges 2012/13

	Service Area	Legal			2011	12	201	2/13	% increase	Expected	Expected		Income	VA
Ref.		position on charging	Charging Objectives of Service	Type of charge	Effective Date	Rate	Effective Date	Proposed Rate	in fees & charges	Income 2011/12 Total £000		ome 2/13 Total £000	rising above 2% inflation to meet pressures	Cla
CEO4	Law & Governance													
	Legal Serivces													
	Legal Services	SA & D	Recovery of full cost	Sec106 and other legal charges	01/04/2011	£170.00	01/04/2011	£170.00	0.0%	127		250	120	) S
	Legal Services	D	Recovery of full cost	Work for outside bodies	01/04/2011	-	01/04/2011	-	-	9		4	-5	5 S
	Democratic Services													
	Education appeals (Admissions)	D	Recovery of full cost	Work for outside bodies (Academies) For first appeal of each day per school For each subsequent appeal per day	20/12/2011 20/12/2011	£100.00 £70.00	01/04/2012 01/04/2012	£100.00 £70.00	0.0% 0.0%	0		6	6	6
	Education appeals (Exclusions)	D	Recovery of full cost	Work for outside bodies (Academies) For each exclusion (up to 25 hours work) Rate per hour if it takes more than 25 hours	20/12/2011 20/12/2011	£1,050.00 £34.00	01/04/2012 01/04/2012	£1,050.00 £34.00	0.0% 0.0%	0		1	1	I
CEO5	Strategy & Communications													
	Communications & Marketing	D	Recovery of full cost	Marketing services	01/04/2011	-	01/04/2011	-	-	5			-5	5 SF
	Sub-Total Chief Executive's									141		261	117	_
	Sub-Total Registration									1,212		1,235	-1	
τοτα	AL CHIEF EXECUTIVE'S OFFICE				1	1				1,353		1,496	116	.T

Legal Position on chargingSPStatutory Prohibited

SA Statutory Arrangements

D Discretionary (LG Act 2003) **VAT Class** SR ZR

Standard Rate (20% 4 Jan 2011)

Zero Rated

NB EX Non Business

Exempt

# **Review of Charges – Library Service – Concessions Matrix**

	Photocopying Charges	Charges for Overdue Books	Reservation Charges – books and audio books	Reservation Charges - other audio visual items	Charges for audio visual hire services
Under 5's		Exempt	Exempt	Concessions	
Under 18's		Concessions	Exempt	Concessions	
Children in Public Care & Foster Carers		Exempt	Exempt	Concessions	Exempt for audio books only
Childminders		Exempt			
People with disabilities	Exempt	Exempt	Exempt #	Concessions	Exempt (except for DVDs in highest price band)
Housebound	Exempt	Exempt	Exempt	Exempt	Exempt
Unemployed			Concessions		
		Exempt if borrowed from a mobile library			

# for audio book reservations only, but proposal to extend to book reservations (especially for large print books)

Page 286

This page is intentionally left blank

# **OXFORDSHIRE COUNTY COUNCIL**

# THE CAPITAL STRATEGY 2012/13 to 2022/23

Page 1 of 26

# **DOCUMENT INFORMATION**

# **VERSION HISTORY**

The table below outlines the high level changes that have been made to each version of this document and who made them:

Version	Notes	Changed by & Date	Completed
1	Draft prepared by Arzu Ulusoy- Shipstone in consultation with Directorates	30 <sup>th</sup> Sep- 22 <sup>nd</sup> Nov 2011	$\overline{\mathbf{v}}$
2	Capital & Asset Programme Board	5 <sup>th</sup> October 2011	
3	Consultation with Cllrs Jim Couchman & Keith Mitchell	20 <sup>th</sup> Nov- 2 <sup>nd</sup> Dec 2011	
4	Capital Investment Board	6 <sup>th</sup> December 2011	
5	Scrutiny Meeting	15 <sup>th</sup> December 2011	

There may be further revisions to this document given the number of ongoing consultations and reviews.

# SIGN OFF

Accepted by: The Cabinet

17<sup>th</sup> January 2012

Approval by: The Council

7<sup>th</sup> February 2012

# **REVIEW DATE**

This document will be reviewed yearly from the date of approval.

# THE CAPITAL STRATEGY- 2012/13 to 2022/23

# 1. Introduction

- 1. The Capital Strategy sets out the County Council's capital investment plans and explains how capital investment contributes to the Council's Vision and Priorities. It shows how the Council prioritises, targets and measures the performance of its limited capital resources. It also shows how the Council intends to maximise the value of its investment to support the achievement of its vision and priorities. It provides the framework for determining capital spending plans and the effective use of capital resources.
- 2. This Capital Strategy, despite the challenging economic and financial environment, emphasises the significant contribution that the capital programme can make in delivering corporate priorities and in bringing benefits for wider communities. It seeks to ensure that resources are used in the most efficient way and they support the Council's objectives most effectively. It sets out a robust, relevant and sustainable financial policy and strategy that aim to get most out of the scarce capital resources over the next five to ten years.

# 2. The Vision for Oxfordshire and Council's Strategic Objectives

3. The Vision for Oxfordshire is set out in the Sustainable Community Strategy, Oxfordshire 2030:

"By 2030 we want Oxfordshire to be recognised for its economic success, outstanding environment and quality of life; to be a place where everyone can realise their potential, contribute to and benefit from economic prosperity and where people are actively involved in their local communities."

- 4. The County Council has four strategic objectives:
  - better public services,
  - world class economy,
  - healthy and thriving communities, and
  - environment and climate change.

There is also the cross-cutting theme of breaking the cycle of deprivation, which focuses on reducing the gap between the most and least affluent, targeting areas where resources are most needed.

5. The County Council manages a significant capital investment portfolio, which addresses the priorities identified within the Asset Strategy, the Corporate Asset Management Plan (CAMP) and the Local Transport Plan (LTP).

# 3. Delivering Corporate Priorities through Capital Investment in a Challenging Financial Environment

# 3.1. National Picture

#### **3.1.1. Current Economic Conditions**

- 6. Although the national economic policy objective is to achieve strong, sustainable and balanced growth, the UK's economic outlook has worsened given the changing projections for growth for the world economy. The problems surrounding the Eurozone countries make the UK vulnerable to recession. The internal housing market is still slow due to viability issues experienced by developers across the country. Recovery in employment levels could take up to 5 years and it is expected that the move towards a more balanced economy is going to be hard and long.
- 7. These conditions place a higher demand on public services and significantly affect the level of resources available for capital investment. The Council continues to experience a reduction in the capital receipts profile and delays in the delivery of the disposal programme. In common with other authorities, the Council is also witnessing increasing demands from developers to reassess the need for contributions for infrastructure secured through planning obligations (S106) and to review the terms applied to these contributions.

#### 3.1.2. Local Government Finances

- 8. The Comprehensive Spending Review (CSR2010) introduced reductions of 28% in real terms to local authority settlements over the review period. Capital funding to local authorities was also reduced by 45%. The cost of borrowing for local authorities increased by nearly 1%. These changes meant that the size of the capital programmes has reduced significantly. The reduction in revenue budget allocations makes it difficult for the Council to increase its prudential borrowing provision significantly. Similarly, the increased cost of revenue financing impacts on the decisions on the level of capital spend. This is because, it affects the value for money assessment of schemes that are being delivered or proposed as part of the implementation of the business strategy.
- 9. Local Authorities are further challenged *to tighten* their asset management strategies. As a major owner and occupier of property, local authorities are required to justify holding land and buildings and to dispose of assets that are surplus to requirements. This places further pressure on local authorities to sell major assets. At the same time, the reduction in funding and the Big Society agenda are generating pressure for the Council to transfer assets to local community organisations especially where there is a risk that the service will be discontinued without the transfer.
- 10. On the other hand, the CSR2010 announced a significant devolution of financial control to local authorities and removed ring fencing around many resources. The Government is planning to roll out the community budget model across the country as a way of bringing different national and local funding strands together into a single local funding pot in order to enable various different agencies to work together. This approach brings further flexibility to the use of resources and helps deliver services

Page 4 of 26

Annex 5

more cheaply through a joined-up approach in service delivery. It is likely that this model will have an influence on how capital allocations will operate in the near future.

11. The Local Government Resource Review (LGRR) is also underway. The new local government finance system based on relocalising business will substantially replace the current Formula Grant allocations. It aims to give local authorities the ability and incentives to increase economic development in their areas. Authorities are being encouraged to pool and align funding to tackle difficult cross-cutting issues within an area, to improve the coordination of development and to deliver better outcomes. A number of new financial instruments and tools for infrastructure financing are currently being introduced by the national government. The common feature of these instruments is their link with future income streams or underlying assets that necessarily require long-term capital investment planning. These new instruments combined with the introduction of a "general power of competence" will significantly change the funding composition of the Council's medium to long-term capital investment plan.

# 3.2. Local Picture

#### 3.2.1. Population

- 12. The County is facing significant demographic pressures. Oxfordshire's population was around 635,500 in 2008 and 648,000 in 2010. It is the most rural county in the South East region; almost 40% of Oxfordshire's population lives in rural areas, a similar proportion lives in or around the market towns<sup>1</sup>, whilst one quarter of the county's population lives in the City of Oxford. The population is ageing with substantial recent growth in the number of people aged 85 and over.
- 13. It is forecast that Oxfordshire's population could grow to 675,000 by 2018.<sup>2</sup> There could be 736,500 people living in the county by 2033, 16% more than in 2008. The number of very elderly people (85 years plus) is expected to increase by almost 40% by 2018, and to more than double by 2033 with one in four requiring intensive support from the social and health care system. It is expected that there will be an increase in the number of clients with learning disabilities as well as an increase in this client group's life expectancy. In addition, the increase in fertility rates in the existing population residing in existing housing will lead to an increase in the number of children requiring school places. This will result in an erosion of existing and forecast spare capacity in many primary schools and in time, secondary schools.

#### 3.2.2. Economic Development and Housing Growth

14. The Council and its partners have successfully delivered the Local Investment Plan (LIP) and established a Local Enterprise Partnership (LEP) for Oxfordshire. They also work together to deliver the first Strategic Infrastructure Framework for the County. Both the LIP and the LEP identify a number of spatial priorities for the next five to ten

<sup>&</sup>lt;sup>1</sup> This includes all wards for Banbury, Bicester, Kidlington, Didcot (+hagbourne and Harwell wards), Henley, Thame, Wallingford (North and Cholsey and Wall. South), Abingdon, Wantage, Grove, Faringdon, Carterton, Chipping Norton and Witney). The ward figures are taken from the 2009 ONS mid-year estimates. <sup>2</sup> Office for National Statistics, 2008 based Sub-national Population Projections. May 2010

Annex 5

years. These include Science Vale UK (becoming a National Centre of Excellence for Science and Innovation), Bicester (delivering an international exemplar of sustainable development) and Oxford (sustaining a world-class centre of education, research and innovation). They also place "investing in the transport and communications infrastructure" at the heart of the long-term strategy to achieve sustainable economic growth.

CA7

- 15. Oxfordshire will experience significant housing growth over the next fifteen to twenty years. Growth points have been designated within the county at Oxford and Didcot. Bicester (through the identification of North West Bicester as a location for an Ecotown) and Grove/Wantage are other county towns where major housing growth is planned.
- 16. Initial analysis of long-term infrastructure implications of future growth shows that significant investment in schools and transport infrastructure will be required. In addition, considerable investment in extra care housing, community facilities, green infrastructure and recreational resources is needed. It is not yet clear what scale of investment will be required by our partners responsible for health and utilities infrastructure.
- 17. As is the case for all Spatial Planning and Infrastructure Partnership partners, the Council faces challenges in managing this growth in a way that both meets economic, housing and regeneration pressures and provides sufficient infrastructure. The increased housing development, population growth and aging profile create demands both for infrastructure investment and better quality public services, while at the same time there is a significant reduction in the available capital funding at national and local level. Other major considerations include the protection of the environment and responding to the challenges of sustainability.
- 18. In this context, the Council needs to balance the considerable investment needed in infrastructure to meet the pressures on essential services such as schools, highways and transport, waste and extra-care housing provision with the need to make significant savings through the implementation of the new asset strategy. One of the key challenges in the medium term therefore is to make best use of limited resources to fund, forward plan and implement growth effectively.

#### 3.2.3. Standard of Living

- 19. Oxfordshire is a diverse and changing county with Areas of Outstanding Natural Beauty, the green belt and areas of significant housing and commercial development. It has a modern and prosperous economy, which demands a highly skilled workforce and well-developed infrastructure. Many residents enjoy a high standard of living and a good quality of life, supported by high quality County Council services.
- 20. There is, however, a significant shortage of affordable housing across Oxfordshire and pockets of relative deprivation where residents have lower wages and low skills. In these areas there is poor housing, young people do not fulfil their potential at school and older people have poorer health than most. These pockets of the county's population derive little benefit from its economic success.

Page 6 of 26

21. One of the key aspects of the County Council's corporate plan is to narrow the gap between the most disadvantaged people and communities. The overall challenge is to reduce inequalities and break the cycle of deprivation by addressing the regeneration needs of disadvantaged groups and communities.

CA7

# 3.3. County Council's Infrastructure and Asset Base

22. The County Council has a wide range of infrastructure and property assets including schools, offices, highways depots, roads, bridges, park and ride sites, waste recycling centres and county farms. The Council's capital assets were valued at £1,516.4m in the 2010/11 Statement of Accounts. The summary of the balance sheet is set out in the table below.

Category	Net Book Value
	£m
Intangible Assets	3.5
Land & Buildings	1,088.7
Assets Under Construction	22.3
Surplus Assets	1.7
Vehicles & Plant	83.1
Infrastructure	311.3
Investment Properties	4.8
Assets Held for Sale	1.0
TOTAL	1,516.4

23. This total excludes roads and bridges. It is estimated that the depreciated replacement cost for highways assets is £4.9bn, £4.3bn of which relates to carriageways.

#### 3.3.1. Non-Schools Property Infrastructure

24. The new Property Asset Strategy (2012/26) brings significant change to the way the Council's assets are managed. This is a necessary response to the business efficiency agenda, growth pressures, sustainability and environmental drivers and new work patterns. The Council's Asset Policy Objectives are set out below.

Objective 1	Aim to reduce the size of the property portfolio by 25%, contributing to MTFP savings targets
Objective 2	Change the portfolio to support and enable locality working
Objective 3	Increase co-location of services and sharing with partners and community organisations to improve service delivery and reduce costs
Objective 4	Put in place property that is fit for purpose and supports corporate priorities and service business model
Objective 5	Reduce energy consumption and avoid or reduce tax liabilities

Annex 5

25. The Council's Asset Management Plan reports a £77m repair and maintenance backlog. Only 45% of the overall asset portfolio, composed of approximately 830 properties, is fit for purpose. The Plan includes a number of new asset programmes which require up-front investment where the scale of investment and the pay-back period are currently uncertain. The medium to long term vision for the office estate is likely to involve further consolidation. The challenge is to reduce the size of the portfolio and reconfigure it in a way that is strategically driven, affordable and enables and facilitates service change. In addition, the ownership composition of the portfolio presents challenges in terms of benefit realisations and timely delivery.

#### 3.3.2. Schools Infrastructure

- 26. One of the key investment challenges for the Council is the rapid and substantial growth in demand for primary school places forecast over the period 2011/12 2016/17 in Oxford City, Witney, Wantage and Henley in particular. Although, there remain surplus school places across the secondary schools estate, a general demand for secondary places is likely to emerge from 2015/16 onwards given earlier pressures in some areas due to the mis-match between available places and the demand pattern.
- 27. The Council, working with the schools, the Schools Forum and other partners, is committed to improving educational attainment and to deliver a consistently high standard of outcomes for students. However, this improvement agenda is going to be delivered in a different way given that revenue funding reductions will have an impact on matters related to schools' improvement and organisation.
- 28. The future shape of the education sector is still uncertain as the policy framework continues to evolve and a new market develops. Free Schools and Academies<sup>3</sup> proposals will influence the Council's strategy around how investment is shaped across the schools' estate in the medium to long-term. Over the coming years, the Council will shift away from being the direct provider of education towards being a commissioner.
- 29. There will be new models of school organisation including the creation of more federations, trusts and academies and other arrangements that generate greater collaboration between early years, primary, secondary and post-16 providers. These models will be encouraged as a means of improving the educational experience of children and young people. These changes to school organisations are likely to have an impact on the required school infrastructure and lead to the use of available capital funding to support more collaborative working among schools and other education partners.
- 30. It is difficult to predict the changes to future years' local government finance settlements for local authorities in this area given the ongoing education capital review. However, the Education White Paper clearly states that national priorities are to address the poor condition of the existing schools estate and to provide sufficient places to meet the predicted increase in the number of school age children. The Council intends to use the majority of this allocation to address the basic needs

<sup>&</sup>lt;sup>3</sup> The Academies Act 2010 indicates that liability of principal or interest on debt cannot be transferred to academies. This means that the Council's level of debt will remain the same irrespective of the number of schools that convert to Academies. However its asset value will decrease.

Annex 5

pressure. It will also use the additional resources arising from the recent change in the distribution of capital resources between local authorities and schools. These resources are primarily used to address needs with respect to the condition of the schools' infrastructure with a strong emphasis on and alignment to the Health & Safety, Energy Reduction and Basic Needs Programmes.

## 3.3.3. Transport Infrastructure

- 31. The Council has a statutory responsibility to maintain the transport infrastructure in a safe condition. The Transport Asset Management Plan identifies the need to develop a more detailed network hierarchy for maintenance given that the current investment level only sufficient to manage a decline in the condition of the infrastructure. Reductions in capital funding will add to the existing maintenance backlog and there will be a consequential increase in the demand for reactive maintenance and in the cost of repairs.
- 32. The Council also aims to create an efficient and effective highway network, maximising access to education, employment and other services, reducing congestion, carbon emissions and other environmental impacts, and supporting growth and development. The Local Transport Plan (2011/30) stresses that a substantial level of investment in transport infrastructure and services is needed to support the new developments planned in local development frameworks. It identifies major packages of transport investment to support growth and development at Science Vale UK and Eco-Bicester, along with several other major development locations.
- 33. The significant level of cuts in capital settlements means that the majority of the funding will be used for structural maintenance schemes for the foreseeable future. The reduced availability of other capital funding places increased importance on using developer contributions to help deliver the highest priority needs while taking into account the flexibility of the funding. The challenges in this area mean that early delivery will focus on schemes that can be fully funded or are needed to support development sites that are ready to be delivered.
- 34. In the long term, the strategy needs to focus on the effective use of new financial instruments and frameworks to secure the necessary funding. The government will be consulting on the creation of "Local Transport Consortia". It is proposed that decisions on funding for local transport improvements, including major projects, will be devolved to these new bodies. It is also proposed that each consortium will be made up of "a number of LEPs and their constituent local authorities". This initiative will be very important in the future development of the Council's funding strategy for the major transport schemes.

#### 3.3.4. Business Strategy Implementation and Service Transformation

#### Transforming Adult Social Care

35. Another key challenge for the Council is to enable the development of extra care housing (ECH) throughout the County. The changes to the HCA's grant regime have significantly reduced the funding envelope for delivering ECH across the sector. These reductions in HCA capital subsidy put local authorities under more pressure to either

provide direct capital contribution or free land (or less than best value disposals) in order to meet the need for more affordable housing.

- 36. The Council targets the provision of 30 units of residential accommodation per annum for adults with physical disabilities. There is an ongoing need for purpose built premises for adults with learning disabilities, and for mental health housing. The Council's strategy in relation to social care for older people also means that health and social care sectors need to work together, both to stop people going into hospital unnecessarily and to provide alternatives to staying in hospital as soon as the patient is medically fit to leave.
- 37. These service areas are already under pressure from the aging population and housing growth and are further affected by the self-directed support, personalised care/ prevention agendas, and by related major service transition. Programmes are being developed or implemented to provide an increased level and a wide range of support to enable people to remain in the community. This means that these services will also be subject to a comprehensive review of systems and processes to support future working practices. Investment in those systems and processes is likely to be required in the near future.
- 38. In order to support the promotion of independence and enabling people to live full and successful lives there may need to be further work carried out on local community assets (Health & Wellbeing Centres) in order to provide appropriate facilities to deliver the Council's strategy. This is likely to be a key feature for all client groups. Capital investment may be required in the form of acquisition of land for development or funding to part-fund the build costs or adaptations to an existing property.

#### Waste Management

39. Waste Management is continuing to face a period of rapid and radical change on a national level due to European Legislation, government targets, public expectations and the tighter financial environment. The Council is working through the Oxfordshire Waste Partnership to revise the Oxfordshire Joint Municipal Waste Management Strategy in light of our success in diverting waste from landfill and increasing recycling and composting. The Council has recently procured a residual waste treatment contract to direct waste away from landfill and has already secured major private sector investment in new technologies to treat food and garden waste. The success of district council kerbside collection schemes has enabled the Council and its partners to agree a new HWRC strategy and the priority for the future is to ensure that the Household Waste Recycling Centres (HWRCs) are well located to close to the largest urban areas whilst minimising the number of facilities. Investment is required to help minimize the impact of increasing landfill tax, deliver revenues savings and ensure that our HWRC network remains fit for purpose.

#### Youth Services

40. The approach to the delivery of non-statutory youth services to young people has changed significantly. There is a shift towards funding more targeted youth support rather than universal services in all areas. This more streamlined service is largely managed through the Early Intervention teams delivered in seven hubs and through a

Page 10 of 26

Annex 5

small number of satellite centres; located mainly in centres of higher need and deprivation, with an outreach aspect to areas further afield. The Council seeks to facilitate community led solutions in areas where it is no longer funding provision. Each community has the opportunity to deliver individually tailored services which may or may not involve council assets.

#### Library Services

41. Another key area of service transformation is Libraries. The Council is currently looking for new ways of developing sustainable local library services based on a model of provision which focuses on the reading, learning and information needs of customers, now and in the future. The delivery of this new model involves the provision of library hubs in the main town and key rural areas, using technology to modernise the service, exploring commercial or community partnering opportunities and delivering mobile or community based services from existing or alternative community buildings such as children's centres, community centres, schools, and health centres.

#### Broadband Infrastructure

42. Significantly improving broadband infrastructure and therefore speeds in rural areas will contribute to the achievement of corporate and service priorities. The Council aims to ensure the development, availability and the use of affordable, accessible and appropriate superfast<sup>4</sup> broadband infrastructure to 90% of premises in Oxfordshire by 2015. This will ensure that Oxfordshire becomes a digitally inclusive county with residents and businesses able to access and use broadband and other digital media for a range of purposes. The Council has recently been allocated £3.86m to support the deployment of superfast broadband in the county.

#### Fire & Rescue Service

43. The key investment priority for the service is to achieve a resilient command and control facility with increased efficiency and reduced long-term costs. The Council aims to maximise the use of technology to improve both functionality and capacity, and to create efficiencies through a collaborative approach. The Council is also exploring opportunities for reproviding relatively older fire stations and addressing the increasing demand on infrastructure based on the changing demographics and projected housing growth.

#### 3.3.5. Energy Consumption, Environmental Sustainability and Climate Change

44. The Council started to develop and implement its long-term strategy early to address its carbon emissions through the Carbon Management Programme. It is investing in improvements to street lighting and energy conservation schemes across the county. The driver for change has been crystallised through changes to the Carbon Reduction Commitment scheme announced in the Spending Review 2010 changing it from a trading scheme to a straightforward tax on energy consumption, and the immediate and forecast increase in the cost of energy consumption. A new delivery model that will

<sup>&</sup>lt;sup>4</sup> The superfast broadband is defined as speeds of at least 24Mbps.

embed energy efficiency and resilience to external markets across the Council is emerging in response to these drivers.

CA7

- 45. It is clear from the initial analysis that achieving a level of reduction which will eliminate a possible additional tax pressure and increased costs for the Council will require further investment in the Council's assets and activities that result in increased carbon emission (property, street lighting, travel and waste). The enlarged programme is likely to focus in particular on improving the performance of the property portfolio and the street lighting infrastructure. The Council is also to working with the Schools Forum to devise a funding strategy for the further expansion of this programme to the schools estate.
- 46. Another fundamental challenge is to deliver infrastructure that is resilient and responds effectively to the challenges of climate change through the sustainable design and construction of new developments. The Council is committed to enhancing the environmental sustainability of building infrastructure by achieving as a minimum the BREEAM (Very Good) Standard for its new-build portfolio. It is also committed to improving the environmental performance of its existing infrastructure through investing in innovative solutions that will reduce energy use, water use, and waste, improve energy efficiency, increase the proportion of energy generated from renewables and minimise environmental pollution or the likelihood and impact of flooding.

# 4. Capital Strategy - Use of Capital Resources

- 47. It is of the utmost importance that the Council's limited capital resources are managed effectively given the picture described above. Also of utmost importance is the task of successfully managing the Council's assets and infrastructure base, and managing growth and developing related infrastructure provision in timely manner.
- 48. The Council ensures its effectiveness in this area by
  - Allocating capital resources in line with corporate objectives and priorities and considering what outcomes can be achieved by a particular project and how effectively it uses corporate capital resources;
  - Using capital resources prudently and flexibly in line with the agreed capital funding strategies to ensure their affordability, longevity and sustainability;
  - Providing contingencies across the capital programme to manage the resources pressure arising from housing growth and uncertainties related to ongoing service transformations.

# 4.1. Central Government Settlements

49. The Council is committed to achieving more flexible use of settlement allocations. This flexibility is key to achieving the most effective use of capital resources and key to generating efficiency savings for local areas by increasing the potential for multi agency working. In order to achieve this, all capital programmes have been brought together and the overall capital programme is now owned corporately. The determination of priorities for the overall capital programmes is very transparent and broad member engagement is at the heart of the decision-making process.

Annex 5

- 50. Where formulaic allocations and grants are issued as "not ring-fenced", the Council uses the opportunity to allocate these resources in line with the Council's priorities based on this capital strategy and the underpinning asset management plans. The residual amount of ring-fenced or earmarked funding received from central government in the form of grant and borrowing approval continue to be used for the purposes for which it is issued.
- 51. The Council is also looking for opportunities to use some strategic programme allocations in more flexible ways where local needs/pressures also represent a national issue. In this context, the Council has been successful in using all of the formulaic basic needs settlement and other resources from the schools capital funding to respond to the increasing demand for school places due to changes in demography and parental choice. However, the Council recognises that such flexibility is and always will be within the discretion of the funding body and will continue to work with the relevant government departments to look for such opportunities for further flexibility. In particular, the Council considers pursuing this approach as an important part of its strategic response to meeting and containing demographic pressures.
- 52. The Council is also critically observing the impact of community based budgeting on central government allocations. It is observing how strategic programmes and settlement allowances and their future operation will be influenced by this agenda. It is likely that this approach will enable the Council to progress with its own localities investment agenda subject to the scale and timing of the forthcoming funding provision.

# 4.2. Usable Capital Receipts

- 53. Council policy is to treat capital receipts as a thoroughly corporate resource, not automatically allowing the originating service to utilise them. The Council seeks to maximise capital receipts from the disposal of surplus land and buildings, unless another option gives greater overall benefit. This approach will stay firmly in place while it is likely that there will be increased pressure to sell major assets and reduce the size of the property portfolio.
- 54. Although services can still make a case for the replacement of an asset, the Council, in principle, does not support the ring-fencing of capital receipts for the re-provision of assets. This is due to the fact that the Council's Business Strategy requires a rationalisation of the asset base to help deliver the targeted level of savings in the Business Strategy between 2010/11 and 2014/15. This is in order to
  - encourage a case to be made for joint proposals, where the use of assets benefits more than one service area;
  - influence and challenge, in a firm manner, business cases for service re-provision based on ring-fenced capital receipt funding;
- 55. The Capital Investment Board will continue to consider each case on its merits. This is particularly important when current economic conditions do not favour the disposal of assets and proposals based on ring-fencing assets on an individual basis are likely to have viability and cash flow problems from the start.

Page 13 of 26

56. The new asset strategy determines the detailed policies around disposal of the Council's property assets, including school buildings.<sup>5</sup> As the Big Society agenda redefines the state's relationship with communities and looks for ways of empowering communities to be independent and self-sufficient. The Council also needs to think about how it can leverage and direct its capital assets to communities. Whilst the Council supports this approach in principle, its challenge in this area is to design ownership vehicles that can ensure sustainable solutions and take into account current liabilities. The Council will work with its partners to develop mutually beneficial and sustainable solutions by undertaking 'joined up' reviews of assets, by assessing how proposals meet local needs and generate value for those communities and by analysing any associated risks.

# 4.3. Prudential Borrowing

- 57. The Council has established a strong links between the use of prudential guidelines and the delivery of its Business Strategy. It is currently using funding under prudential guidelines for two categories of expenditure:
  - capital investment which will result in future revenue savings; the cost of borrowing is met from these savings by services. Examples include Energy Conservation and the ECH programmes. In such cases, the specific prudential borrowing provision is considered as ring-fenced subject to the end of year financing strategy.
  - capital investment where the Council has a significant unmet capital need; a decision can be taken for capital investment to be funded by borrowing. In such circumstances, the borrowing is repaid corporately from revenue over a number of years and therefore treated as a thoroughly corporate resource.
- 58. The Council's policy is to utilise unsupported borrowing to finance capital investment where there is a clear proven need and where this borrowing does not result in unacceptable increases in Council Tax levels. Currently, under prudential guidelines, the revenue implications of every initiative are taken into account when estimating affordability of these proposals. As part of its medium term planning process the Council also evaluates the relative merits of funding revenue or funding capital proposals. In the case of capital proposals it ensures that there is on-going revenue funding available to meet the impact of any additional borrowing requirements.
- 59. The Council also uses prudential borrowing as part of its strategic response to meet and contain demographic pressures. In 2008/09, The Council approved £25m additional prudential borrowing to respond to the investment need in services not receiving capital settlement from central government. This was to ensure that the Council was able to strike a better balance between those needs arising from changing service priorities and those arising from changes/shifts in the demographic picture.

<sup>&</sup>lt;sup>5</sup> The overall details of the policy may be affected by the Land Transfer Scheme Regulations. Local authority owned land that is no longer used for maintained schools to be transferred for the use of an Academy or Free School. The Secretary of State has the power to transfer the land if it is required from a local authority if that land has been used for the purposes of a maintained school in the last 8 years. If the local authority is already using the land for another purpose, the land can still be transferred.

60. The Council may also take up additional borrowing to replace low capital receipts or to deal with the timing issues in funding infrastructure. Although interest rates are low at the moment, this option would still mean an increase in revenue costs from paying interest on the additional loans. Additionally, interest rates are likely to rise in the medium to long term. Therefore, a prudent strategy for increased prudential borrowing on an invest-to-save basis is currently being employed to deal with the immediate pressures on capital resources.

# 4.4. External Funding and Project Specific Grants

- 61. The Council will try wherever possible to influence investment through the targeted use of its limited capital resources to lever in other investment to meet its objectives. However, the Council is clear that projects that may bring in further investment will only be supported if they meet the Council's priorities and objectives.
- 62. Once secured, the Council uses these external resources for the purposes for which they are issued as per the guidance and conditions determined by funding providers. The Council also evaluates long-term implications of accepting any external funding provision, in particular on its revenue budget and allows such projects to proceed only if they are affordable and demonstrate value for money.
- 63. The Council has benefited from this approach by securing approval for £5m Local Sustainable Transport Fund (LSTF) from the Department for Transport and approval for its Local Investment Plan (LIP) from the Homes and Communities Agency. The secured LSTF, with £3 million match funding from the Council, covers the extension to Thornhill Park and Ride car park, an extension to the London Road bus lane to Green Road Roundabout, pump-priming new bus services, improving conditions for cyclists, pedestrians and bus users between Thornhill and the hospitals, and promoting travel choices.
- 64. The Council will build on these successes and use its considerable experience in aligning funding streams and strategic programmes to meet its priorities in the context of its Capital Strategy. The Council also enhances this strategy by working within the context of the LIP and the LEP to align available funding streams further in relation to economic development and housing growth, including those from partner organisations at local, sub-regional, regional and national levels. The Council employs this approach to ensure that funding is generated for the longevity of the capital strategy and the capital programme and makes maximum impact.

# 4.5. Funding Growth and Developer Contributions

- 65. The Council is proactive in ensuring, as far as possible, that all additional capital investment needs arising from new developments are funded from developer contributions. It has benefited from its good track record of effectively identifying infrastructure needs arising from new developments and securing developer contributions to enable required infrastructure delivery.
- 66. However, developer contributions historically have not been able to fund all new infrastructure requirements and the scale of infrastructure provision needed to respond

Page 15 of 26

to the described level of growth requires a different approach to capital investment planning and a stronger emphasis on funding infrastructure. In addition, the range of contributions now sought from development has broadened, meaning that less money is available for more 'traditional' contributions such as schools and transport.

- 67. Due to the effect of current economic conditions on developer contributions, several issues have become critical when managing the scale of growth facing Oxfordshire:
  - Maintaining the viability of development proposals due to the reduction in land values;
  - The funding implications of providing infrastructure up-front due to timing issues;
  - Securing central government funding for some of the major infrastructure requirements;
  - Being prepared to deal with uncertainties around the exact cost of infrastructure provision when the development takes place;
  - Identifying the wider impacts of ad hoc or small scale developments and securing reasonable contributions from them;
- 68. In order to address these issues, the Council has established stronger links between the infrastructure planning and the asset management planning processes through the effective use of section 106 agreements. This approach ensures that future community assets are affordable and sustainable in the long term. The Council also continuously looks for opportunities to deliver capital projects using external funding not necessarily related to development.<sup>6</sup> e.g. Looking at where key private sector beneficiaries could contribute to the capital funding of schemes.

#### 4.5.1. The Community Infrastructure Levy (CIL)

- 69. The Government has also introduced a new tariff based mechanism to give local authorities extra resources to invest in vital facilities, public services and social infrastructure and to give developers greater certainty about their role and contribution. The introduction of CIL within Oxfordshire should deliver an income stream toward infrastructure potentially more predictable than the current arrangements. Although the CIL aims to bring much needed flexibility to the use of contributions from developers, it is still not clear what the tariff/ levy income can be spent on, how it will be apportioned, how it will be transferred from charging bodies to infrastructure delivery organisations, and how it will affect the future of the S106 agreements. Hence, the coalition government's response to concerns raised by county councils across the UK will be critical in determining the future capital strategy implications of this new funding mechanism. The Council is working closely with the charging authorities to ensure smooth transition to this new mechanism.
- 70. The use of these funding streams is expected to unblock stalled developments to some degree. The Council is also looking into more sustainable and long-term funding models to manage the growth agenda effectively and deliver the related infrastructure in a timely manner. The Council therefore considers the new financial incentives and funding mechanisms introduced by the Government for local economic growth and housing development as an integral part of its long-term capital strategy.

<sup>&</sup>lt;sup>6</sup> The example here is Sainsbury's funding the £2m junction upgrade at Heyford Hill.

#### 4.5.2. Funding Streams for Local Economic Growth & Housing Development

71. The Government has introduced a number of financial measures in order to provide incentives for local authorities to deliver sustainable economic growth. The Council is committed to obtaining as much investment as possible for Oxfordshire through the effective use of these new instruments where they prove to be affordable and value for money. The Council will work with its partners to channel a level of funding that will help establish a 21<sup>st</sup> Century economic infrastructure and bring increased competitiveness to Oxfordshire.

CA7

- 72. The Council works closely with district councils, the private sector and other partners to take advantage of all available funding streams. The application for Oxfordshire's share of the Eco-Town Pilots Support Funding (£11 to £13 million)<sup>7</sup> has been successful. The Council and its partners are also aiming to benefit from the new Growing Places Fund and the Regional Growth Fund<sup>8</sup> to support the delivery of infrastructure in growth areas. As one of the key public sector players in Oxfordshire, the County Council seeks to use these funding streams to establish a better balance between public and private investment, to generate sustainable employment growth and to address infrastructure bottlenecks.
- 73. The Government is considering more radical financial options to enable local authorities to retain locally raised business rates in the context of the Local Government Resources Review. The Business Increase Bonus Scheme will enable the Council to keep, up to a "certain level", the increase in business rates for a period of six years where the growth in business rates yield exceeds a "certain threshold". This is a clear incentive to seek long-term sustainable growth in the business rate base. It is currently difficult to estimate the benefits from these schemes in terms of raising capital funding without more knowledge of how they will be implemented and how much of the funding will be directed to support Oxfordshire's economic infrastructure and asset base through local arrangements.

#### 4.5.3. The Local Enterprise Zone- Science Vale UK

- 74. The Oxfordshire LEP has been successful in securing approval for the Science Vale UK Enterprise Zone. This is developed as a joint initiative between leading hi-tech and research organisations in South Oxfordshire and local authorities with the single ambition of being globally competitive to the benefit of Oxfordshire and the UK.
- 75. The Zone will provide 200,000 square meters of development delivered by the private sector by 2015. It is expected to bring in around 8,400 high-tech, high-value-adding jobs and generate up to £10.5m of additional business rates a year. These funds can be directly reinvested into the Oxfordshire economy. New businesses will benefit from over £1bn of business rate discounts over five years, simplified planning procedures and access to super-fast broadband.

<sup>&</sup>lt;sup>7</sup> £60m start- up funding for local infrastructure relating to eco-towns.

<sup>&</sup>lt;sup>8</sup>The Regional Growth Fund has increased to £1.4bn (£580m capital) with no ring fencing. The fund will run from April 2011 until April 2014 with the minimum thresholds for bids being set at £1m.

Annex 5

76. The Council views the Local Enterprise Zones as a means of stimulating economic growth and innovation, and maintaining the investment in infrastructure in this tight financial environment. It is now working with its partners to agree a mechanism in order to ensure contributions to infrastructure are secured, even where planning permission is unnecessary.

# 4.5.3. The Rolling Fund (to be agreed as part of 2012/13 S&RP Process)

- 77. The Council has recently established a forward funding arrangement to enable investment in infrastructure on the back of future funding secured through developer contributions or other funding streams. The Rolling Fund is used as a flexible forward funding mechanism to facilitate the development and timely provision of critical infrastructure that support the delivery of planned growth or development
- 78. This is a mechanism by which the Council uses initial public money to forward-fund major infrastructure schemes where infrastructure is needed to support the planned development. The cost of infrastructure is then recovered from public and private sector funding streams as they come forward.
- 79. The Fund is composed of a contribution from flexible developer contributions and the County Council's share of the new homes bonus<sup>9</sup>. It is governed by the Capital Investment Board under the chairmanship of the Leader of the Council. The priorities under this fund will be agreed by the Cabinet based on recommendations by the CIB and within the context of the Infrastructure Framework<sup>10</sup>. The Council will use this system as a complementary mechanism in order to address infrastructure bottlenecks in the County.

# 4.6. Alternative Funding Models to Meet the Investment Challenge

- 80. The level of funding available from central government and the private sector is constantly changing and current economic conditions put further constraints on available future infrastructure funding. There are a number of innovative funding options and delivery models available or under development to support infrastructure delivery.
- 81. The Council therefore aims to use the devolution of power to local authorities and these options and models to address the viability issues regarding new developments and related up-front funding requirements. It acknowledges that these options and models need to be fully evaluated to determine the most appropriate solution based on the nature of the infrastructure need, the scale of the funding gap and the availability of funding sources offered by Central Government. Early analysis indicates that how the Council packages infrastructure investment or regeneration proposals to make them attractive for capital markets will play a critical role in determining its ability to benefit

<sup>&</sup>lt;sup>9</sup> The New Homes Bonus introduced in 2011/12. It funds the additional council tax for six years for each new home or property that is brought back into use after the home is built.

<sup>&</sup>lt;sup>10</sup> This is currently under development.

from such incentives. It is also clear that these flexibilities will be a strong base for institutional financing options for the Council in the medium and long-term.

82. The Council is committed to exploring all relevant options in consultation with its partners in delivery to ensure the effective management of its asset portfolio, facilitation of economic development and housing growth and the timely provision of related infrastructure. However, the Council is also aware that a major constraint when employing the instruments listed below in practice is the minimum level of capital that must be raised through their use.

# 4.6.1. Public Private Partnerships (PPP), Private Finance Initiative (PFI) and Local Asset Backed Vehicles (LABVs)

- 83. The PPP/PFI funding models are used as long-term contracts between the public sector client and a private sector special purpose vehicle to deliver infrastructure and services in exchange for an annual performance related payment. The Council looks at these models of funding for its major schemes and takes a decision on the merits of each individual case. It has successfully used PPP funding to develop the Oxford Castle site working with the private sector and SEEDA. It has also upgraded homes for the elderly in partnership with the Order of St John.
- 84. The Council's policy regarding the PFI funding model has always been to carry out a full and robust assessment of its long-term implications to determine value for money for the Council. This is due to the fact that while this model works well in many circumstances, it has not been found appropriate in financial terms. In line with this policy, the Council has fully investigated PFI options but has not so far decided it has been appropriate for any scheme. However, the Council is still working on employing similar models when they are suitable for its objectives. The Council recently procured a residual waste treatment contract that utilises similar principles to a PFI and is based on the Government's standard contract. Similarly, it is planning to work with a private sector partner, selected via a competitive dialogue process, to deliver the infrastructure needed to allow the 28.9% of premises in rural areas to have access to superfast broadband.
- 85. Following the Spending Review, the Council expects to see more competitive versions of this model, such as competitive or incremental partnerships as the costs of such funding streams are transferred to individual departments at the central government level. It also expects to see a simpler procurement framework that is applicable to shorter-term contracts<sup>11</sup>. Decisions in relation to this funding stream will be made based on its applicability to the specific circumstances or infrastructure requirements following new Treasury guidance. The Council's priority in this area will be to build the right delivery model in order to derive real benefits from capital finance in a partnership environment.
- 86. Similarly, Local Asset Based Vehicles aim to encourage private sector investment by making regeneration projects appealing on a long-term basis. Current economic conditions and their impact on public finances and land values mean that it is likely that

Page 19 of 26

<sup>&</sup>lt;sup>11</sup> It is likely that the minimum level of capital investment PFI will be raised from £20m to £50m in order to apply PFI only to the largest infrastructure.

Annex 5

very limited levels of funding from the public and private sector will be available. The use of this funding mechanism will increase in the coming years given the expected increase in asset rationalization by local authorities. The Council continues to work with its partners, in particular District and Town Councils, on key regeneration programmes and evaluate opportunities as they arise in this area.

# 4.6.2. Tax Increment Financing

87. Tax Increment Financing<sup>12</sup> is a mechanism that enables the use of anticipated future increases in tax revenue to finance the current improvements (such as new or improved infrastructure) that are expected to generate those increased revenues. The UK central government is working on introducing new borrowing powers to enable local authorities to carry out TIF. By using TIF, the Council will be able to borrow against future additional increase in their business rate base to fund infrastructure and capital projects. Legislation is needed to introduce this scheme, so it will take at least two years to arrive. Because the TIF model will initially be introduced through a bid-based process, there is also an opportunity for the Council and its partners to assess their current priorities in the LIP in order to derive early benefits from this funding stream where eligible.

# 4.6.3. Local Authority Bonds

88. Local authority bonds are a common feature of local capital finance outside the UK and although they have been legislatively possible for UK local authorities to raise capital in this way, it has not been frequently used. The coalition government is looking into promoting this instrument and making it an attractive alternative to loans from the Public Works Loan Board (PWLB). The Council expects to see more tax incentives to emerge in relation to these bonds in the near future. As the key barrier to bond issuance is issuing bonds on a large enough scale to make them viable, the Council also expects to see new opportunities for collective deals and to package a number of projects at local, regional and sub-regional levels.

# 5. The Capital Programme: Governance, Development & Implementation

# 5.1. Capital Programme

89. The current capital programme for 2011/12 to 2016/17 totals £397m capital investment and covers a wide range of projects. While it is good practice to have a five-year capital programme, the Council recognises that when the external environment is changing rapidly, the policy framework is evolving and the economic outlook is uncertain, it is important to have a flexible approach to investment decisions. Clearly, significant changes to the resources profile will affect the level of planned investment within the next five to ten years. Therefore, only the first two years of the programme are considered as "the firm capital programme". The figures for the years 2014/15 onwards are a draft and constitute the "provisional" part of the capital programme.

<sup>&</sup>lt;sup>12</sup> British Property Federation (November 2008): Tax Increment Financing

90. This provisional programme includes some indicative projects where no firm costings or business cases have been produced. As these projects are not part of the firm capital programme, they can only be progressed after a formal approval process has been followed and if funding is available. Consequently, decisions about which projects are brought forward into the firm capital programme rest with the Cabinet. Where there is urgency, projects can be brought forward into the firm programme with the joint approval of the Chief Executive and the Chief Finance Officer after consultation with the Leader of the Council and the Cabinet Member for Finance & Property. Such urgent decisions are then reported to the Cabinet at the earliest opportunity as part of the Financial Monitoring Report.

# 5.2. Governance

- 91. The Council has the vision of "developing a truly corporate approach to strategic capital investment, infrastructure and asset planning". It recognises that implementing a high-profile capital governance structure is essential in fulfilling this vision and ensuring success in the capital arena.
- 92. That is why capital governance arrangements were reviewed in the context of the immediate challenges presented by the infrastructure gap and the growth, total place, co-location and cross service delivery agendas. A new capital governance structure has been in operation since September 2009. The Council established a stronger integration between the capital governance structure and the implementation of its Business Strategy in 2011.
- 93. The new structure also establishes a strong direct link between the mainstream capital programme and capital investment needs arising from the growth agenda (in particular strategic sites) and from cross-departmental and cross-organisational co-location and joint service delivery initiatives. The key features of this structure are listed below:

#### 5.2.1. The Council & the Cabinet

94. The Council and the Cabinet continue as the key democratic decision-making bodies as per the Council's constitution. The Council approves the key policy documents and the capital programme as part of the Council's Policy and Budgetary Framework. The Cabinet recommends priorities, policy direction and the capital programme to the Council for approval. The Cabinet also approves new inclusions to the capital programme in line with the scheme of delegation and the financial procedure rules.

#### 5.2.2. The Capital Investment Board (CIB)

95. The Capital Investment Board is a high-level political platform providing a crossportfolio approach to and political steer on policy developments, strategic infrastructure development, the use of resources discussion and the growth, co-location and joint service delivery agendas.

#### 5.2.3. The Capital & Asset Programme Board (C&APB)

96. The Capital Programme Board is a strong officer group with a clear remit and function to be the single point of contact in all capital and asset matters across the organisation with clear accountability and a sufficiently high level of authority and decision-making power within the limits of delegated responsibility.

#### 5.2.4. The Financial Procedure Rules for Capital

97. The Council revised its financial procedure rules related to capital following the introduction of the new governance structure. The principle behind these adjustments is ensure that the overall structure is supported by appropriate officer teams operating clear, agreed, open and transparent corporate policies, protocols and procedures.

# 5.3. Capital Programme Development & Implementation

- 98. The Council has recently strengthened the development framework for the capital programme. In particular, the Council has taken steps to enhance the strategic alignment of the capital programme with corporate priorities and balance capital investment needs arising from planned growth and the maintenance of the existing portfolio.
- 99. It has also developed a two-stage approval process for capital resources allocation. If a project is approved at stage 1, it is accepted in principle to the Council's capital programme and allocated a project development budget. This stage is also called "commit to investigate". At stage 2, the project receives full political approval for work to commence and expenditure to be incurred, subject to the budget constraints of the project delivery budget allocation.

#### 5.3.1. Principles of Prioritisation and Capital Resource Allocation

- 100. The Council's capital programme deals with a wide range of property and other infrastructure asset needs across all service areas. The Council recognises the challenges around making prioritisation decisions when comparing the relative merits of investment into these assets. It therefore agreed a set of principles for prioritising capital investment proposals.
- 101. The application of these principles ensures that the Council allocates capital resources in line with corporate objectives and priorities and considers what outcomes can be achieved by a particular project and how effectively it uses our very limited corporate capital resources. These principles are integrated into the service and resource planning process.

102. Priority is given to programmes and projects (or proposals) in the following order:

- **Priority 1:** projects which enable compliance with our legal/ statutory duties including projects which address any infrastructure deficits related to statutory compliance. For projects in this category, there is still a need to justify the cost level.
- **Priority 2:** projects that generate revenue savings through the delivery of the new business strategy or service transformation proposals. For projects in this category, there is still a need to explore whether or not they could be self-financing, for example

Page 22 of 26

through prudential borrowing. Consideration will also be given to projects which lead to substantial levels of cost avoidance in the future.

- **Priority 3:** projects where a major proportion (50% or more) of the capital from external sources which will be lost if the project fails to go ahead. Projects in this category are subject to consideration of future revenue requirements.
- **Priority 4:** projects that contribute to the delivery of a smaller property portfolio through increased co-location or space utilisation or adaptation of new ways of working.
- **Priority 5:** projects that facilitate economic development and housing growth in particular in priority localities (Banbury, Bicester, Abingdon, Oxford City, Didcot and Carterton) and the Science Value UK as the new Enterprise Zone.
- **Priority 6:** projects that address cross-cutting issues, facilitate joint-working with partners or generate new/ additional income;
- 103. It is not effective to have every individual scheme assessed and prioritised across the Council when they are very low cost relative to other areas of Council capital expenditure. Instead, the cabinet approves a programme level allocation based on the application of the principles outlined above and agrees the relevant assessment and prioritisation methodology for the approved allocation. This enables those schemes below a certain financial threshold value (determined by the financial procedure rules) to be assessed within those approved programmes. The delivery of these programmes would then be determined by the availability of capital funding, either from the Council's capital programme or elsewhere, for a 'block' of these schemes. Schemes above the threshold value and identified as being in line with Council objectives, are assessed as part of the Council's overall capital prioritisation and programming as per the principles listed above.

#### 5.3.2. Technical Assessment (Options, Deliverability and Affordability Appraisals)

- 104. The Council is committed to ensuring that each investment decision represents the best possible use of these limited resources and the best long-term solution for the authority and its citizens a whole. This is critical for the long-term future of the Council's infrastructure base. In order to ensure the wise and responsible use of resources, each investment decision is based on a full consideration of all possible solutions and a full recognition of life cycle cost.
- 105. The Council employs technical assessment processes for evaluating readiness and value for money of all its capital investment proposals. The agreed principles are:
  - Analyse a range of possible solutions at both the option appraisal and feasibility phases of each major capital investment;
  - Base the options appraisal and feasibility study on the life cycle costs of possible solutions, including the discounted cost of future expenditures to determine their affordability;
  - Explore different project delivery models that, where possible, include partnerships, sharing costs with other organisations, obtaining grant contributions or generating revenue income;

Annex 5

- 106. This approach ensures that investment in assets carries the underlying principle of seeking maximum benefit from the sum invested. The revenue implications of any scheme are considered at both stages of the process. However, more details are provided prior to full political approval being granted.
- 107. Similar processes are also in place for prioritising and resourcing Highways Maintenance schemes, which are peer reviewed within a value engineering process. The merits of each scheme are assessed in conjunction with condition survey information, build-ability, value for money and environmental factors. A priority list of schemes is developed that addresses Oxfordshire's strategic objectives whilst contributing to improving national road condition indicators

#### 5.3.3. Procurement

- 108. The Council has established collaborative partnerships with both the professional services and construction services supply chains through strategic procurement initiatives. It operates a category management approach to the delivery of its works and services. This approach ensures that the Council can utilise 'best of breed' suppliers to minimise risk and cost as well as delivering a 'right first time' solution.
- 109. The Council has entered into new contractual arrangements for the delivery of the Transport service and is operating in an integrated organisational structure that is generating a more efficient operation. This integrated partnering contract provides a flexible vehicle for the procurement of professional and mainstream construction services, primarily for transport related projects. It enables the Council to plan the overall resource from inception to delivery on the ground thus smoothing the workflow throughout the year, enabling planning for future years and consequently gaining greater effectiveness and efficiency.
- 110. The Council's procurement strategy on the property portfolio seeks to align building use and maintenance considerations into the design and construction process where environmental and whole life costs aspects are of key importance. The operational strategy focuses on driving efficiency through procuring programmes of work that will enable economies of scale and better resource management to deliver works to time and budget.
- 111. The Council aims to achieve further benefits to the delivery of its capital programmes through developing potential synergies through its respective property and highways supply chains. Where commonality between materials, plant, labour and locality exist the Council proactively co-ordinates these supply chains into a cohesive and collaborative programme to deliver additional efficiencies and resilience.
- 112. Similarly, the Council, where possible, explores third party delivery models as an alternative ways of securing the provision of required infrastructure arising from new development. These models are seen as a means of realistically securing delivery of major infrastructure.
- 113. The Council is also engaged with Improvement and Efficiency South East (IESE) in co-ordinating expenditure on a regional basis to drive standardisation and benefit from the resulting economies of scale. This collaborative approach enables the Council to Page 24 of 26

Annex 5

have more leverage over the supply base. The Council can also adopt the Office of Government Commerce (OGC)'s portfolio of framework contracts for both professional services and construction. These collaborative and flexible arrangements with the OGC and IESE are necessary to complement the Council's portfolio so that it is responsive and scalable in today's financial climate. The Council will draw on the experience of its peers in order to deliver a value for money solution if a more specialist vehicle of procurement such as Strategic Partnerships is needed.

## 5.3.4. Partnership Working

- 114. The Council has a strong vision to create sustainable places by working closely with its partners. It recognises that it can only achieve its objectives through partnership working and is therefore committed to working with public, private, voluntary and community organisations. The Council's approach to infrastructure planning looks to influence and shape the investment decisions at the national level through the provision of leadership in the co-ordination of investment.
- 115. The Council already has a history of pursuing joint-working and joint-service delivery initiatives for better outcomes for communities and citizens of the County. The Council is currently
  - operating a private public partnership with the Oxfordshire Care Partnership (Orders of St John – referred to as OCP/OSJ) to provide residential and nursing care homes for Older People;
  - working closely with the Oxfordshire City-Region Enterprise Partnership to improve the alignment of investment across public and private sectors to deliver a shared ambition for economic growth;
  - working jointly with its partners and national government to deliver the vision for eco-Bicester, including the proposed NW Bicester ecotown which will provide 5000 new homes and 5000 jobs;
  - working in partnership with District Councils in the collection and treatment of waste, including delivering improved recycling and a reduction in landfill;
  - working with the Housing and Communities Agency and other partner organisations under the Single Conversation Framework to deliver the Local Investment Plan (LIP) for Oxfordshire. This plan, resulting from Oxfordshire's Single Conversation with the Homes and Communities Agency (HCA), sets out a shared vision and priorities for delivering housing growth, economic development, regeneration, and infrastructure.
  - working on the West End Project in partnership with Oxford City Council and other partners. The renaissance of Oxford's West End is the single biggest regeneration project that Oxford has seen for some decades and will shape the city centre experience for a hundred years to come.

#### 5.3.5. Performance Management

116. The Council agrees a rolling five-year capital programme annually in accordance with its priorities. The capital programme is updated quarterly and its performance is reported monthly to the Cabinet. The Council's use of capital resources indicator was

91% at the end of 2010/11<sup>13</sup>. Although this adjusted use of capital resources in 2010/11 represents a reduction compared to the 2009/10 performance (94%), it is still within the tolerances recommended by best practice.

## **5.4. Provide contingency across the capital programme**

- 117. The Council's capital budget setting principle is "a balanced position with sufficient level of contingency". A 3% contingency, in line with the audit recommendation, is built into the capital programme planning assumptions in order to respond effectively to unforeseen capital pressures and to accommodate possible changes in the capital resources position supporting the programme. The Capital Investment and Business Development Manager manages this corporately held provision and other contingencies in relation to the capital programme on behalf of the Cabinet and reviews them on a regular basis based on the risks associated with the overall programme.
- 118. The Council continues to employ an effective year-end financing strategy for its capital programme. The capital financing strategy is aimed at minimising the on-going liabilities to the Council's revenue budget arising from capital investment. The first calls on capital resources are therefore external funding (including S106), grants, supported borrowing, and capital receipts and reserves. The final calls, where necessary, are on unsupported borrowing and revenue contributions.
- 119. The financing strategy also ensures the effective management of the cashflow of the capital programme. The Council may forward fund externally funded projects using internal funding resources. These internal resources will be replaced when external funding is received. This is particularly relevant for S106 funded schemes

<sup>&</sup>lt;sup>13</sup> The Council still maintains the improvement made in the use of resources position compared to 2008/09 (90%) and 2007/08 (82%).

# Oxfordshire County Council Corporate Asset Management Plan 2012/13

# Purpose

- 1. The Asset Management Plan (AMP) is a high level corporate strategy which establishes the role of the Council's property assets in meeting strategic objectives and the business strategy. The strategy is driven by corporate and service objectives.
- 2. The purpose of the AMP is to:
  - Give an overview of the Council's strategic direction and objectives and the implications this has for its property;
  - Describe how property needs to change and be used to help achieve those objectives;
  - Describe the objectives for property that arise from this and the strategy for each type of asset;
  - Set out the action to be taken, at a high level;
  - Provide a clear statement of the Council's approach to its property.
- 3. The Council's property is changing significantly in terms of its size, composition, use and cost so as to positively contribute to meeting the Business Strategy objectives.
- 4. The benefits of good asset management are clearly set out in best practice guidance. Land and buildings are the slowest of all strategic resources to respond to change, due to legal, financial, construction, organisational and development constraints and therefore it is necessary to plan for change in a systematic, long term way. Incremental change will not be sufficient as it cannot respond to the challenges of delivering service transformation and delivery of community objectives. The AMP provides the strategic context in which to deliver a structured and programmed approach to change in assets.
- 5. There is also an Asset Strategy Implementation Programme which sets out how the strategy will be put in to action. This includes:
  - Property Rationalisation Programme;
  - Corporate Landlord Implementation;
  - Procurement of a new Single Service Provider;
  - Locality Reviews, Partnership Working & Asset Transfer;
  - Improvements to asset management information.
- The Asset Management Plan considers the period from 2012/13 to 2015/16 to allow forward planning and integration with the Council's Business Strategy; Service and Resource Planning process and Medium Term Financial Plan. It also considers longer term business drivers and asset needs.

# **Objectives and Business Strategy**

- 7. The County Council's objectives and Business Strategy determine decisions about the Council's direction and therefore its assets.
- 8. The Corporate Plan contains the following priorities and themes:

## **Efficient Public Services**

- Delivering our savings target;
- Business Strategy including changing the way we work including reengineering staff work practices and processes; improving our use of technology; rationalising property and other assets; streamlining the organisational structure; giving priority to vital services; exploiting internal and external opportunities to find savings by moving more functions into our 'shared service' centre;
- Community leadership;
- Customer focus;
- Collaborative working: identifying opportunities to work with others to deliver services more effectively, and reviewing existing partnership arrangements to maximise the benefit we receive for the investment we make in them.

#### World Class Economy

- Supporting growth;
- Oxfordshire City Region Partnership;
- Infrastructure;
- Tackling congestion;
- Young people improving educational attainment;
- Skill levels link adult skills provision to the needs of the local economy.

# Healthy and Thriving Communities

- Community self-help;
- Closer to Communities: developing our locality-focused approach to service planning and delivery;
- Breaking the cycle of deprivation;
- Prevention: early intervention on adult and children's services;
- Safeguarding: providing a high quality, focused safeguarding service for vulnerable children and adults;
- Demographic Change: supporting the increasing number of older people and people with disabilities to live in their own home rather than a care home.

# Environment & Climate Change

- Increasing energy efficiency and reduce emissions;
- Increasing rates of recycling and reducing the amount of household waste;
- Protecting the natural and built environment.

9. The **Business Strategy** requires a rationalisation of the asset base to help deliver savings.

CA7

# **Financial Context**

- 10. The current economic conditions place higher demand on public services and have significant implications on capital and revenue resources. The council has already experienced a sharp reduction in the value of capital receipts as well as delays in delivery of the disposal programme. The Council is receiving significantly less settlement from central government from 2011/12 onwards.
- 11. This makes the effective use of the Council's assets and limited capital resources of utmost importance.

# How do our Assets Need to Change?

12. The Council's objectives, overall theme of breaking the cycle of deprivation and Business Strategy mean that the asset base will need to change significantly to support delivery of those objectives. The broad asset implications of the objectives are shown below.

#### Efficient Public Services

- The cost and size of our assets will be significantly reduced;
- The amount of maintenance that can be carried out will reduce and available funding must be used to support the Business Strategy;
- Property assets must be treated as a corporate and community resource and their future planned with our partners;
- Investment will need to be focussed on priority services and joint asset planning with partners.

#### World Class Economy

- Infrastructure will need to be provided for growth areas;
- Sufficient school pupil places will need to be provided.

#### Healthy and Thriving Communities

- Changes to the provision of adult social care will mean changes to the property estate;
- Encouraging community self help through joint and community use of assets;
- The need to improve health and well-being will require more effective working and co-location with our partners.

#### Environment and Climate Change

- The environmental impact of our property will need to be reduced and the estate be made more resilient to climate change to minimise impacts on services and reduce costs;
- Appropriate facilities for recycling and waste disposal will be required.

# The Council's Property Portfolio

- 13. The Council has approximately 830 properties, the vast majority of which are operational rather than investment properties. They have an asset value of approximately of £1.2 billion (£1.516 billion). The main property types are:
- secondary schools
- primary schools
- special schools
- offices
- fire stations
- libraries
- museums

- day centres
- highway depots
- staff houses
- children's centres
- early intervention hubs
- waste recycling centres
- Homes for older people
- 14. The Council makes significant investment in the portfolio each year, through the capital programme and the repairs and maintenance programme. This has achieved significant improvement in schools, offices, children's centres and early intervention hubs over the last five years. However, only 45% of the portfolio is fully fit for purpose and there is required maintenance of £77 million. The challenge is to reduce the size of the portfolio and reconfigure it in a way that is strategically driven, affordable and enables and facilitates service change.

# **Property Objectives**

- 15. In view of the Council's objectives and Business Strategy the Council's property objectives are set out below. The purpose of these objectives is to set out the overall approach to property.
- **Objective 1** Aim to reduce the size of the property portfolio by 25%, meeting MTFP savings targets
- **Objective 2** Change the portfolio to support and enable locality working
- **Objective 3** Increase co-location of services and sharing with partners and community organisations to improve service delivery and reduce costs
- **Objective 4** Put in place property that is fit for purpose and supports corporate priorities and service business models
- **Objective 5** Reduce energy consumption and avoid or reduce tax liabilities

# Approach to Assets

## Schools

- 16. The highest priority for investment in the schools estate is ensuring an overall sufficiency of school places to cope with the growing pupil population. This arises from a combination of increased birth rate and inward migration to existing communities (to be met, primarily, from 'Basic Need' funding) and from projected substantial housing development on a number of strategic sites (to be met from Developer Contributions). In addition there is a second priority of tackling repairs and maintenance issues in the worst condition school buildings through the Schools Structural Maintenance Programme.
- 17. The strategy is complicated by the conversion to academy status of schools currently maintained by the Council. This transfers the entire repairs and maintenance responsibility to the schools themselves whilst leaving the Council with the statutory responsibility for ensuring sufficient places, but without the power to require academies to expand to accommodate more pupils. In addition, where a converting school has acquired the freehold of its site and buildings, these will transfer to the academy, leaving the Council without veto over disposals or call upon any capital receipts.
- 18. The outcome of the post-James Review consultation on schools capital investment may further complicate the position by introducing central procurement of brand new schools (primarily to meet the needs of strategic housing sites) whilst establishing local pooled capital 'pots' to meet all other capital needs of publicly funded schools.

### Offices

- 19. The Asset Rationalisation Programme will reduce the number of Council offices from 45 to 24 (including the Early Intervention Hubs) by 2014/15, with reduced staff numbers across the organisation allowing staff to be accommodated within the retained offices. The first major milestone in the programme was the vacation of the Cricket Road Centre in September 2011.
- 20. The medium to long term vision for the office estate is likely to involve further consolidation and be based around a four-hub model (Oxfordshire North (Banbury), Oxfordshire South (Abingdon), Oxford City Centre and Outer Oxford (Unipart House), supported by the Early Intervention Hubs. This approach is subject to approval in early 2012.
- 21. Under-pinning this long term office strategy is a need for a corporate New Ways of Working/Agile Working policy linking property, ICT strategy and HR policy to enable the most efficient and effective use of resources.

## Libraries

22.A public consultation exercise on the future of the library service has been undertaken and closed at the end of September. The proposals for the future

of the service will then be considered by the County Council's Cabinet in December 2011. Cabinet will consider the report on the outcomes of the consultation and will agree the way forward for the library service and its savings targets for 2012/13 to 2014/15.

CA7

#### Fire Stations

- 23. The location of fire stations will continue to be based on changing demographics, the increasing demands on infrastructure and associated risks linked to the development of local communities and corporately established response times across the county.
- 24. There remains an aspiration to re-provide Rewley Road Fire Station, with the potential to co-locate a number of the functions it accommodates, perhaps as part of the Northern Gateway development. This would release some or all of the Rewley Road Fire Station site for redevelopment.
- 25. If suitable sites can be found that do not have a detrimental impact on response times, there is an aspiration to relocate Banbury Fire Station to a location outside the town centre and closer to the M40. The release of the Bicester Fire Station site could enable the redevelopment of Queens Avenue and there may be potential for co-location of the fire station with partners.
- 26. Realistic fire fighting training is currently provided at Rewley Road Fire Station but there are issues with the impact of smoke on neighbouring properties. Options will therefore be considered for re-provision of this training function on other sites.

#### Homes for Older People

27. Homes for Older People are all leased to the Oxfordshire Care Partnership and the Council has been working with OCP to deliver the first phase of reproviding seven of the homes that were no longer fit for purpose. This is almost complete. Phase 2 will address the remaining eight homes. Whilst these currently meet standards there are likely to be implications for each arising out of the proposals in the review of the OCP contract which will deliver the changes to service strategy whereby there will be a withdrawal from residential home provision to be replaced with Extra Care Housing, specialist nursing and dementia homes either on existing or new sites.

#### **Older People's Day Centres**

28. As part of the Day Opportunities Strategy traditional older people's day centres are being replaced by resource centres. This has been completed in Bicester, Oxford, Abingdon and Witney and one is currently being built in Banbury. This leaves a requirement for Resource Centres in Didcot, Wantage and Wallingford.

## Learning Disabilities Day Centres

29. This service is due to go out to tender in Spring 2012 and the service specification is currently being written. It is not clear yet what the property implications for the learning disability day centre will be. The new providers may either retain them under leases or choose to provide services in their own premises.

### Special Needs Housing

- 30.A strategy for the delivery of Extra Care Housing is now established. This need is considered in all Council disposals, as well as any Section 106 bids, and through working closely with District Councils and Housing Providers.
- 31. An overall housing strategy is currently being prepared by Social & Community Services, which will set out the need and delivery strategies for all the areas of special needs housing, including older people, but also learning disabilities, physical disabilities and mental health. Whilst the demographic drivers are not on the same scale as for older people, often the need is much more specific and specialist and cannot be achieved through the normal affordable housing routes. The new strategy document will set out these specifics and the same principles will be applied with regard to the disposal of sites as for ECH.

### Early Intervention Hubs/Satellites

- 32. As part of the CEF restructure, seven Early Intervention Hubs (EIH) were created across the county, supported by five Early Intervention Satellites (EIS). Six EIHs are now operational and the seventh in Witney is due for completion in Spring 2012, with the service currently being provided from temporary facilities at Thorney Leys, Witney.
- 33. The EIHs provide a single, integrated early intervention service for children, young people and families with additional and complex needs and the Service is provided by both Council staff and partner organisations. The EIHs/EISs also provide drop-in office accommodation for staff and support the Council's main hub offices.

### Children's Centres

- 34. The Council has now completed provision of its Phase 3 children's centre programme and there is now a children's centre accessible to all families across Oxfordshire. The Service is run by a number of different providers, including schools, the Council, private and voluntary organisations.
- 35. A countywide review of all children's centre services in Oxfordshire is underway and it is expected that the process for reviewing and recommissioning services will be completed by March 2013. A funding condition imposed by the then DCSF for Phase 3 capital builds states they should be used to provide services for young people for the next 25 years.

### Children's Homes

36. The Council has two children's homes within the county. Thornbury House children's home for boys was re-provided in a new building on the same site in 2011 and is now known as 40 The Moors, Kidlington. Maltfield House in Headington provides accommodation for girls. Both are now fit for purpose.

CA7

### Autistic Spectrum Disorder (ASD) unit

37. The Capital Investment Board has approved a proposal for capital investment for an Autistic Spectrum Disorder (ASD) unit within Oxfordshire and a feasibility study to convert the Ormerod special school site into suitable accommodation is underway.

### Waste Recycling Centres

- 38. The Council has eight waste recycling centres across the county. The City and Districts continue to improve recycling through kerbside collection. Every house in Oxfordshire now has a comprehensive kerbside collection that reduces the need for visits to the waste recycling centres. The role and service of the waste recycling centres is changing.
- 39.A number of the current sites require significant investment to bring the facilities up to date as the current infrastructure is deteriorating. Also, there are a number of sites with temporary planning permissions that are due to expire over the next few years and these will not be renewed.
- 40. The Service proposals rely on providing facilities that are fit for purpose and well located to the main population centres to complement the kerbside collection undertaken by the Districts.
- 41.A new facility is proposed for Kidlington; Redbridge is to be refurbished and modernised, and a new site is to be established in Banbury (replacing Alkerton). Dean Pit, Ardley and Stanford in the Vale are to be closed and Drayton, Dix Pit and Oakley Wood will continue as existing.

### **Registration Offices**

- 42. The Registration Service will continue to operate from nine sites across the county.
- 43. A feasibility study is underway to relocate Oxford register office from Tidmarsh Lane into County Hall to enable disposal of the existing building and make better use of County Hall.
- 44. Didcot registration office is within the library and will need to be considered alongside proposals for the town centre redevelopment.

### Highway Depots

- 45. The Highways contract allows for investment of £5m in highway depots sites, which will be funded through revenue savings. Atkins has licence agreements for the use of Deddington, Milton Common, Drayton, Chipping Norton and Woodcote depot sites. A depot strategy will be developed which will determine where capital will be invested. Feasibility studies will then be undertaken.
- 46. The priorities for capital investment are:
  - Office accommodation, including refurbishment of existing buildings at Drayton and replacement of temporary buildings at Deddington. This is likely to involve the relocation of some staff at Ron Groves House, Kidlington to Deddington;
  - Increased salt storage capacity (Deddington, Chipping Norton, Drayton and Milton Common);
  - Other operational improvements, including storage and hard-standing
  - Vehicle maintenance, including possible co-location with the Integrated Transport Unit.

### Adult Learning

- 47. Adult Learning is currently being restructured with its administrative functions being concentrated into four area offices Unipart House, Kidlington Adult Learning, Union Street (East Oxford) and Grove Adult Learning Centre.
- 48. Permanent staffing will no longer be provided at the other centres and any staffing will be on the basis of need. Premises will continue to be required for service delivery. Co-location of Adult Learning accommodation with other Council and partner services will be pursued.
- 49. Wallingford Adult Learning premises on the Wallingford School site will become surplus to requirements. There is a priority need for premises in Didcot and opportunities will be pursued as part of the town centre redevelopment. Options to meet a priority need in Witney will be considered. Section 106 contributions will provide improved facilities in Bicester.

#### Museums/Cultural Buildings

- 50. The Museum & Heritage Service's public museum is Oxfordshire Museum, Woodstock, supported by a back office function and storage facility at the Standlake Museum Resource Centre.
- 51. Discussions have recently taken place between the Council and the Soldiers of Oxfordshire to consider the feasibility of building a new museum on part of the Woodstock site. This would have a Joint Operational Agreement for the management of the site.

52. Standlake Resource Centre has recently been extended and now provides a sufficient principal storage facility.

## Outdoor Education Centres

53. The Outdoor Education Centres (one in Oxfordshire and three out of county) are required to be self-financing before 2015/16. The Service is on target to meet this objective.

### Staff Housing

- 54. The general approach to vacant staff housing was agreed by the Cabinet in July 2005 and seeks to reduce the size of the staff housing estate where there is no school need for the accommodation and where the property can be easily separated from the main school site. The agreed approach is as follows:
  - If the house is an integral part of the school site, the school should be allowed to decide whether it wishes to take over the building for teaching or office functions, or whether it wishes to retain it for caretaker use in which case either the responsibility for paying the rent subsidy should transfer to the school, or the school should consider whether the rent should be increased so that no rent subsidy is required;
  - If the house is part of the school site, but could potentially be separated to allow a disposal, the Council should review the position with the school before making a firm decision as to whether a sale can be achieved;
  - If the house is not part of the school site the Council should pursue disposal of the house, unless there are particular reasons why this is not appropriate.

## **Organisational Arrangements**

- 55. The governance structure for asset management comprises of the Capital Investment Board (CCMT & Cabinet) and the Capital & Asset Programme Board. The governance assists with:
  - Changing the culture and approach to asset management to achieve a Corporate Landlord approach
  - Improving planning of capital investment
  - Making more effective use of assets
  - Enhanced cross-service working
  - Improved working and asset sharing with partners
- 56. The role of the Capital Investment Board is to set the vision and agenda for capital investment and asset planning to put in place the next generation of infrastructure and to deal with the asset implications of the Business Strategy.
- 57. The role of the Capital & Asset Programme Board is to provide a single point of contact for all capital and asset matters, to ensure development and delivery of the asset strategy, enhance cross-service and organisation working, develop a programme of strategic capital investment and to provide officer

leadership and challenge. The C&APB acts as the Programme Board for the Asset Strategy Implementation Programme, receiving bi-monthly RAG status report on all strands of the work.

58. Property & Facilities was restructured in November 2010 to allow a refocusing of resources to increase the capacity for strategic work, and to ensure that all asset considerations are made in a corporate context. A further restructure will take place in 2012 to ensure appropriate arrangements are in place for management of and effective working with the new Single Service Provider from July 2012.

## Strategic Actions

59. The main strategic property actions required to support the achievement of the Council's objectives are to have:

### By the end of 2011/12

- Property rationalisation underway meeting 2011/12 savings on target.
- Arrangements in place for joint asset planning with partners operational level 'Asset Collaboration Group' in place. Joint mapping undertaken. Locality reviews commenced.
- Workplace strategy agreed to enable our staff to work flexibly and effectively and to make the most effective use of our property assets – report on approach to be considered by extended CCMT in January 2012.
- A Corporate Landlord approach to assets in place, with all relevant nonschool premises budgets transferred to Property & Facilities – on target.

#### By the end of 2012/13

- The new procurement arrangements for Property & Facilities in place and able to deliver the savings required by the Business Strategy completion July 2012.
- Review the Asset Transfer and Disposals Policy by May 2012.

#### By the end of 2014/15

Delivered the property savings required by the Business Strategy – on target.

Mark Tailby Service Manager – Strategy Property & Facilities

01865 816012

This page is intentionally left blank

# TRANSPORT ASSET MANAGEMENT PLAN & PROGRAMME

## Introduction

- 1. Oxfordshire County Council's Transport Asset Management Plan (TAMP) was approved in its original form by Cabinet in March 2008. This report provides an overview of proposed overarching TAMP policies and strategies and the 2-year rolling programme of maintenance capital schemes.
- 2. The TAMP is central to the identification of highway maintenance strategies, and the development of the new Transport Services contract. The TAMP contains both asset and financial data that enables more advanced forward planning, improved budget management and improved working practices. Crucially, in the current financial environment it provides a means of identifying where limited funding may be targeted to best effect through the implementation of the forward programme.
- 3. The Council recognises that reliable asset management information is key to the effective stewardship of the highway. It informs process, decision-making, and the development of short and longer term maintenance strategies that reflect customer needs and sound value-management. Its prudent and timely use drives operational improvements and the efficient use of funding, whilst managing the Council's exposure to risk and third party claims.
- 4. The TAMP spans all highway maintenance activities and all types of highway infrastructure including roads, footways, bridges, street lighting, traffic signals and so forth, Although, the document focuses on the asset groups where the majority of the maintenance budget is spent, information on other asset groups is increasingly being collected and will be incorporated into the document as it develops.

## **TAMP** Development

- 5. The original TAMP provided the first comprehensive account of the Council's main highway assets with actions identified for the ongoing development of prudent highway stewardship and efficient asset management practice. Since then, a number of strategies for better managing our highway assets have been progressed and a new contract and establishment put in place that enables more joined-up working.
- 6. The Council has considerably developed its knowledge of highway assets and made consistent overall improvements to carriageway and footway condition across the County. The level of highway inventory information has been substantially increased and financial/condition models and scenarios produced. The Council's systems' functionality and work processes have been developed further. It now has access to much more intuitive data for asset management planning, for operational performance monitoring and for managing risk.

# **Service Levels**

7. A series of Asset Management Service Standards has recently been developed as a supplement to the TAMP. The Service Standards contain Asset Management priorities, objectives, service levels, performance targets, work plans and risk register that together form a statement of the key areas of asset management focus and development.

## **Network Condition**

### Carriageways

8. The overall condition of the Council's network may be expressed for each road category as 'the percentage of those roads where structural maintenance should be considered' (as defined by national performance indicators):

Network Category Measure	2010/ 11 Indicator	2009/10 Indicator	Change in amount of Network requiring Treatment since 2009/10
WedSule			
A roads (NI 168)	4.3%	4.6%	0.3% (or 1.1 miles less)
B roads (NI 169 (part))	8.1%	7.6%	0.5% (or 1.5 miles more)
C roads (NI 169 (part))	10.3%	9.5%	0.8% (or 5.7 miles more)
U roads (BV 224b)	13.1%	11.6%	1.5% (or 22.1 miles more)

#### Table 1a

Network Category Measure	2011/ 12 Indicator	2010/11 Indicator	Change in amount of Network requiring Treatment since 2010/11
A roads (NI 168)	4.2%	4.3%	0.1% (or 0.7 miles less)
B roads (NI 169 (part))	7.3%	8.1%	0.8% (or 4.5 miles less)
C roads (NI 169 (part))	11.0%	10.3%	0.7% (or 5.1 miles more)
U roads (BV 224b)	16.0%	13.1%	2.9% (or 39.5 miles more)

#### Table 1b

9. Tables 1a and b show that the overall condition of A roads and B roads has improved over the 2-year period, whilst C roads and Unclassified roads have deteriorated. The deterioration may largely be attributed to the effects of the recent harsh winters which have affected the weaker local roads to a greater degree. Unclassified roads make up half of the County's road network. They generally have thin layers and poor drainage, so are very susceptible to damage caused by freezing and thawing.

- 10. The fragility of the highway network is evidenced by the effects of the harsh winters, with a 3-fold increase in reported potholes, many of them hazardous and requiring urgent attention. Whilst the Council has received winter damage grant in excess of £5m in total, it is estimated that Oxfordshire's highway network has suffered over £12 million accelerated deterioration during the period. The number of registered claims relating to pothole and structural defects has also increased significantly.
- 11. In addition, £3.5 million of damage was caused by drought and heat in both 2004 and 2006 respectively.
- 12. The Council is currently developing defect threshold criteria for the County's roads that will be used to produce more accurate year by year measures of local network condition. These will also enable defective areas to be identified with greater accuracy for more efficient targeting of treatments. The local indicators will be produced annually along with the national indicators.

### Footways

- 13. Prior to 2009, the condition of our busiest footways had remained stable. The subsequent deterioration in their condition may again be attributed mainly to the harsh winters, but also because funding has been diverted from footways in recent years to enable costly schemes such as High Street to progress, as well as more drainage improvement schemes. The less busy footways have also deteriorated during the winter months.
- 14. It is intended to commence more comprehensive surveys of all the County's footways from next year. Alongside this, a local footway indicator is being developed that will be monitored together with the existing indicator that currently only measures the condition of the busiest footways (BV 187).

Network Category	2010/ 11 Indicator	2009/10 Indicator	Change in amount of Network requiring Treatment since last year
Measure			
Busiest Footways			3% (or 4.3 miles more)
	9%	6%	
(BV187)			Table 2a
Network Category	2011/12 Indicator	2010/11 Indicator	Change in amount of Network
Network Category Measure	2011/ 12 Indicator	2010/11 Indicator	Change in amount of Network requiring Treatment since last year
Measure			requiring Treatment since last year

15. Due to the recent deterioration in footway condition (identified in Tables 2a and 2b) following the recent severe winters (the Winter Damage Grant received this year from central government was directed at carriageways only), £400,000 of additional investment to address this issue has been identified and shown in Annex D of this report.

### Drainage

- 16. The condition of Oxfordshire's Drainage Asset ranges from historical stone drains to recent plastic pipes or swales. The oldest known Medieval stone drains have been located in Dorchester while the latest Sustainable Urban Drainage Systems (SUDS) are being constructed in all new developments. Generally all the stone drains should be upgraded to cope with the increased flows and the weight of the vehicular traffic, which is causing them to collapse slowly and increase localised flooding. The more modern clay and concrete systems, (on average approximately 60 years old), although stronger than the stone drains, are suffering from being undersized and a lack of proper maintenance investment over the last 20 or so years
- 17. The Flood and water Management Act 2010 places a Duty on the Lead Flood Authority (Oxfordshire County Council) to manage and record all surface water flooding within the County, and to ensure a publically accessible register of flood structures. The Act also puts a requirement on the Authority for the improvement of the quality of water flowing through our drainage systems. A GIS application has been developed as part of a surface water pilot project that allows the mapping of drainage assets and the critical infrastructure. This in turn enables work to be directed to flood prone areas.

### Bridges

18. The overall condition of OCC's bridge stock is declining as resources and funding have been diverted to support other assets in the recent year. The result of this approach is that the bridge stock is being managed in a more reactive rather than proactive way. This has the potential to increase whole life costs and delay and disruption to road users.

### **Street Lighting**

- 19. The UK Lighting Board actively encourages highway authorities to use the risk assessment process, produced by TRL in 2002, in monitoring the condition of their lighting columns. In addition to this the ILP Technical Report 22 supports asset management requirements by providing Authorities with guidance in the day to day management of lighting supports. This includes:
  - i. Introducing strong management cycles Routine checks every 3 years to assess condition
  - ii. Detailed condition assessment process Independent structural testing & risk assessment approach
  - iii. Review of lighting column risk assessment data
  - iv. Age profiling
- 20. A simple system is used to assess the structural safety of lighting columns that provides an indication of the lighting column condition, which then forms the basis of a series of road lighting condition indicators. The interim report published in June 2002 proposed that the road lighting condition indicator should initially be based on the age of the lighting columns and any indicators of residual life that can be determined, whilst also taking into account

Page 4 of 14 Page 328 environmental factors and other elements, such as luminaires and cable networks.

- 21. Analysis of our inventory returns identified the following categorisation of our Lighting Stock:
  - i. 58,711 Street lighting columns (Total number of units)
  - ii. 28,350 Lighting columns aged less than 20 years
  - iii. 7,432 Lighting columns aged between 20 to 30 years old
  - iv. 8,167 Lighting columns aged between 25 to 30 years old
  - v. 13,482 Lighting columns aged between 30 to 40 years old
  - vi. 1,280 Lighting columns aged at over 50 years plus

## **Structural Maintenance**

- 22. Structural maintenance activities include carriageway and footway resurfacing and reconstruction, structural patching, surface dressing, specialist treatments, bridge strengthening, street lighting column replacement and drainage improvements. This work is primarily funded through the Council's Capital Programme.
- 23. The Council is increasingly using value-engineering to qualify and prioritise work, and in assessing the whole life costs of alternative treatments. The value-engineering approach often means that more substantial treatments are specified to ensure longevity of repair and reduced overall disruption to road users. This means that schemes can cost more initially (but not always) but with the benefit of savings later on. However, the timing of the work is also very important so that interventions ideally take place before the onset of more serious and costly deterioration.

# Financial/ Condition Modelling

- 24. Analyses have been carried out to predict the effects of various levels of financial investment on the structural condition of the road network. These include a variety of budget/condition scenarios that have been used to inform the budget process to date. Other relevant data including accidents, traffic and highway claims have also been considered in identifying and prioritising maintenance work at scheme level.
- 25. The following considerations have been taken into account when determining the structural maintenance allocation across the next 5 years:
  - The County Council has a statutory responsibility to maintain highways in a safe condition.
  - The life of roads can be extended relatively economically if repairs are carried out in time. Conversely, delays in applying treatments can lead to rapid deterioration and a large increase in the cost of repair.
  - There is a need to reduce pressure on revenue budgets Make-shift treatments and reactive maintenance such as pothole repairs will cost the Council much more in the medium to long term.

- Although road casualty accidents have decreased in recent years the number of accidents occurring in wet conditions has not. Therefore, there is a need to maintain/ improve the skidding resistance of our busiest roads.
- The state of our roads and footways remains a key priority for the residents of Oxfordshire.
- The majority of the structural maintenance budget is allocated to carriageways, with the remainder being spent mainly on footways, bridges, drainage improvements, and street lighting column replacement. It is envisaged that carriageway integrity will continue to take precedence over these other activities whilst budgets are severely limited.
- Historically, the Asset Management team has prioritised schemes using a well-established rating system called HAMP. This produces relative need factors that effectively score roads and footways according to the level of deterioration present. However, this can sometimes result in relatively minor routes being promoted for treatment. In recognition of this issue, the team has progressively applied a value-engineering approach to the assessment, prioritisation and design of carriageway maintenance schemes. Scheme appraisals include assessments of the importance of the route in the network hierarchy and the effects on through traffic and the local community. Whilst funding remains at a premium, maintenance schemes on higher category routes will take precedence over lower category routes, unless there are particular circumstances or significant cost benefits that would override this precedent.
- This approach does not detract from the Council's duty to maintain the network in a safe condition. Defects identified through highway inspections or reported by the public will be investigated and repaired if there is an implication for safety.
- 26. The Council recognises that 3<sup>rd</sup> party highway claims may increase if the network deteriorates given that during the next 5 years all authorities will be managing a likely decline in their overall asset conditions. All being equal, the analyses performed to date indicate that it will take 2 or 3 years for budget cuts to be reflected in a significant worsening of overall carriageway condition. Therefore, the Council will consider reinstating funding into structural maintenance if funding becomes available as part of the annual capital budget setting process, with a view to preserving the existing asset by early intervention where possible.

# Systems & Inventory

- 27. The Council's highway network comprises over one million individual items of apparatus. A detailed knowledge of the location, type and condition of the highway inventory is vital to the establishment of appropriate service standards and efficient maintenance regimes. The Council has also a statutory duty in accordance with the new Flood & Water Management Act to publish a register of flood structures for interrogation by the public during 2011.
- 28. A number of highway management systems are used currently to manage highway data and resources. These are vital for effective asset management and for responding efficiently to customer enquiries. These require significant

Page **6** of **14** Page 330 investment and development. Geographical information systems (GIS) are being used increasingly to analyse asset inventory, condition information, and other data, and to display the information against map backgrounds for greater interaction of information and easier interpretation of results.

- 29. Until recently, the majority of existing inventory information was held in databases in tabular form and not represented spatially. Work recently undertaken by the asset management team has addressed this prior to the start of the new Transport Services contract so that we now have a framework of inventory and attributes visible on GIS that can be easily updated.
- 30. It is a main objective of the new Transport Services contract to update the inventory as part of the routine day to day business to ensure data is current and easily interrogated. There is also a pressing business need to digitise our large stock of highway records and plans.

# **Highway Valuation**

31. The value of our Highway and Transport assets exceeds £4.6 billion. Highway authorities are now required by central government to collate sufficient highway inventory information for the submission of progressively accurate annual calculations of highway network net present values, gross replacement values and maintenance backlog (the value of outstanding maintenance work that has accrued over the years). This will require more regular and detailed surveys of highway assets, and rural footways in particular. The information gathered will also enable life cycle plans to be created for sections of the network and for various assets so that treatment types and intervention periods can be optimised. The collection of this information is subject to national audit.

# **Route Hierarchy**

32. The County Council is responsible for over 4,500 kilometres of carriageway and approximately 2600 kilometres of footway. An exercise has recently been undertaken to re-categorise these routes according to the type and volume of traffic they carry and by their relative importance to one another. This exercise has enabled a modified network hierarchy to be established that may be used to inform budgetary decisions and treatment types, and to prioritise activities such as the frequency of statutory safety inspections and winter maintenance gritting routes.

# **Safety Inspections**

33. In its role as Highway Authority, Oxfordshire County Council has a statutory duty to maintain the network in a safe condition. Failure to do so can lead to accidents, third party claims and other significant liability and reputational issues.

34. A revised policy for Statutory Safety Inspections has recently being produced that aligns with the revised network hierarchy and new operational processes. The new policy and practice will assist the Council in managing resources and risk, and provide a robust mechanism for claims defence.

# **Customer Satisfaction**

35. There is a strong correlation between customer satisfaction and the condition of local roads. In a 2009 survey, 58% of respondees said they were dissatisfied with the condition of roads and pavements in Oxfordshire (NHT). More recent research work suggests that more than 60% of customers are likely to be dissatisfied with a Council's service when more than 12% of its local roads are defective or have poor surface condition (Seasig).

# **Additional Pressures**

- 36. We are currently assessing the implications of new guidance relating to the exposure, treatment and disposal of coal tar and derivatives. These substances are found in many existing road constructions and are classified as hazardous waste. It is likely that coal tar will be identified at many locations on our network, however, the financial implications of dealing with the problem will only become clearer after further site investigation work and research has been carried out. Where its presence is detected we may have to recycle material on site, or remove it to special treatment facilities or to approved disposal sites.
- 37. In the absence of further advice from government agencies, our approach to dealing with this problem is to undertake early site coring and testing and to design maintenance treatments to limit disturbance of the coal tar as far as possible or, where feasible, to utilise suitable on-site recycling methods that should help reduce disposal costs.
- 38. Consequently, dealing with the coal tar will add significant costs in addition to the extra cost of increased coring and testing. Core samples are now taken at the majority of sites in the forward programme. The cost of coring, testing, analysis and associated Traffic Management is approximately £3k/ km and has been allowed for in our budget planning. However, it is harder to budget for the additional cost of dealing with the coal tar, once identified. At some sites where coal tar was detected the increased costs have varied between 11% and 38%.

# **Resilience to Extreme Weather and Climate Change**

## Carriageways and Footways

39. The County's highway network is particularly susceptible to the effects of harsh winters. Water and ice entering the road construction are the main factors that cause widespread damage, with the prospect of massive repair costs and increased claims. To help address this, additional funds have been

Page **8** of **14** Page 332 directed to surface dressing and similar treatments in the forward programme that economically seal road surfaces from water ingress.

- 40. Work has commenced to identify the areas of County road network that are most at risk from weather events with an aim to inform management action plans, material and apparatus specification, life cycle planning and risk management.
- 41. Effective targeting of these treatments and increased coverage should go some way to protecting vulnerable roads and footways. A more pro-active approach is also being taken to the management of the structural patching programme to ensure that these repairs are targeted and specified to best effect

### Drainage

- 42. Poor drainage is the main cause of early carriageway failure. More funds will be directed in future to addressing local drainage issues such as grip and ditch clearing in an effort to keep road formations drier. Formal drainage investigations are now included in early feasibility work for schemes in the carriageways forward programme with costs built into the annual site investigation and works allocations.
- 43. The weather patterns in the country are changing dramatically giving increased severity of storms, as well as unusual hot and cold periods. The Environment Agency is predicting a 30% increase in rainfall to be added to the 1 in 100 year return period to be used on all calculations involving flood storage. If this scenario were to occur, many of the current highway drainage systems, with the exception of the more recent porous pavement systems and swales, would not be able to cope.
- 44. The Flood and Water Management Act 2010 has been introduced to encourage a holistic approach to flood management and promotion of sustainable systems to help manage the intense storms which can happen due to climate change. These systems are currently being advocated for new drainage systems where appropriate.

#### Bridges

45. Significant flood events such a that experienced in July 2007 required emergency scour inspections to be undertaken, detailed underwater inspections to follow and then works to address any significant scour issues identified to be completed. Extreme local events also seem to lead to local pressure to enlarge the flow capacity of individual bridges perceived to be restricting flows. Extreme winters require higher volumes of salt to be spread on the highway which is detrimental to the durability of steel and reinforced concrete bridges. Freeze thaw is detrimental to the durability of certain stone, mortar and brickwork and therefore affects numerous OCC bridges constructed with these materials. Hotter summers and colder winters would increase the thermal movement that bridges experience and therefore the

magnitude of movements that bridge joints and bearings have to accommodate. If climate change does lead to more frequent extreme flood events, hotter summers and colder winters this can only accelerate the rate of deterioration of OCC's bridge stock.

### Street Lighting

- 46. Using the latest street lighting technology i.e. dimming, trimming & LED equipment will reduce the operating hours and allow for reduced lighting levels. As well as reducing the consumption of electrical energy these measures will also provide reductions in carbon emissions. Our long term plan is to reduce energy consumption in our street lighting and gain the benefits from dimming / dynamic lighting strategies.
- 47. We are currently looking to undertake a pilot scheme to convert 750-1000 street lighting columns to LED or dimmed ballast lanterns across the County, as part of the planned repairs and maintenance work. This will go ahead if the proposed budget of £300k becomes available, and will result in a year on year saving on our street lighting running costs of between £4.5k and £9k, equivalent to 49,000 100,000kWh or 27-54 tonnes of CO<sub>2</sub>. If the pilot is successful, we will endeavor to roll out the scheme fully across the County, providing the additional budget can be allocated.

# Budget

- 48. The 5 year capital programme for highways structural maintenance was approved by Council in February 2011 and subsequently updated in October 2011 Structural maintenance comprises carriageways, footways, bridges, street lighting and drainage. The carriageways allocation is sub- divided according to treatment type (Annex A).
- 49. Annex B shows an amended budget profile that takes account of the October 2011 updates.
- 50. Annex C shows the allocations for major Principal Road and General Maintenance schemes. In addition to the £9.6m approved at the October 11 Start Chamber for Major Schemes, £2m has been identified for general maintenance. £400,000 of this additional funding would be targeted at footway schemes which have suffered a sharp deterioration due to recent server winters. The remaining £1.6m would be used to maintain carriageways.

### Drainage

51. The two year programme targets work to locations with drainage or flooding problems. The work is prioritised according to risk e.g. the severity of the flooding, the number of properties affected, type of property (schools, old people's homes) and impact on infrastructure and the community.

Page **10** of **14** Page 334

#### Bridges

52. The Bridges Programme of works generally arises from the faults, deterioration and shortcomings found during routine bridge inspections, inadequate structural capacity identified by assessment or monitoring and by faults reported by the other highway staff, external organisations and the public. In the current climate of budget constraints, funding has been diverted from bridges to carriageways with the effect that the bridge stock is now having to be managed in a more reactive rather than proactive way.

### Street Lighting

53. With an average life expectancy of 30 years it would be necessary to renew an average of 1460 lighting columns per year in order to keep pace with natural deterioration in the condition of Oxfordshire's lighting stock. However, the current budget allocation allows a programme of work to replace approximately 900 columns a year which have reached the end of their expected life. Installations are mostly based on High Intensity Discharge lamps and Low pressure systems requiring appropriate ballasts and optical systems.

# Structural Maintenance Programme 2011/12

The carriageways and footways maintenance capital programme for 2011/12 is approximately £20.8m. The Bridges programme is £1.1m, Drainage £1.2m and Street Lighting

# Structural Maintenance Programme 2012/13

Annex D1 to 5 contains the draft programmes for structural maintenance for 2012/13 and 2013/14, including reserve schemes.

54. The proposed programmes are provisional for a number of reasons:

a) More feasibility work is required to be carried out on some of these schemes

b) Schemes not included in the schemes lists may assume a greater priority, for example, if their rate of deterioration suddenly increases. This may influence the 2013/14 programmes more than the 2012/13 programmes.

c) When the implications of the harsh winter, coal tar, the Flood & Water Management Act and other factors are known, there may be changes to the overall structural maintenance budget

d) Network Rail are likely to adjust their works programme which and this will have a knock-on effect on the County's bridge programme

e) At the time of writing, Oxford City's Section 42 allocation has yet to be finalised and this may mean that some schemes are substituted in the final carriageways and footways programmes.

55. Due to the requirement for additional feasibility work (i.e. site investigation and evaluation), the Carriageways and Drainage schemes have a contingency

allowance built into the estimates. Reserve lists of schemes have therefore been identified which can be brought forward if the contingency allowances are not fully utilised.

- 56. Oxford City's S42 allocation is based on a combination of capital and revenue maintenance activities. The City's qualifying capital schemes for carriageways and footways are shown in the programme lists in Annex D. The City's surface dressing allocation is based on a proportional split of the County's surface dressing budget (capital). The City's revenue allocation is based on a proportion of the County's allocations for relevant routine maintenance activities which have yet to be decided.
- 57. Prior to last year, we have managed to consistently improve the overall condition of Non-Principal Roads whilst maintaining funding for Principal Roads at a reasonable level. The Council considers that it is now necessary to transfer funds from Principal Roads in order to control deterioration of non-Principal Roads as best we can. This approach was approved in principle by Cabinet in 2008, when the Transport Asset Management Plan was originally produced. The rationale for taking this approach is that Principal Road condition has remained fairly stable in recent years, and significantly better than the condition of other categories of road in Oxfordshire. Schemes on Principal Roads are also considerably more expensive to deliver.
- 58. If further reductions to capital funding are announced if future years, the bridges, street lighting and drainage improvement budgets will be mainly unchanged as it is unrealistic to cut these further. Consequently, the number of carriageway and footway schemes will be reduced.
- 59. It should also be noted that future year's allocations may subsequently be influenced by potential pressures arising from the Flood & Water Management Act, which may require additional capital investment in drainage depending upon the level of responsibility imparted upon the authority within its duty as Lead Flood Authority.
- 60. Funding is also identified in the capital programme for major schemes. Additional bids for major elements of highway maintenance scheme funding will be submitted separately for consideration. However, in the absence of any additional funding, schemes would have to be paid for from the highway maintenance block allocation in order to be progressed. Consequently, if bids are unsuccessful, it is likely that schemes currently identified in the draft programmes will be deferred to allow the higher priority/ more expensive works to progress.

## Annex A

Structural Maintenance Budget Allocations (Approved 15 Feb, 2011)									
Financial Period	2012/13	2013/14	2014/15	2015/16	Total				
Carriageways	7.240	7.430	7.505	7.490	29.665				
Footways	1.350	1.350	1.350	1.300	5.350				
Bridges	1.400	1.060	1.015	0.930	4.405				
Street Lighting	0.500	0.500	0.500	0.500	2.000				
Drainage	1.100	1.100	0.950	0.950	4.100				
Total	11.590	11.440	11.320	11.170	45.520				
Carriageways:									
Assessed Carriageway Schemes (inc VE)	3.250	3.495	3.530	3.500					
Safety Schemes	1.100	1.150	1.100	1.250					
Routine Surface Dressing (2011/12)	1.900	1.800	1.950	1.800					
Surface Dressing Pre-Patching (2012/13)	0.900	0.900	0.850	0.850					
Advance Site Investigation/Coring/Testing	0.090	0.085	0.075	0.090					
Total	7.240	7.430	7.505	7.490					

### Annex B

Revised Budget Allocations (excluding Major Schemes)					
	2012/13	2013/14	2014/15	2015/16	Total
Repayment of b/f capital				3.500	
Assessed Carriageway Schemes (inc VE)	3.306	3.569	3.604	1.639	
Safety Schemes	1.100	1.150	1.100	0.700	
Routine Surface Dressing (2011/12)	1.900	1.800	1.950	1.100	
Surface Dressing Pre-Patching (2012/13)	0.900	0.900	0.850	0.550	
Advance Site Investigation/Coring/ Testing	0.092	0.085	0.075	0.075	
Carriageways	7.298	7.504	7.579	4.064	29.945
Footways	1.350	1.350	1.350	1.300	5.350
Bridges	1.123	1.010	0.965	0.880	3.978
Street Lighting	0.500	0.500	0.500	0.500	2.000
Drainage	1.100	1.100	0.950	0.950	4.100
Total	11.371	11.464	11.344	11.194	45.373

# 3.5m b/f capital shown repaid in 2015/16

# Annex C- Additional Resources Requirement for the next 5 years

Structural Maintenance Budget Allocations (Major Schemes)										
						(£m)				
Financial Period	2012/13	2013/14	2014/15	2015/16		Total				
Major Schemes										
Iffley Road	0.600									
					Total	0.600				
Major Schemes (Additional Bid)*	1	1	1	1						
A4130 Bix Duals	0.570	4.370				4.940				
A420 Shrivenham Bypass	0.350		3.070			3.420				
A420/A34 Botley Road Jnctn & Cumnor Bypass		0.080	0.030	1.040		1.150				
A415 Clifton Hampden		0.130				0.130				
Total					Total	9.640				

General Maintenance Budget Allocations								
					(£m)			
2012/13	2013/14	2014/15	2015/16		Total			
0.6	0.6	0.4			1.600			
0.4					0.400			
				Total	2.000			
	<b>2012/13</b> 0.6	<b>2012/13 2013/14</b> 0.6 0.6	2012/13         2013/14         2014/15           0.6         0.6         0.4	2012/13         2013/14         2014/15         2015/16           0.6         0.6         0.4	2012/13         2013/14         2014/15         2015/16           0.6         0.6         0.4            0.4			

## Capital Strategy – Prioritisation Principles

- Priority 1: projects which enable compliance with our legal/ statutory duties including projects which address any infrastructure deficits related to statutory compliance.
- Priority 2: projects that generate revenue savings through the delivery of the new business strategy or service transformation proposals.
- Priority 3: projects where a major proportion of the capital from external sources which will be lost if the project fails to go ahead but subject to consideration of future revenue requirements.
- Priority 4: projects that contribute to the delivery of a smaller property portfolio through increased co-location or space utilisation or adaptation of new ways of working.
- Priority 5: projects that facilitate economic development and housing growth in particular in priority localities (Banbury, Bicester, Abingdon, Oxford City, Didcot and Carterton).
- Priority 6: projects that address cross-cutting issues, facilitate joint-working with partners or generate new/additional income.

This page is intentionally left blank

## CAPITAL INVESTMENT PLANNING 2012/13: SUMMARY ANALYSIS

	£000	Notes
Estimated Flexible Capital Resources		
A - Additional Flexible Resources	54,049	Includes estimated additional year settlement and
		prudential borrowing provisions, and released
		earmarked reserves banked for capital budget
D. Allocations means and to be informed back to the Comparate Dat for	40 500	setting
B - Allocations proposed to be returned back to the Corporate Pot for	16,588	Sheet 1
reallocation (based on specific proposals or results of initial feasibility studies)		
studies		
Total Estimated Flexible Reources (A+B)	70,637	
Estimated Flexible Resources Requirement for Consideration		
C New Capital Pressures / Prepagala (Elevible Passuress Paguirement)	66 202	Sheet 2
C - New Capital Pressures/ Proposals (Flexible Resources Requirement)	-00,202	Sheet Z
D - Resources Earmarked for Schemes Remaining on Hold	-4,170	
Total Corporate Flexible Reources Requirement (C)	-70,372	
Estimated Capital Programme Shortfall (-)/Surplus (+) (A+B+C)	265	

#### CAPITAL INVESTMENT PLANNING - 2012/13: CAPITAL PROGRAMME ALLOCATIONS

Ref.	Project	Total Project Cost £000	Project Specific Funding Available £000	Flexible Funding Required £000	Priority Category	Description/Notes	Recommendation
				0044)			·
Page 342	Allocations No Long Street Lighting - Part Lighting	980	<u>I (as of Octob</u> 0	<u>980 980 980 980 980 980 980 980 980 980 </u>	3	Following detailed dialogue with the energy provider, the expected budget savings for the part-night lighting programme can no longer be met. It is the energy provider's view that significant reductions in energy usage will result in energy cost increases. This will not realise the expected savings (£0.35m). Therefore, the invest-to-save business case is not achievable. The service put a new business case forward for a pilot LED lighting scheme under the Energy Reduction Programme. The new proposal is registered as a new pressure.	Return to the corporate pot to be reallocated
2	H&S Budget Surplus	1,080	0	1,080	1	Following the detailed analysis of the H&S budget requirements across the capital programme, a planned programme H&S has been developed. This enabled review of the reactive H&S expentidure and generated a surplus to requirement of £1m	Returned to the corporate pot to be reallocated
3	Deferred Interest Loans	764	0	764	1	As a result of reviewing with clients their building needs and their access to other forms of finance a considerable reduction in the demand was experienced. Clients either delayed the start of the work as they sought cheaper options or cancelled their loan application or were able to get reductions in work already started. The recently revised loan forecast now reflects the demand using the new approach and so is much reduced in its expectations.	Returned to the corporate pot to be reallocated
	Sub Total	2,824	0	2,824			

Ref.	Project	Total Project Cost £000	Project Specific Funding Available £000	Flexible Funding Required £000	Priority Category	Description/Notes	Recommendation
					_		
	Allocations put forw	ard to supp	ort New Pres	sures/ Prop	<u>osals</u>		
4	Schools Structural Maintenance Surplus	5,433	0	5,433	3	Given the national uncertainties over the schools funding, and the level of uncertainties in the basic needs and maintenance programmes, a £5.433m of unringfenced capital maintetance grant was inluded in the capital programme as a priority 3 and it was agreed that this position will be review this year. In light of the increased basic needs pressure, it is proposed that this allocation is added to the basic needs programme allocation to address the reported pressure.	Return to the corporate pot to be reallocated
Page 343 5	Secondary Schools Modernisation Programme (Provisional Sum)	3,331	0	3,331	3	This allocation was held as a contingency to address short-term secondary school modernisation issues pending the DfE's announcement of funding provision for secondary schools.DfE's new Priority Schools Building Programme was announced in July and an assessment was carried out to determine any eligible proposals from OCC. We can now confirm that there is no eligible proposal.In light of the DfE no longer being able to fund the Suitability and Modernisation Programmes (the new emphasis on Basic Need and Condition) and the increased basic needs pressure, it is proposed that this allocation is added to the basic needs programme allocation to address the reported pressure.	Return to the corporate pot to be reallocated

Ref.	Project	Total Project Cost	Project Specific Funding Available	Flexible Funding Required	Priority Category	Description/Notes	Recommendation
		£000	£000	£000			
6	Schools Structural Maintenance Programme	2,500	0	2,500	1	The Cabinet (in consultation with the Schools Forum) agreed prioritisation criteria for the use of this allocation in May 2011. The criteria included supporting the measures for reducing energy consumption across the schools estate. It is now proposed that £2.5m of this allocation is used to develop and deliver an Energy Reduction Programme specifically for the Schools Estate. The programme will be developed in line with the structural needs of the overall school estate.	Return to the corporate pot to be reallocated
D	Sub Total	11,264	0	11,264			
age							
e	Allocations to be Use	ed as Match	n Funding Pro	ovision			
ယ							
344	Future Transport Infrastructure Schemes	2,500	0	2,500	3	The Council agreed to allocate £10m additional funding allocation for transport programme in January 2011. Of which £6m was allocated to Structural Maintenance. It was agreed that the use of remaining £4m to be confirmed following the approval of LTP3. £1.5m of this £4m is already allocated to match fund schemes which received LSTF. The remaining allocation is proposed to address the decline in the footways condition and to contribute to the reduced Frideswide Square Scheme which is proposed to be also funded by S106 and external funding.	Return to the corporate pot to be reallocated
	Sub Total	2,500	0	2,500			
	Overall Total	16,588	0	16,588	)		

# CAPITAL INVESTMENT PLANNING - 2012/13: NEW PRESSURES & PROPOSALS (IN PRIORITY ORDER)

Ref	. Project	Total Project Cost £000	Project Specific Funding Available £000	Flexible Funding Required £000	Priority Category	Description of the Proposal /Notes
1	Annual Programmes- Additional Year Provisions	21,539	0	21,539	1	One more year is added to all annual programmes as part of the proramme planning process. It includes continuation of programme like annual H&S, essential Highways Maintenance, Schools Structural Maintenance, Schools Access Initiative, Minor Works. Further details could be provided upon request.
Page 345	Basic Needs Additional Funding Requirement (Net)	10,100	0	10,100	1	It is a statutory requirement to provide places, when demanded, for all children aged 5-18 years of age and a sufficiency of Children's Centre places. The most acute need at present continues to be in the primary sector. Population data for Oxfordshire continues to show a rise in the birth rate until at least 2012 indicating a trend towards increased admissions to year R (F1) until at least 2016. The current basic needs programme allocation in the capital programme is £18.65m to ensure provision of 1,495 pupil places at primary, secondary and special schools.18. The draft 5-Year Basic Need Programme shows that the latest forecast total programme cost at September 2011 is £28.750m (net of additional resources) which has been identified to provide 1,786 pupil places. The potential contribution from the Schools Structural Maintenance grant will be kept under review as further basic Needs are identified and capital grant allocations are confirmed.
3	Highways Maintenance (Carriage Ways & Footways)	2,000	0	2,000	1	The County's highway network is particularly susceptible to the effects of harsh winters. Water and ice entering the road construction are the main factors that cause widespread damage. To help address this, additional funds have been requested. Further investment is also needed to improve the condition of our busiest footways which are also affected by the effects of harsh winters.
4	A4130 Bix dual carriageway - Structural Maintenance	4,900	0	4,900	1	This section of A-road needs full reconstruction in both directions (equivalent to approximately 4 km lane length). Lane widening and safety fencing are also likely to be required. The cost of the work is likely to be in the region of £4.9m. We propose to design this scheme during 2012/13 for implementation during 2013/14.

	Ref.	Project	Total Project Cost £000	Project Specific Funding Available £000	Flexible Funding Required £000	Priority Category	Description of the Proposal /Notes
Page 346	5	A420 Shrivenham Bypass - Structural Maintenance	3,400	0	3,400	1	The Council received approx £1.8m of detrunking grant approximately 5 years ago to carry out repairs to this bypass. As there were insufficient funds available to repair the full length, the funds were directed to the areas of worst deterioration at that time. The remaining areas now need attention. This is due to progressive weakening of the foundation layers due to poor ground conditions. This scheme would be designed during 2012/13 for implementation during 2014/15. The scheme estimate is currently £3.4m.
	6	A420/A34 Slip Road & Cumnor Hill Bypass - Structural Maintenance	1,200	0	1,200	1	Areas of road between Botley interchange and the A420 Farmoor turn are in need of repair. More site investigation and analysis is required to ensure the solution is resilient to climate effects. The road is a Premium Bus Route, has a nearby park & ride site and is a major artery into Oxford. This scheme will be designed between 2013 and 2015 for implementation during 2015/16. The estimated cost of this scheme is currently £1.2m.
	27	A415 Clifton Hampden - Project Development & Design	130	0	130	1	Approx 1km of carriageway needs reconstruction at this location. The scheme will be designed during 2013/14 but held in reserve. The estimated cost of the design work is £0.13m.
		The Upgraded Command & Control Function (conditional approval)	1,150	0	1,150	1	In December 2010 the central government terminated the FiReControl project without delivering any significant infrastructure improvements – leaving FRA's across England relying on their individual legacy systems. This reinforced the need for command & control systems that are both resilient and could deal with a high volume of calls / spate conditions. The primary objective is to achieve a resilient FRS command and control function for Oxfordshire - maximising the use of technology to improve both functionality and capacity, as well as creating efficiencies through a collaborative approach. The scope of the proposal is initially dependent on the agreement of the remaining two FRA's to progress the project in a specific way. We are currently working on several options which will improve the interoperability and resilience of the C&C function, though the ability to generate revenue savings or secure grant funding will decrease accordingly.

Ref.	Project	Total Project Cost £000	Project Specific Funding Available £000	Flexible Funding Required £000	Priority Category	Description of the Proposal /Notes
9	Public Rights of Way Footbridges- Replacement & Repairs Programme	500		500	1	The Countryside Service is responsible for ensuring the public rights of way network [PRoW] of 2600 miles is safe and accessible for the public to use. In practice this means signposted at the side of the road, free from obstruction and vegetation maintained so routes can be used with reasonable ease. As part of this duty the Service is responsible for a large number of assets which require maintenance & repair as required. This includes 3000 'crossings' which include bridges, culverts & fords. It is a sizable task for which a modest revenue budget of £60k is available. This budget has been reduced by 10% in this area from April 2011 with no capital allocation during the current financial year.Therefore, we propose that Capital allocation of £100k pa to meet the increasing cost of replacing the existing sub 8m kit bridge stock.
Page 347	Thames Towpath Reconstruction (Sonning Eye, Goring, Farmoor)	465	0	465	1	A 350m section of the Thames Towpath on the SE county boundary near Sonning [Eye & Dunsden Fp20] needs repair. The existing concrete bank work is beyond its design life. The damage is located in a prominent place on a well used section of the towpath and in close proximity to the communities of Sonning, & Caversham and well within walking distance of Reading. Planned investment now could save additional cost & prolonged closure of the towpath following a catastrophic collapse.
11	RFID- Phase 2 (subjec to the results of the public consultation)	965	965	0	2	The Proposal for the future of Oxfordshire's Libraries includes the extension of RFID self-service to all the libraries in the county that currently lack it. Investment in self service technology in the remaining libraries would be in the context of the proposed use of volunteers in those libraries. Self-service would both reduce the number of routine transactions to be undertaken by staff or volunteers, and allow volunteers to support customers in borrowing items from the library without the need for volunteers to undergo the extensive training and ICT / Data Protection clearances that would be required for them to use the Library Management System. The investment required to install self service in the remaining 27 libraries is estimated to be £965,000. This would be funded through utilising any further available developer contributions and by a revenue contribution to capital from the Efficiency Savings Reserve.

	Ref.	Project	Total Project Cost £000	Project Specific Funding Available £000	Flexible Funding Required £000	Priority Category	Description of the Proposal /Notes
Fage 348		Schools Energy Reduction Programme- Additional Funding Requirement	3,500	1,000	2,500	2	Nearly £4m of investment opportunities have been identified by the current Property Consultants within the Schools estate. Some of this investment can be met by the existing SALIX fund; however this is historically oversubscribed. It has therefore been proposed through the Schools Structural Maintenance Programme to allocate £500k per year for energy reduction projects to cover: • a rolling fund similar to the existing Salix fund (payback of 5yrs or less); • match funding for Prudential loans; • support for boiler replacements to fund the additional costs of biomass boilers. We also seek an additional £250k per year of prudential borrowing to fund energy efficiency and renewable energy schemes which do not meet the Salix fund criteria (principally a pay-back period of less than five years.). Note that future of the SSM Grant may be subject to changes by the DfE. If there is a significant shift in this position, we will go back to Schools to agree a funding strategy for the overall Schools Energy Reduction Programme.
đ		The ECH Programme- Additional Funding Requirement	4,000	0	4,000	2	As part of the service & resource planning process for 2009/10 a capital budget provisions of £1.8m for adaptations to existing buildings and £4.7m for new schemes were created. After taking into account actual expenditure to date and commitments of £2.972m, the remaining budget provision £3.528m. Since then there has been a 50% reduction in the HCA's grant budget which means that 'affordable housing' such as ECH now needs to find new forms of capital and revenue subsidy. These reductions in HCA capital subsidy put LAs under more pressure to either provide direct capital contribution or free land (or less than best value disposals) in order to meet the need for more affordable housing. When considering the recent changes to the policy and funding frameworks affecting the ECH provision, it is clear that the Council will need to make further investment in this area over and above the sums available. Although it is difficult to determine the exact level or timing of this investment for the next 5 years models have been tested. The additional funding requirement is baded on this model.

Ref.	Project	Total Project Cost £000	Project Specific Funding Available £000	Flexible Funding Required £000	Priority Category	Description of the Proposal /Notes
14	Energy Strategy Implementation (Non-Schools & Street Lighting Pilot)	2,773	0	2,773	2	More recent analysis has shown that likely increases in the cost of energy are significantly stronger drivers to invest in energy efficiency. Over the next five years, the Council's energy prices are forecast to increase by 50%. For the Corporate estate and street lighting, the cost pressure above the 2010/11 baseline is £386k fo 2011/12 (across all fuels including the energy tax) rising to £2.4m by 2015/16. With regards to corporate property, the funding will be invested in a range of energy efficiency measures, such as lighting improvements, insulation and solar water heating. With regards to Street Lighting, we are proposing a pilot in a market town, as part of the planned repairs and maintenance work to invest £300k to convert between 750 to 1000 street lighting columns to LED or Dimmed lanterns. If the pilot is successful, we want to introduce a programme of works across the following four year to continue with the same approach. It is difficult to determine the exact programme of works to deliver the required level of cost avoidance across the next five year.

R	lef.	Project	Total Project Cost £000	Project Specific Funding Available £000	Flexible Funding Required £000	Priority Category	Description of the Proposal /Notes
Page 350	15	Broadband (OxOnline) Project	13,860	3,860	10,000	2	The Council was recently allocated £3.86M to aid the deployment of superfast broadband in the county. The funding is for the capital cost of rolling out superfast broadband infrastructure in the market 1 areas, and cannot be used as revenue. Local authorities are expected to at least match fund their allocations, with the remainder of the funding coming from a network operator selected through a competitive dialogue process. The Council is also confronted with significant investment costs to refresh the existing OCN first established in 2002 and to deliver Public Service Network (PSN) standards. These costs are estimated at £5.1 Millions. At the same time, annual revenue costs of maintaining the OCN will continue to rise (by up to £0.5 Million) because we believe that up to 65% of schools will switch away from the OCN to more cost effective commercial options by the end of 2015. Focusing all further investment in Oxonline rather than OCN will mean that the Council can meet its own requirements for the corporate buildings and PSN standards whilst divesting itself of the responsibility and risk associated with maintaining its own Oxfordshire private network. The transition of schools from the OCN to commercial alternatives can be actively managed to minimise financial risk to the Council and to ensure continuity of provision for schools. Taking the OxOnline route for delivery rather than the conventional OCN Refresh route should save the Council approximately £1.4 Million in annual revenue expenditure from FY 2016/17.
	16	Frideswide Square- Reduced Scheme	3,470	2,525	945	3	This is a lower cost "transport only" scheme, reducing the public realm element. However, it needs to be acknowledge that the public realm element is needed to make the transport scheme work. Therefore, the service also focuses on reducing costs through the use of less costly materials. Based on what match funding we are likely to have (Developer Contributions + West End), and the notional 45/55% split, in funding terms (round numbers) we are looking at a £3.5m scheme, £1.5m funded from our Future Transport Infrastructure Schemes budget - £0.5m from 2013/14 and £1m from 2014/15 - plus £2m DCs and West End.

Ref.	Project	Total Project Cost £000	Project Specific Funding Available £000	Flexible Funding Required £000	Priority Category	Description of the Proposal /Notes
17 Doo Doo Doo Doo	Asset Strategy Implementation Programme- Additional Funding Requirement	1,230			4	The Council approved a new Asset Strategy in February 2011. This strategy includes a 25% reduction target in the size of the non-school property portfolio. The strategy is being delivered through the Asset Rationalisation Programme, with further opportunities for rationalisation to be identified through Asset Led Locality Reviews. The Programme also helps to enable the implementation of New Ways of Working across the organisation. The estimated pump-prime capital funding requirement for the Programme has increased to £5m, therefore £1.23m capital is required in addition to that already approved in the capital programme. It is expected that this funding requirement will be met by additional capital receipts which will come forward as the programme develops or by match funding provisions put forward by partners for locality review proposals. Therefore, the disposal and additional income target for the ASI programme is increased by £1.23m. However, the timing of delivering this targetted contribution still needs to be confirmed and may fall outside 5-year period because of the complex delivery arrangements or the nature of the agreements by partners. Therefore, our current planning assumption is that we would need use corporate funding to pump-prime the investment.
18	Non-Schools Property Structural Maintenance Programme	600	0	600	4	The required maintenance need for the non-school corporate property portfolio at March 2010 prices was £7.27m. The revenue budget allocated for repair and maintenance of the non-school corporate property portfolio in 2011/12 is £2.23m. After the allocation of funding for cyclical and responsive repairs, just £467,000 has been allocated for planned programmed repairs and maintenance. This represents just 6.42% of the required maintenance need and barely half the value of repairs in the three highest priority categories. Annual demand for and expenditure on responsive repairs and maintenance has for several years exceeded £1.4m. This represents 60% or more of the £2.23m budget available. Good property management practice suggests that c60% to 70% of the budget should be invested in cost effective planned programmed repairs with no more the 40% of the available budget spent on relatively costly responsive and day to day repairs.
	Total	32,643	9,580	66,202		

#### CAPITAL INVESTMENT PLANNING - 2012/13: SCHEMES ON HOLD

	Ref.	Project	Total Project Cost £000	Project Specific Funding Available £000	Flexible Funding Required £000	Priority Category	Description/Notes	Recommendation
┝		Schemes on hold (as	a nor Eob 11	1)				
-ago	1	Bicester Library - new library and offices as part of town centre redevelopment	1,200	477	723	5	Provision of new library and offices as part of town centre redevelopment by Cherwell District council. Plans have, therefore, been agreed in principle to relocate the library to the new first floor premises as part of a civic space in the re-developed shopping centre. Figures in this update are based on the latest CIB discussion where the Board agreed in principle to support the scheme subject to achieving greater level of certainty about the level of future developer contributions through negotiations with the CDC (£477k S106 funding already secured for this projects).	Agreed and included in the Capital Programme as per November 2011 Financial Monitoring Report
266	ר 2	Bicester Market square (developer contribution funded scheme)	1,000	1,000	0	5	The main aim of the project is environmental enhancement, with safe pedestrian movement and stronger links to the rest of the town centre. Important to invest in Bicester given housing growth issues and ongoing congestion problems. Scheme is fully district council &	Remain on Hold

Ref.	Project	Total Project Cost £000	Project Specific Funding Available £000	Flexible Funding Required £000	Priority Category	Description/Notes	Recommendation
" Page 353	Peppard School - Major Scheme	496	40		6	The Major scheme was intended to combine replacement of an aged temporary classroom with a number of suitability issues, including staff facilities. The replacement of the school's aged temporary building with a newer temporary building (the only Basic Needs element and costed @£117k) has not yet been carried out due to refurbishment of the existing building, and is being cosidered alongside the aspiration of the governing body to relocate the school to a new site within the village. The relocation of the school would address both the aged temporary classroom issue and a range of suitability issues with the existing building and grounds. If a replacement temporary building is required at short notice £117k will be resourced from the Annual Programme for the Removal/Replacement of Temporary Classrooms. This element of the project and related financial pressure should remain on hold until the outcome of the feasibility work for the relocation of the school is costed and potential funding sources confirmed.	Recommended to remove from the list

Ref.	Project	Total Project Cost £000	Project Specific Funding Available £000	Flexible Funding Required £000	Priority Category	Description/Notes	Recommendation
Page 354	John Watson - Post 16 block - Major Scheme	1,250		1,250	6	The Council allocated £250k budget to evaluate if basic need/post-16 accommodation needs could be met solely through the provision of a temporary building. A review by Property & Facilities has concluded that site constraints and the unique needs of this special school cannot be met by simply replacing the existing 2 classroom temporary building with another building of similar construction. However, in the short term, John Watson post-16 students can be educated in the new Mabel Prichard sixth form facilities whilst numbers from this school remain low. A review of Basic Need pressures across all Special Schools will be undertaken and identified needs will be prioritised as part of the CE&F Basic Need Programme. As a result, the allocation included in the capital programme for 2012/13 is transferred in the overall basic need programme pending a more detailed analysis of basic need pressures and identification of preferred accommodation solutions. Therefore, there is no need to keep additional £1.25m on hold for this scheme.	Recommended to remove from the list
5	Banbury Library and Mill Art Centre	5,785	110	5,675	6	The original project aimed to integrate the creation of this facility within a new masterplan to create a cultural quarter within Banbury which includes redevelopment of an adjacent site by the private sector as a joint project with the district council. The scope of this project is currently under review with a view to position the future work in Banbury as a regeneration project, enabling and supporting growth in the northern part of Oxfordshire.	Remain on Hold

Ref.	Project	Total Project Cost £000	Project Specific Funding Available £000	Flexible Funding Required £000	Priority Category	Description/Notes	Recommendation
6	Thame Fire Station - relocation to new site	2,300		2,300	6	Replacement of Thame fire station. The main reasons are a very dated building layout on a constrained site. We still have not found a suitable site for this scheme. The service also considers it more appropriate to rethink what is actually required in terms of the Service's emergency response needs for this station (and also for the Wallingford Fire Station) before going ahead with any major refurbishment works.	Remain on Hold
	Halls & Kitchens Programme- Hornton Hall	745	0	745	6	Provision of a new hall and modernisation of classrooms - meeting current standards (no existing hall). In light of the DfE no longer being able to fund the Primary Capital , Suitability and Modernisation Programmes (the new emphasis on Basic Need and Condition) and the increased basic needs pressure, this project should be removed from the list. The school has been advised of this proposal.	Recommended to remove from the list
כר	Overall Total	12,776	1,627	11,149			-

3

#### Breakdown of the Overall Total

Total (Schemes to be removed from the List)	2,491	40	2,451		Peppard- Major Scheme, John Watson- Major Scheme & Hornton School- Provision of a Hall	
Total (Schemes Remaining On Hold)	9,085	1,110	7,975		Bicester Market Square, Thame Fire Station and Banbury Library & the Mill Schemes	
Total (Schemes already agreed)	1,200	477	723	NA	Bicester Library	

Page 356

This page is intentionally left blank

Agenda Item 8

# DIRECTOR OF PUBLIC HEALTH FOR OXFORDSHIRE ANNUAL REPORT V

Reporting on 2010-2011 Recommendations for 2011-2013 Produced: November 2011

Page 357

#### Director of Public Health for Oxfordshire Annual Report V

#### Purpose of this report

This is an independent report produced by the Director of Public Health for Oxfordshire.

Its purpose is to use the best available science to point the way forward to better health and wellbeing for Oxfordshire.

This report reviews the previous four years of Director of Public Health annual reports, re-assesses priorities and makes recommendations for change.

### This report reanalyses the scientific information in the Joint Strategic Needs Assessment (JSNA) and other key data<sup>\*</sup>, and draws conclusions about:

- > Is this topic still a priority for Oxfordshire?
- What progress has been made against recommendations in the previous four annual reports?
- What further recommendations need to be made to improve health and wellbeing in this county?

It is appropriate to review the previous four years of annual reports because we stand at the point of change: The advent of a new government and the prevailing economic situation means that all public sector organisations are undergoing fundamental change.

The planned abolition of PCT's and Strategic Health Authorities and their replacement by GPs in a leading role fundamentally changes the way health services are driven. We are also accommodating radical change and significant cost reductions in local government. In addition, more emphasis is placed than ever before on local people driving local change. At the same time local hospitals and community services are merging to form large NHS Trusts which are more independent and have more freedoms than ever before.

Throughout all this change public health is 'coming home' to local government after a three decades sojourn in the NHS.

We stand at the point of change, and yet at the same time we serve the same population whose problems and issues change only gradually from decade to decade.

Amid so much change, it is highly appropriate to take a fresh view of old problems, review progress and set out clearly and concisely where our efforts need to be placed.

This annual report aims to carry out these tasks.

It is intended that this report is used by planners of services across the County. Its production has been timed explicitly to influence the new Health and Wellbeing board as it sets its priorities. It is therefore deliberately pithy, brief and concise yet wide ranging: it is intended to be used, not to gather dust on shelves.

I hope you enjoy it and more importantly, use it.

Dr. Jonathan McWilliam Director of Public Health for Oxfordshire November 2011.

<sup>\* (</sup>there is a list of the sources used at the end of the report.)

#### Contents

Contents	3
Chapter 1 - The Demographic Challenge	4
Chapter 2 - Breaking the Cycle of Deprivation	9
Chapter 3 - Mental Health: Avoiding a Cinderella Service	20
Chapter 4 - The Rising Tide of Obesity	23
Chapter 5 - Alcohol: What's Your Poison?	27
Chapter 6 - Fighting Killer Diseases	32

#### Chapter 1 - The Demographic Challenge.

#### Introduction

The previous four Director of Public Health annual reports have highlighted the challenges posed to services by the growing number and proportion of older people in Oxfordshire. It is a blessing that long lives and good health are increasing steadily in this County, but service planners face the challenge of redesigning services to meet the needs of older people in the face of changing expectations and a harsher fiscal environment.

### What does the Joint Strategic Needs Assessment say about the Demographic Challenge?

- > The number of older people in Oxfordshire continues to grow as expected.
- The growth in the number of people aged 85+ is roughly in line with the England average, But: The growth in the number of older people is not uniform across the County. It is markedly higher in our more rural districts than in the City. West Oxon has the highest rates, followed in descending order by Cherwell, South and Vale with the City far below. This is shown in the figure 1.
- The proportion of older people in the population also continues to increase, which means that every pound spent from the public purse has further to go.
- The cost of caring for older people increases markedly with age, rising into the last year and month of life. This is true for both health care and social care. This is shown in figures 2.
- Older people rightly demand and expect a flexible range of services built around their individual needs so that they can maintain independence and stay close to home for as long as possible. A new generation of services is required to meet these needs.
- An increasing number of people are engaged in caring for elderly friends and relatives and many more volunteer their help. Many of these people are elderly themselves. We are dependent upon these friends, relatives and volunteers. Support to enable carers to care and the framework which makes volunteering possible must be husbanded.
- These challenges are faced by the whole of our society. The predicament we are in as a nation and our ability to fund the services as a country have been spelt out clearly in the recent Dilnot report.
- There are wide variations in referrals for older people in all parts of the NHS and social care systems. This lack of standardisation warrants further investigation.
- Access to services for the elderly population living in rural areas is a continuing cause for concern.
- There is a growing number of people with dementia in the County who require access to new emerging treatments.

#### Key Data.

The following charts tell the whole story. Figure 1 shows the number of people aged 85+ rising into the future. Note the different experiences of the Districts within Oxfordshire, with West having the greatest increase and the City far below the rest. The fact remains that the overall rate of growth is just above the national average.

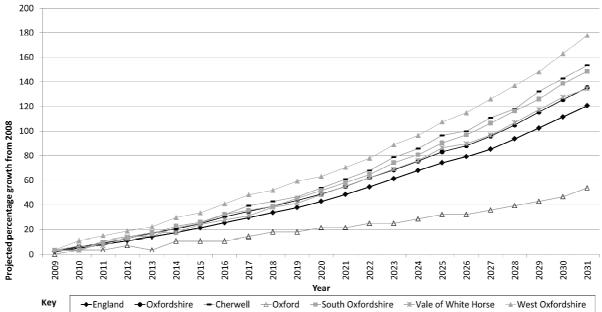
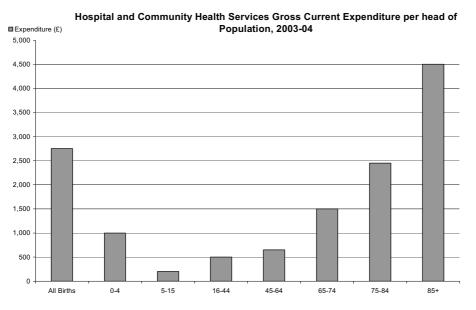


Figure 1 - Projected population - England, Oxfordshire and districts - estimated percentage growth from 2008 in those aged 85 years and over

Figure 2 - Department of Health data showing how the cost of health care rises rapidly with increasing age.



The same picture is true of social care and this puts extra pressure on Local Authority budgets. For example, the average age of a person entering a care home in 2011/12 is 86 and the average age of a person starting a care package is 84. Compared with a person aged over 65, a person aged over 85 is 3.5 times more likely to require a new care package and 4 times more likely to require a care home

placement. A person over 90 is 4 times more likely to need a care package and 5 times more likely to need a care home. As the number and proportion of older people in the population grows, the pressure on health and social care to find new ways of doing things will increase. The only solution is to work together as one, particularly with the NHS.

#### Is 'The Demographic Challenge' Still a Priority for Oxfordshire?

#### Most certainly, IT IS.

## This is the absolute immediate priority and it dwarfs all other priorities in this report. New approaches to the care of older people must be found if the public sector is to remain solvent: we cannot wait.

The recipe for success is becoming clearer all the time. The basic principles bear repeating here. They are:

- 1. Preventing disease where possible in the middle decades, investing in services backed by scientific evidence.
- 2. Minimising the impact of disease once it has begun e.g. through early detection programmes and expert patient approaches.
- 3. Having a single set of service priorities and goals across Oxfordshire's public sector so that public spending in this County is properly aligned (expressed as clear outcome measures and explicit targets).
- 4. Finding solutions which treat health and social care as though they were a single service.
- 5. Working hand in glove with the public at all stages.
- 6. Creating a smooth 'flow' of services from prevention through treatment-andcare and on into rehabilitation.
- 7. Balancing 'everyday' services for the common conditions faced by the vast majority with 'specialist' services for those with rarer conditions and commissioning these specialist services selectively and with great care.
- 8. Balancing services which are 'closer to home' while delivering modern, high quality services.
- 9. Commissioning services using tight specifications based on outcomes, the best evidence and delivery of explicit results.
- 10. Looking intelligently at wherever REFERRALS are made from one part of the 'system' to another and reducing those which are unnecessary. The decision to refer is the decision to open the public purse, this includes all types of referrals. These include
  - > Self referrals by the public to A&E or to GPs.
  - GP referrals to consultants.
  - > Referrals from community specialists to consultants.
  - Referrals from one consultant to another (a particular worry in Oxfordshire).
  - Referrals and applications for social care.
  - (NB looking at referrals *is* a two-edged sword, as the same careful analysis *can* also result in some increases in referrals where quality is found wanting).
- 11. Working in partnership with private providers of care.
- 12. Caring for Oxfordshire's carers and supporting volunteers.

- 13. Working with older people to put their care into their own hands wherever we can afford to do so.
- 14. Focussing on high quality end-of-life care.
- 15. Creating a climate in which communities can draw on their own resources to help themselves.
- 16. Identifying and using the contribution other organisations can make not just the NHS and adult social care. Issues like transport, housing, the fire and rescue service and trading standards, are crucial.

### What Progress has been made Against Recommendations in the Previous Four Annual reports?

In summary:

- > This topic is now well-recognised as being of prime importance.
- > Oxfordshire has made good progress in recognising this challenge early on.
- Partnership working is strong and scrutiny committees have made a valuable contribution. We have the opportunity to strengthen this further through the new Health and Wellbeing Boards.
- The importance of good care for our carers has also been recognised and there has been a welcome increase in resources used to fund helpful initiatives such as carers' breaks. This work needs to be further strengthened.
- Preventative services such as screening services (e.g. the new bowel screening programme) and immunisations services (e.g. 'flu jabs') continue to perform well.
- The care of people with dementia is also improving steadily since a specific group was formed to take this forward. This needs to be maintained.

#### However:

- We have not been immune from structural challenges which are part of the way England's health and social care system is set up. As the 'Dilnot Report' highlighted, it is difficult to marry seamlessly the 'free-at the-point-of-delivery' NHS system with a social care system which is gate-kept by means-testing and thresholds for care. This has shown itself in our struggles to manage the care of people at discharge from hospital into community hospitals or to other provision.
- The scope of potential joint work for older people is usefully set out in our 'Ageing Successfully' strategy, <u>but</u> this is too weak on action planning and *delivery* of concrete results to drive work forward. This needs to be rectified.
- We have also yet to identify and agree a set of outcome measures relevant for Oxfordshire for the care of older people for all public sector organisations. Without this we have no compass to steer by and no yardstick to measure progress. This must be a major priority for the new Health and Wellbeing Board.
- We have yet to strike the right balance in this County between 'District General Hospital' services for the majority and 'Specialist and Super-specialist' services for the few. It is a great boon to have internationally renowned hospitals on our doorstep, but it is another two-edged sword. Because we can only spend each pound of public money once, we need to look carefully at referral rates from one consultant to another all of which commit tax payer's money. We need to secure the right balance between high quality care and affordability.

#### Recommendations

#### 1. Strategic Priorities for the Health and Wellbeing Board

By March 2012 Oxfordshire's Health and Wellbeing Board should establish an effective subgroup specifically designed to take forward practical work that will make an impact on all of these issues. Specifically the subgroup should:

- Be led by adult social care and clinical commissioning Group representatives working together with NHS provider trusts, other service providers the voluntary sector, public representatives and carers.
- Agree clear outcome measures and process targets for 2012, 2013 and 2014 which bind together the efforts of all organizations in a single direction.
- Set clear local trajectories for each outcome measure and performance targets. Performance against these should be monitored and reported publicly through the Health and Wellbeing Board.
- > Ensure that plans are produced to correct poor performance.
- The work program should include the commissioning of practical services which will:
  - prevent disease in older people through screening and immunization programs (e.g. screening programmes such as Bowel screening health checks etc and flu jabs).
  - o increase the number of carers offered help and support.
  - demonstrate evidence of effective use of the new direct payments for older people.
  - demonstrate that variations in all referral rates will be looked at systematically and action taken.
  - ensure that lengths of hospital stay are minimized while quality is kept high and the figures for delayed transfers of care are reduced.
  - strengthen the careful monitoring and control of specialist-to-specialist referrals for older people so that quality is balanced against cost.
  - show that readmission of patients to hospital or unnecessary admission of patients to nursing homes and long-term care is minimized.
  - $\circ~$  ensure good end-of-life care and high quality care for people with dementia.

#### 2. Strategic Priorities for the Oxfordshire Clinical Commissioning Group

By March 2012 Oxfordshire's Clinical Commissioning Group should be fully engaged in joint planning through the Health and Wellbeing Board for improving the care of older people in Oxfordshire, and should plan a general review of the variations in self-referrals, GP referrals and consultant to consultant referrals for Oxfordshire's population.

#### 3. Need for Strong Public Involvement

By June 2012 the Health and Wellbeing Board should ensure that its Public Involvement Board is fully engaged with older people across the County and is in a position to insert their views directly into the planning process.

#### 4. Need to Scrutinise Plans

By September 2012 Oxfordshire's Joint Health Overview and Scrutiny Committee should scrutinize the Health and Wellbeing Board's arrangements for care of older people and should expect to be able to scrutinize a concrete plan based on the items in the recommendations above.

#### Chapter 2 - Breaking the Cycle of Deprivation

#### Introduction

Previous annual reports have made the case for concentrating the efforts of all organisations on 'Breaking the Cycle of Deprivation'.

What do we mean by this? We mean that in this County there are a relatively small number of wards where social disadvantage and poorer life chances are handed down from generation to generation. Previous reports have shown that these areas are found primarily in parts of Banbury and Oxford and larger market towns.

This message <u>has</u> been grasped by organisations and mainstream services *are* beginning to be re-shaped to focus on these areas. The overall objective has to be to level-up standards across the County where possible.

The question arises, 'is this still an issue, or have we solved it'.

This chapter attempts to answer this question.

This question is now particularly acute as GP Commissioners arrive on the scene to invest half-a-billion pounds of public money in health services per year.

GP commissioners will build up a county plan from locality plans; it will be a challenge for them to face the need to redistribute resources to break the cycle of deprivation.

### What does the Joint Strategic Needs Assessment say about Breaking the cycle of deprivation?

On this topic we can safely let the Joint Strategic Needs Assessment findings do the talking for us. Key indicators from this and companion documents show that:

#### Indicator 1 - Child Poverty

The County's Child Poverty Strategy shows that in Oxfordshire there are 15,660 children living in poverty, which is almost 12% of all children in the county. (Poverty is defined as living in a household with 60% less than the average household income<sup>\*</sup>). The experience of poverty is not just about lack of money, it's about life chances for young people - a young person participating in a local workshop summed it up as follows "Poverty.... It's what's in your life, not what's in your bank account".

Four out of five children living in poverty live in our towns and the City and one fifth live in rural areas. (12,315 in the City, Banbury and larger market towns and 3,345 in rural areas). This is low compared to the national average, **but** variations between parts of the county tell the critical part of the story.

- Almost one in four (23%) of children in Oxford City (5800 children) are living in poverty.
- Ten wards in Oxford, one in Banbury and one in Abingdon are in the worst 25% in England for levels of child poverty, these are Banbury Ruscote, Barton & Sandhills, Blackbird Leys, Carfax, Churchill, Cowley Marsh, Iffley Fields, Littlemore, Lye Valley, Northfield Brook, Rose Hill & Iffley, Abingdon Caldecott.

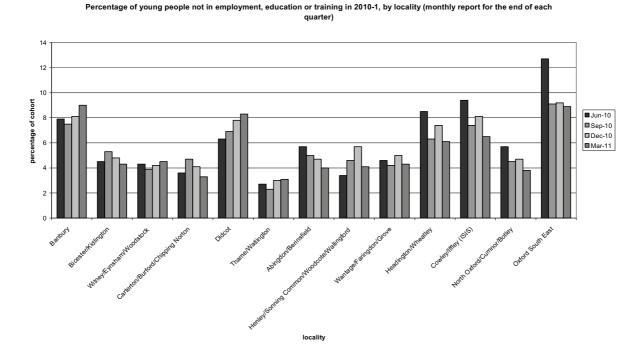
<sup>\*</sup> In this case, the average used is the Median which is the middle of the range of all household incomes

This indicator shows clearly the areas where our attention needs to be focussed to break the cycle of deprivation.

#### Indicator 2 - Young People Not in Education, Employment or Training

This provides a useful indicator of overall life chances for our young people. Being in education, employment and training helps to provide young people with the skills they need to step out of the cycle of deprivation. The overall picture across the County has improved since 2009 following focussed action, but a closer look within the county shows where the major problems lie. Banbury, socially disadvantaged areas of Oxford and Didcot have a higher percentage of young people who are not in education, employment or training than elsewhere in the County. Rates in Didcot and Banbury are the only places where rates are still increasing.

5.9% young people in Oxfordshire aged 16-18 were classified as NEET in 2010-11. This was higher than the South East average of 5.4% for the same period but lower than the England average, which was reported as 7.3% at the end of 2010.

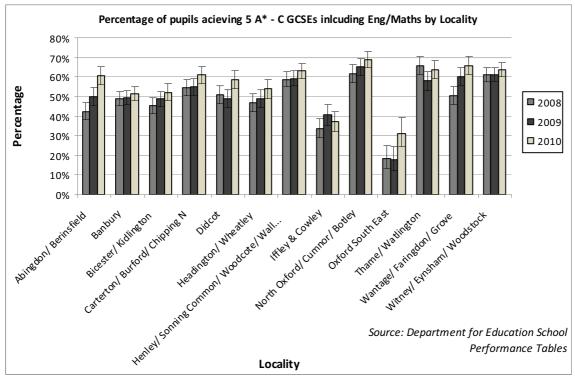


#### Figure 3 - Percentage of Young People Not in Employment, Education or Training

#### Indicator 3 - Unemployment and Benefit Claimants.

Being in regular work helps individuals and families to improve their life chances and so helps to break the cycle of deprivation. The rate of people claiming Job Seekers Allowance (JSA) in England has been declining slowly since the peak in April 2009, and seems to have levelled off during 2010-11 but is still above pre-recession levels. The number of people claiming unemployment benefits in Oxfordshire has largely mirrored national trends through the recession, and, thankfully, has always remained well below the England average.

However, some parts of the county have percentages of people claiming Jobseekers Allowance (JSA) which are well above England averages, especially in parts of the City and Banbury. For example, 5.9% of people of working age in Blackbird Leys are claiming Job Seekers Allowance, 4.6% in Northfield Brook and 4.8% in Banbury Ruscote, compared with an Oxfordshire rate of 1.8% and an England rate of 3.7% (figures from Dept for Work and Pensions, April 2011).



#### Indicator 4 - Educational attainment

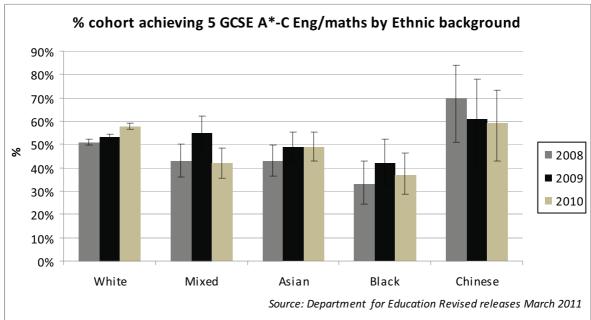
Figure 4 - GCSE Attainment

In 2010 the number of young people achieving at least 5 GCSEs with grades of A\*-C including English and Maths has risen in almost all areas of the County since 2009. The only exception was the Iffley/Cowley locality in Oxford which will feature in next year's annual report. The 2011 data still awaits full analysis but shows a small fall against national trends.

As the chart shows, there are still stark differences between different areas of the county. Achievement rates in North Oxford/Cumnor/Botley are more than twice as high as those 5 miles away in South East Oxford area which covers the wards of Blackbird Leys, Rose Hill and Iffley, Littlemore and Northfield Brook.

There are also some remaining inequalities in achievement rates by ethnic group. These are shown in figure 5 which shows that results for black, Asian and mixed ethnic children were significantly poorer than their white counterparts.





#### Indicator 5 - Teenage Pregnancy

In terms of the 'cycle of deprivation', teenage pregnancy is both a challenge and a success - there are still inequalities across the County, **but targeted action has shown that previously very high rates in the City have fallen steadily over the last 5 years.** This is a major success.

Overall the Oxfordshire under 18 conception rates is decreasing, broadly in line with rates in England. Oxfordshire has the 17th 'best' rates for all Local Authorities in the Country and those Local Authorities with lower rates tend to be smaller authorities in leafy shires with few areas of deprivation.

For Oxfordshire teenage pregnancy remains a useful and relevant measure of social disadvantage and poor life chances for children, young people and families. The most recent analysis shows that **Oxfordshire has 8 hotspot wards with particularly high rates**; hotspots are defined as those wards with more than 60 conceptions per year per 1,000 females aged 15-17 years. This is a cause for concern, but is also an improvement thanks to the attention we have given to this problem: the 8 current hotspots compares with 10 last year and 18 the year before that. The 8 current hotspots include 5 wards in Oxford, 1 in Banbury (the highest) and 1 each in Witney and Didcot. The wards with the highest rates are:

- Grimsbury and Castle (the highest), Banbury
- Northfield Brook, Oxford.
- St. Mary's, Oxford.
- Iffley Fields, Oxford.
- Barton and Sandhills Oxford.
- Blackbird Leys, Oxford.
- > Didcot Park, South Oxfordshire.
- > Witney Central, West Oxfordshire.

#### Indicator 6 - Crime

Overall crime rates in all districts of Oxfordshire continued to fall throughout 2010-11. The total number of crimes reported in the County fell by 4% in 2010-11 with violent crimes falling by 20%, Criminal Damage by 9.4% and burglary by 13%.

The picture here is once again uneven across the County. The greatest number of crimes occur in Oxford City, though crime rates there have been falling at proportionately higher rates than that in other parts of the county. Public order offences are more prevalent in the city centre while incidents of domestic burglary and domestic violence are more scattered. A summary of local crime figures highlights crime rates which are higher than the national average is included below.

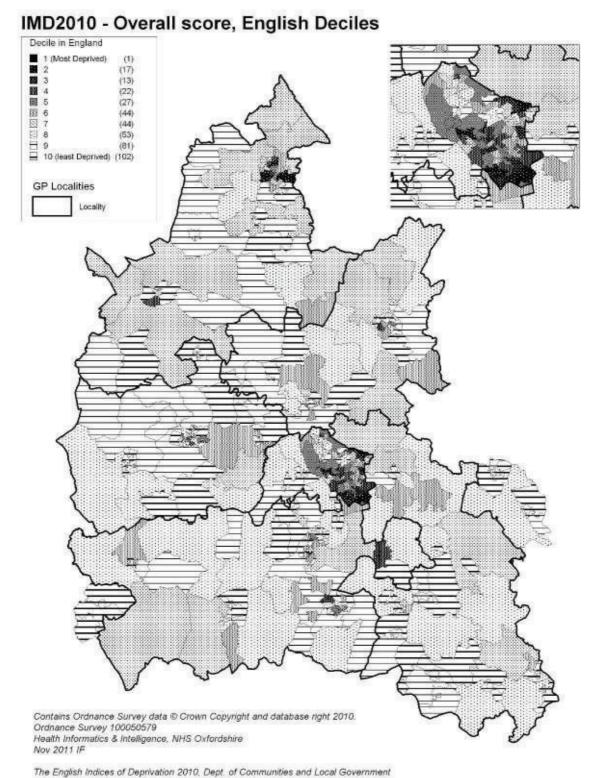
	OXFORD CITY	SODC	WODC	VALE	CHERWELL	England AVERAGE
Burglary	9.7	7.6	5.0	4.4	5.4	9.6
Criminal damage	15.4	9.7	9.1	7.9	10.7	12.7
Drug offences	6.6	2.1	1.2	3.1	3.1	4.2
Fraud and forgery	5.2	4.2	2.1	2.1	4.7	2.7
Offences against vehicles	7.7	5.1	3.4	3.0	4.0	8.2
Other offences	1.7	0.6	0.5	0.4	0.9	1.2
Other theft offences	49.7	14.1	12.8	11.2	18.2	19.3
Robbery	1.7	0.2	0.2	0.1	0.4	1.4
Sexual offences	1.5	0.7	0.6	0.7	0.9	1.0
Violence against the person	23.0	9.1	9.7	9.2	14.8	14.8

Figure 6 - Local Crime figures 2010/2011 showing offences per 1,000 resident population. Rates which are higher than the national average are larger and in bold

Data supplied by Home Office based on data collected by police forces in England and Wales between 2010 and 2011

#### Indicator 7 - Index of Multiple Deprivation (IMD)

The Index of Multiple Deprivation 2010 combines a number of indicators (such as the income deprivation affecting children index used above), chosen to cover a range of economic, social and housing issues, into a single deprivation score for each small area (called Lower Super Output Areas – LSOA) in England. This allows each area to be ranked relative to one another according to their level of deprivation.



The 2010 IMD scores confirm that in general Oxfordshire is, for most, an affluent place to live. 324 out of 404 small areas are in the top 50% of most affluent places within England. However, on closer examination, the typical picture of disadvantage confined to small areas persists. Northfield Brook is the small area of Oxford which is the most deprived, the next 17 small areas which are most deprived all fall within Oxford City, Banbury and one small area of Abingdon.

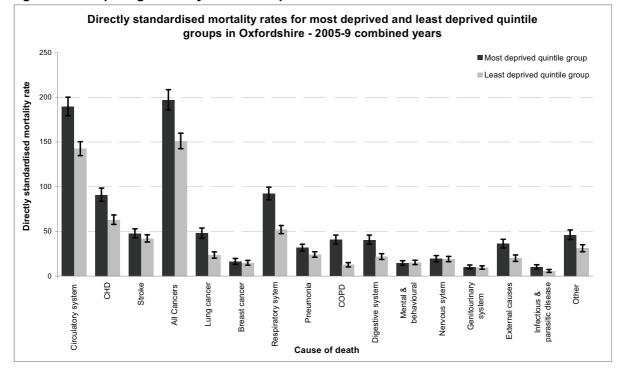
#### Indicator 8 - Early Death and Areas of Social Deprivation

The chart below shows death rates across the county and the causes of death from 2005 to 2009.

For each cause of death the left hand column shows death rates in the <u>20% most</u> <u>socially deprived wards</u> and the right hand column shows death rates in <u>20% most</u> <u>affluent wards</u>.

The chart shows clearly that:

- Death rates in socially deprived wards are higher across the board than in affluent areas (i.e. the chances of dying at a younger age are higher).
- This is particularly apparent in the most common causes of death circulatory diseases (e.g. coronary heart disease (CHD) and stroke and cancer).



#### Figure 8 - Comparing Mortality Rates in deprived and affluent wards

#### Indicator 9 - Breast Feeding Levels

Breastfeeding gives children a fantastic start in life. The percentage of mothers breastfeeding across Oxfordshire is high (79%) compared with national levels (74%), this is a good result. However, there are inequalities across Oxfordshire with not all mothers choosing to breastfeed their children. In 2009, areas of Oxford and Banbury were identified as having significantly lower breastfeeding rates than the rest of Oxfordshire. An intensive support service was set up, working out of general practices serving the populations with the poorest uptake. The practices were Blackbird Leys Health Centre - Oxford, both Donnington Health Centres - Oxford, Windrush Surgery - Banbury, 12 Horse Fair - Banbury, West Bar Surgery – Banbury

and The Orchard Health Centre - Banbury. The service was designed to support mothers in choosing to breastfeed and then provide practical help to continue feeding during the first weeks of life

Figure 9 shows that as expected, breastfeeding decreases as time goes by. The two top lines show breastfeeding rates for the whole county for the last two years. The bottom two lines show breastfeeding rates for the practices in Oxford and Banbury serving the areas with the lowest rates. This shows that, whilst the county average has been static, the extra support offered in the most deprived areas has improved rates across the board by about 4 percentage points. This is a good result.

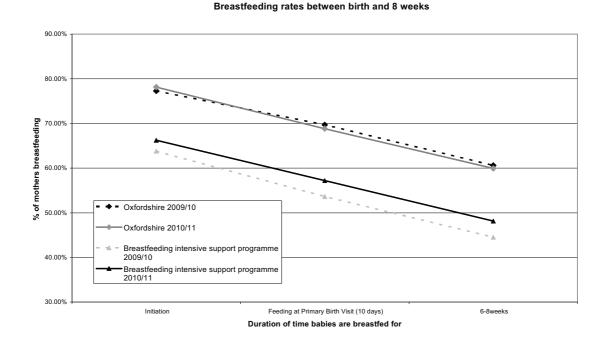


Figure 9 - Breastfeeding rates between birth and 8 weeks, for 2009/10 and 2010/11

#### Indicator 10 - Obesity in Children

Being obese<sup>\*</sup> in childhood puts your health on the back foot throughout life, and any obesity is a cause for concern (see chapter 4, dedicated to this topic). In *this* chapter we look at obesity rates in children in different parts of the County as a marker for where our effort is most needed to break the cycle of deprivation.

In Oxfordshire we measure obesity carefully in schoolchildren at two ages: reception year (around age 4 to 5) and year 6 (around age 10 to 11).

Figures 10 and 11 compare levels of obesity between the Districts within Oxfordshire and with the national average.

<sup>&</sup>lt;sup>•</sup> Overweight and obesity are defined as abnormal or excessive fat accumulation that may impair health.

Body mass Index (BMI) is a simple index of weight-for-height that is commonly used to classify overweight and obesity in adults. It is defined as a person's weight in kilograms divided by the square of his height in meters (kg/m<sup>2</sup>).

The WHO definition is:

<sup>•</sup> a BMI greater than or equal to 25 is overweight - that is a 6 foot man weighing 13 stone 3 has a BMI of 25, whereas a female who is 5 foot 4 weighing 10 stone 6 has a BMI of 25

<sup>•</sup> a BMI greater than or equal to 30 is obesity - that is a 6 foot man weighing 15 stone 12 has a BMI of 30, whereas a female who is 5 foot 4 weighing 12 stone 7 has a BMI of 30

BMI provides the most useful population-level measure of overweight and obesity as it is the same for both sexes and for all ages of adults

In reception year, all Districts are below the national average. The City has the highest rates, followed by Cherwell and West Oxfordshire. (The very high figure for 2008/9 in West Oxfordshire is almost certainly inaccurate, due to a data recording error).

By year 6 however the picture changes, with Oxford City significantly higher than the national average with almost 1 in 5 (almost 20%) children obese with the other districts comfortably lower than the national average grouped around the 14-15% obese mark.

Figure 10 - Obesity amongst children in Reception Year 2006 to 2009 (Academic Years). England, Oxfordshire and Districts within Oxfordshire

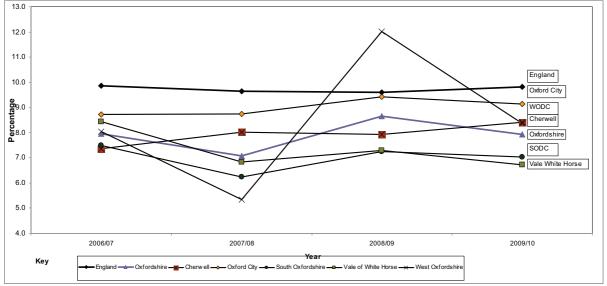
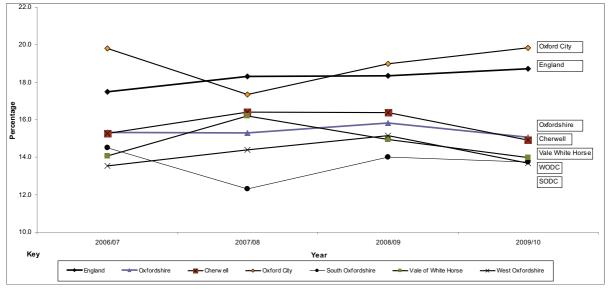


Figure 11 - Obesity amongst Year 6 children 2006 to 2009 (Academic Years). England, Oxfordshire and Districts within Oxfordshire



#### Is Breaking The Cycle Of Deprivation Still a Priority for Oxfordshire? Unquestionably yes.

The statistics quoted above paint the picture eloquently:-Breaking the cycle of deprivation is *the* major long-term social challenge facing Oxfordshire.

### As a problem overall, its impact on health is only surpassed by the demographic challenge posed by an ageing population.

We **HAVE** recognised this challenge over the past 4 years and we **HAVE** begun to make a difference and this is a great step forward, but it is clear that efforts will need to be maintained over successive decades if we are to beat this problem.

The issue still overwhelmingly affects the most socially disadvantaged parts of Oxford City and Banbury and consequently, this is where the focus for action must lie. Since we have recognised this issue as a major problem in this County, promising work has begun. It is vital that these green shoots are nurtured with care.

We seem to get the best results when we focus on:

- making a difference to specific families in specific areas through direct contact and action
- Re-designing existing mainstream services at the margin to give a slightly enhanced focus on deprived areas as opposed to designing stand-alone, short term initiatives. Stand-alone initiatives are always harder to sustain in times when finances are under pressure, and sustainability has to be the watchword.

### What Progress has been made Against Recommendations in the Previous Four Annual reports?

**Breaking the cycle of deprivation is now recognised as a major plank in Local Authority and NHS policy in Oxfordshire.** This is a major achievement and all organisations should take credit for this. The altruistic use of the Local Area Agreement reward grant on this topic bears witness to this and is to be applauded. Important new initiatives and new ways of working have sprung out of this recognition, in particular:

- The family intervention project which has targeted help to the specific families who need it the most
- > Work to target schools with poor educational attainment
- Reductions in teenage conceptions in the "hotspot" areas
- Fewer young people as a whole Not in Education, Employment and Training (NEET)
- > Job Clubs linking with local employers to offer opportunities
- > Apprenticeships, internships and volunteering opportunities for young people.
- Benefits advice available from Citizens Advice Bureau advisors in GP practices in Banbury as well as Oxford
- Further Local Area Agreement reward funding being made available for skills development and improving employability.

However the watchword here is <u>persistence</u>. This means persistence over time despite changes in fiscal policy, and organisational change.

The most pressing challenges in Oxfordshire are to:

- Ensure that the new Oxfordshire Clinical Commissioning Group is fully supportive of Breaking the Cycle of Deprivation as a policy and that their locality structure will enable them to focus on these areas in the County when the need arises.
- Ensure that 'Breaking the Cycle of Deprivation' continues to be a very visible major plank of policy across all organisations in Oxfordshire as partnership structures are reviewed and renewed. This should incorporate the implementation of the Child Poverty Strategy. It will be vital for the Health and Wellbeing Board to adopt this topic as a major priority and it will also be vital for the Community Safety Partnership and the Local Enterprise Partnership to play their parts also.

#### Recommendations

#### 1. A Strategic Priority for the Health and Wellbeing board

By March 2012 the Health and Well-Being Board should have adopted Breaking the Cycle of Deprivation as a major priority for the public sector in the County. A Children and Young People's Board should have been set up to continue the work of the Children's Trust on this topic and should report regularly on a basket of outcome measures and key performance targets designed to show progress to the main board. This should include setting specific local trajectories for 2012, 2013 and 2014. The Health and Wellbeing Board should require improvement plans to be in place where progress is not on target.

#### 2. A Strategic Priority for Oxfordshire Clinical Commissioning Group

By March 2012 Oxfordshire's Oxfordshire Clinical Commissioning Group should be a fully signed-up partner to programmes of work designed to break the cycle of deprivation in Oxfordshire under the auspices of the Health and Wellbeing Board.

### 3. A Strategic Priority for the Community Safety Partnership and Local Enterprise Partnership

By June 2012 the Community Safety Partnership and Local Enterprise Partnership should have identified focussed action that they will oversee to play their part in Breaking the Cycle of Deprivation.

#### Chapter 3 - Mental Health: Avoiding a Cinderella Service

## It is appropriate to conclude that services combating mental illness and promoting mental wellbeing HAVE improved over the last four years in Oxfordshire.

Four years ago mental health was definitely a 'Cinderella issue' - this is no longer the case. The challenge will be to sustain this improvement during a tough fiscal climate, especially as the impact of recession works its way through peoples' personal circumstances.

The analysis below shows why this conclusion is drawn.

### What does the Joint Strategic Needs Assessment (JSNA) say about Mental Health?

Measuring and assessing mental health and wellbeing is difficult. Why? Because mental health is such a complex thing - it is so complex and so tied in with peoples social circumstances that it is hard to define. It isn't neat and tidy like diabetes.

Having said that, the JSNA sheds very useful light on the subject -For example, we know that:

- Mixed anxiety and depression is the most common mental disorder it is estimated to affect around 35,000 people in Oxfordshire at any one time (9% of adults). It isn't possible to say whether this level is rising or falling, but we DO know that more people than ever before are now receiving treatment for these common conditions.
- Levels of major mental illnesses like schizophrenia recorded by GPs are stable and are not rising.
- Oxfordshire's suicide figures show a decrease to bring County levels in line with national averages after a worrying upward trend.
- Rates of Accident and Emergency attendances for deliberate self-harm such as overdoses have fallen steadily over the last 4 years.
- National data shows early signs that people with mental health problems are becoming less stigmatised. The National 'Attitudes to Mental Illness survey 2011' shows that:
  - the percentage of people agreeing that 'Mental illness is an illness like any other' increased from 71% in 1994 to 77% in 2011.
  - the percentage saying they would be comfortable talking to a friend or family member about their mental health rose from 66% in 2009 to 70% in 2011.
  - the percentage saying they would feel uncomfortable talking to their employer about their mental health fell to 43%, compared to 50% in 2010.

#### What Evidence is there of service improvement?

The consensus among local professionals is that:

- The need to improve services which help to get people back into work and achieve independent living has been recognised, and these services are now being strengthened.
- Mental health service commissioning is much improved. Services are specified in contracts in much more detail.
- Much better services are in place for common conditions e.g. more counselling in general practice and improved access to 'talking therapies'.
- The commissioning of dementia services is much improved in line with the national dementia strategy.
- Carers for people with mental health problems are benefitting from a welcome increase in GP-referred carers breaks.
- Joined up early intervention services for children and families will help to spot psychological problems early and will make treatment more accessible.

#### Is This Still a Priority for Oxfordshire?

**Absolutely.** The sea may be calmer, but it is by no means all plain sailing from here on. The next raft of challenges includes:

- > Maintaining what we have achieved with tightening resources.
- Untangling the way we pay for NHS services within the 'payment by results system'. This tries to fix a standard price for standard treatments and works fine for physical illness..... mental illness however is much more complex as it resists being packaged up and neatly priced. It is hard to see how this will work smoothly.
- The move to join up all mental health services cradle to grave as part of the national 'No Health Without Mental Health' initiative.
- GP Commissioners will be taking the reins of NHS commissioning fully over the next year or so. We will need to keep focus and direction during this change.
- The long term impact of the recession will filter through to increase common psychological conditions - this is an inequalities issue as areas of social disadvantage experience higher levels of unemployment and other stresses.
- The recently created Oxford Health NHS Foundation Trust has now expanded into the physical health arena from its traditional base in providing mental health services. The impact of this is as yet unclear, but it will be important to keep focus here too.

### What Progress has been made Against Recommendations in the Previous Four Annual reports?

Good Progress has been made:

- Mental health is now firmly on the agenda as a major concern it is no longer such a Cinderella service.
- > There is a much improved focus on older people and on dementia services.
- The creation of a large pooled budget for mental health services will help to 'glue' together the NHS and Local Authorities in commissioning services.
- More emphasis has been given to carers for people with mental health problems.

#### BUT

We have struggled to set authoritative outcome measures for mental health an issue that is currently being wrestled with at national level.

#### Recommendations

#### 1. Strategic Priority of this Topic

By June 2012 Oxfordshire's Health and Wellbeing Board should ensure that a cradle to grave strategy is in place for mental health in Oxfordshire. It should ensure that all of its sub-groups are playing their part to commission integrated services for children, adults and older people.

#### 2. Need to Review Pooled Budgets

By June 2012 Oxfordshire's Health and Wellbeing Board should ensure that the pooled budgets for mental health are reviewed and are working effectively to implement mental health commissioning.

#### 3. Need for Outcome measures

By June 2012 Oxfordshire's Health and Wellbeing Board should ensure that meaningful outcome measures and trajectories are agreed for mental health services in Oxfordshire.

#### 4. Strengthening the Public Voice

By June 2012 the Health and Wellbeing Board should ensure that its Public Involvement Board is fully engaged with mental health service users and carers and is in a position to put forward their views forcefully into the planning process.

#### 5. Strategic Priority for Oxfordshire Clinical Commissioning Group

By June 2012, Oxfordshire Clinical Commissioning Group should have agreed to make the further improvement of the commissioning of NHS mental health services a priority, and they should be doing this through playing a full role as strategic partners in Oxfordshire's Health and Wellbeing Board.

#### Chapter 4 - The Rising Tide of Obesity

Previous annual reports highlighted the importance of halting the advance of obesity<sup>\*</sup> in our society. This is important because:

- > Obesity is on the increase in epidemic proportions in affluent Western society.
- > Once obesity is established in childhood it is very hard to shake off in later life.
- > Obesity reduces lifespan by around nine years.
- Obesity can lead to high blood pressure and long term conditions such as diabetes heart disease and stroke and cancer which lead to premature death and drive the costs of health and social care which we cannot afford.
- The risk of getting diabetes is up to 7 times greater in obese women and up to 5 times greater in obese men.
- The risk of developing diabetes is up to 20 times greater for people who are very obese (Body Mass Index over 40<sup>\*</sup>).
- Obesity adds £1 million every year to the cost of the NHS in Oxfordshire alone.
- > 10% of all cancer deaths among non-smokers are linked to obesity.
- > Obesity decreases mobility making independent living harder.

A **reduction in 10% of body weight** gives the following benefits, even if you do not return into a normal weight category:

- $\circ~$  a 20% fall in death rates overall.
- $\circ$  a 30% reduction in deaths related to diabetes.
- $\circ~$  a 40% reduction in obesity-related deaths from cancer (e.g. bowel cancer).
- $\circ$  a 90% decrease in the symptoms of angina.
- o a significant reduction in blood pressure and cholesterol levels.

#### What does the Joint Strategic Needs Assessment say about Obesity?

The key facts from the JSNA are: For Adults:

- Levels of obesity in over 16s are gradually increasing nationally, but levels in Oxfordshire are not quite so high in comparison (22% for Oxon compared with 24 % nationally).
- National rates for adult obesity continue to creep up around 1-2% per year, but the most recent figures for Oxon show a slight fall - enough to be welcomed cautiously but this could be just a 'blip' in our favour.

- The WHO definition is:
  - a BMI greater than or equal to 25 is overweight that is a 6 foot man weighing 13 stone 3 has a BMI of 25, whereas a female who is 5 foot 4 weighing 10 stone 6 has a BMI of 25
  - a BMI greater than or equal to 30 is obesity that is a 6 foot man weighing 15 stone 12 has a BMI of 30, whereas a female who is 5 foot 4 weighing 12 stone 7 has a BMI of 30
  - a BMI greater than or equal to 40 is morbidly obesity that is a 6 foot man weighing 21 stone 1 has a BMI of 40, whereas a female who is 5 foot 4 weighing 16 stone 9 has a BMI of 30

<sup>&</sup>lt;sup>\*</sup> Overweight and obesity are defined as abnormal or excessive fat accumulation that may impair health.

Body mass Index (BMI) is a simple index of weight-for-height that is commonly used to classify overweight and obesity in adults. It is defined as a person's weight in kilograms divided by the square of his height in meters (kg/m<sup>2</sup>).

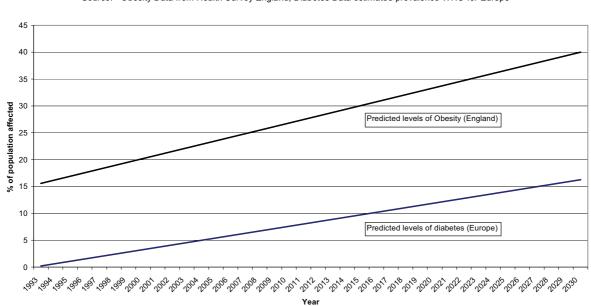
BMI provides the most useful population-level measure of overweight and obesity as it is the same for both sexes and for all ages of adults

#### For Children:

- Among children, levels of obesity are too high at around 8% of reception year children, rising to 15% of year 6 children. This shows that eating too many calories and taking too little exercise gradually increases weight year on year, with year 6 levels being almost double reception levels. This feeds through into ever increasing levels of obesity in young adults.
- The relatively 'good' county average masks the familiar pattern of social deprivation - Chapter 2 has already drawn attention to the fact that obesity levels are significantly higher in the City compared with the rest of the County. However, that said, it isn't all bad news
- The trend in levels of childhood obesity has been pretty static both nationally and in Oxfordshire in recent years (2006-2010). This is good news as our aim is to halt the rising tide as a first step.
- Also, Oxfordshire's children do have lower levels of obesity than their National counterparts, with Oxon reception year levels around 1% lower than nationally (8% compared with 9%) and year 6 levels around 4% lower (15% compared with 19%).
- Oxon can take further comfort from recent data on exercise levels in adults. It transpires that Oxfordshire is the sportiest and most active county in England according to the latest Active People survey results released by Sport England earlier this year. Since 2005 the percentage of people in Oxfordshire participating in regular activity each week has risen year on year to 26%, the highest in England, with an increase of 514 people participating regularly compared in the last year. GO Active (Get Oxfordshire Active) is one of the projects in Oxfordshire that has contributed to this increase as a good example of Local Government and the NHS working in partnership. For example, since January 2009 over 13,000 people have taken part in GO Active activities such as Dance, Nordic Walking and Rounders across the county and independent research has shown that 84% of those involved are leading a more active lifestyle as a result.

Trends in chronic disease associated with obesity continue to show an upward trend. Figure 12 shows a worst case scenario for diabetes which we may face based on the "Foresight Report" which looked in detail at obesity levels using data from England and World Health Organisation predictions of worse case scenario diabetes levels across Europe.

#### Figure 12 - Predicted rises in Obesity and Diabetes



Predicted Rise in Obesity and Diabetes 1993 - 2030 Source: - Obesity Data from Health Survey England, Diabetes Data estimated prevalence WHO for Europe

#### Is This Still a Priority for Oxfordshire?

## The fight against obesity is the most important lifestyle challenge for the population of Oxfordshire. We are doing well as a County, but *can* do more to tackle this problem.

The risks of obesity are obvious. The benefits of losing weight are very clear, and yet, on the whole the trend is still going up. Why? Because, on the whole, in Western society as it stands, just by living an 'average' life, it is easier to become obese than it is to maintain a normal weight.

There is some comfort in the data for Oxfordshire, but not enough to justify taking our foot off the accelerator for a second. If we do not continue efforts to turn back the "rising tide" we may not be able to afford to treat the ensuing chronic disease and high levels of physical disability which will result. It is imperative that we continue to tackle obesity as a partnership, with each partner playing a full role.

There is huge scope here for District Councils to link the efforts of GP commissioners, road and transport planners public health staff, health visitors and schools to continue the fight against obesity. It is particularly important to take a cradle-to-grave approach to try to prevent people becoming obese in the first place - an approach which starts before the birth of the child and continues throughout life.

### What Progress has been made Against Recommendations in the Previous Four Annual reports?

Progress against recommendations has been generally good. The calls for stronger partnership working have been heeded, and obesity was taken seriously as a priority by the Health and Wellbeing Partnership, a body that will be subsumed with the new Health and Wellbeing Board. These actions have helped us to be in a strong place in Oxfordshire going forward.

#### However:

It has proved difficult to measure reliably levels of adult obesity and physical activity in the general population. It was hoped that reliable information might be available through general practice but this has run into practical and statistical difficulties and is probably beyond our scope currently. We will need to continue to use national estimates and one-off surveys as a proxy to measure progress.

Successful work on obesity depends on good joint working between organisations. Following the major re-structuring of public sector organisations over the last year, the major task facing us is to maintain, re-vamp or re-create the strong partnership work we traditionally enjoy in Oxfordshire. It will be particularly important to connect District Councils, GP Commissioners, County Council, schools and the new Public Health Team as it transits to the County Council. The new Health and Wellbeing Board will have a pivotal role to play in driving this work forwards.

#### Recommendations

#### 1. Strategic Priority for the Health and Wellbeing Board and its Health Improvement Board

By March 2012, Oxfordshire's Health and Wellbeing Board and its subsidiary Health Improvement Board should adopt the fight against obesity as a major priority, should set local targets for Oxfordshire and should regularly monitor progress against these targets. As part of this process, all Local Authorities, GP Commissioners and Healthwatch are recommended to adopt the fight against obesity as an important corporate priority.

#### 2. Requirement for a re-vamped County Strategy

By June 2012, the new Public Health Team should agree and coordinate a cradle-tograve strategy to prevent and treat obesity, on behalf of all organisations in Oxfordshire. This should include working together with all Local Authorities and GP Commissioners. This should be adopted by the Health and Wellbeing Board

#### 3. Need to Retain Strong Partnership Working of the Sports Partnership Board

By June 2012, the Sports Partnership Board which has instigated and co-ordinated the "Go Active" project (that allowed countywide co-ordination of physical activity initiatives between District Councils and Health Services) should ensure that the scheme is made sustainable going into the future.

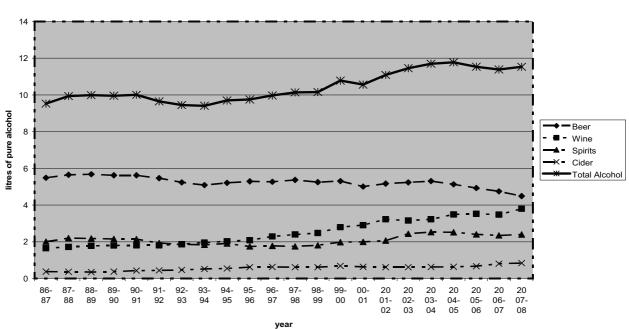
#### Chapter 5 - Alcohol: What's Your Poison?

Last year's Annual Report established that drinking too much alcohol was a cause of major concern for the future of health in Oxfordshire for the following ten reasons:

#### 1. Alcohol consumption has risen in the last 40 years

In England, average adult alcohol consumption has risen by 40% since 1970. The graph below shows the recent trends in consumption.





Litres of pure alcohol per adult consumed in UK, 1986 - 2007

Source: Institute of Alcohol Studies Factsheet "Drinking in Great Britain" www.ias.org.uk

- 2. Many Adults exceed recommended drinking levels and one in five drinks at hazardous levels
- **3.** Alcohol consumption in young people has increased with heavy drinking and binge drinking a concern in this group. Consumption among young women has been increasing rapidly.
- 4. Alcohol, without doubt, causes disease and early death. It is a poison.
  - > In England in 2006, 16,236 people died from alcohol-related causes.
  - The number of deaths from alcohol-related liver disease has almost doubled in the last decade.
  - Alcohol causes cancers of the liver, bowel, breast, throat, mouth, larynx and oesophagus; it causes osteoporosis, reduces fertility and causes accidents of all kinds.
  - Alcohol is responsible for around 950,000 unnecessary admissions to hospital nationally per year, and this is rising (an increase of 70% in the 6 years between 2002/03 and 2008/09).

#### 5. Alcohol is getting cheaper and more easily available

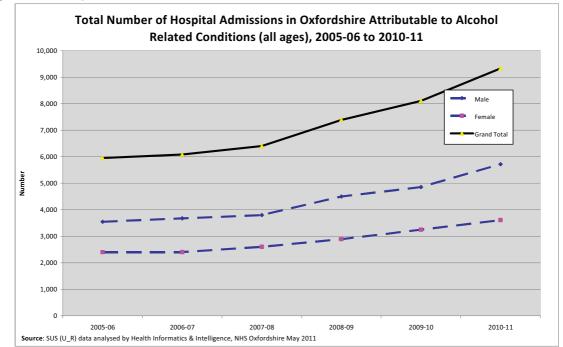
The real cost of alcohol has fallen: a unit of alcohol cost 67% less in 2007 than in 1987.

#### 6. The health benefits of alcohol are overstated

Despite recent media coverage, attempts to define a 'safe' level of drinking are fraught with difficulty. Although above the age of 40 years, drinking a small amount of alcohol may reduce the risk of heart disease and stroke. For those who drink above this low level, and for those under 40 years who drink any amount, alcohol **increases** the risk of heart disease and stroke. For those of any age, drinking any amount of alcohol increases the risk of cancer, there is no safe limit. Across England, for every hospital admission that alcohol 'prevents', alcohol causes 13 people to be admitted.

- 7. Alcohol damages the family and social networks
- 8. Alcohol fuels antisocial behaviour and changes the character of our towns, especially in the evening at weekends
- **9.** Alcohol damages front-line services and the economy and places a huge financial burden on the taxpayer.

**10. Hospital admissions for alcohol related harm in Oxfordshire are rising** Local statistics show the burden of disease related to alcohol in Oxfordshire. The graph below shows how hospital admissions due to alcohol related conditions are rising steeply and the position is worse than last year.\*



#### Figure 14 - Hospital Admissions attributed to Alcohol

<sup>\*</sup> This calculation takes into account health conditions and other causes of admission to hospital (i.e. accidents) that are either wholly or partially attributable to alcohol. The greatest proportion of alcohol related admissions to Oxfordshire hospitals in 2010-2011 related to the following health conditions;

<sup>•</sup> Breast cancer, Cataracts, Heart rhythm problems, Unspecified chest pain, Urinary tract infections

#### What Does the Joint Strategic Needs Assessment say about Alcohol?

Last year's report set out the scene fully:

There are two main points to make.

1) The trends in Oxfordshire mirror the national trends well -

All indications are that levels of drinking are gradually rising and that services are expending more and more effort to respond to the results in terms of ill health, accidents and crime.

2) Although the trend is going up, on the whole, Oxfordshire's levels are better than the England average.

In short, we do have a big problem to deal with even though other's have it worse.

#### Is This Still a Priority for Oxfordshire?

This topic *SHOULD* be a priority for Oxfordshire and the real solution is through prevention - that means persuading people of all ages to drink sensibly.

*However*, it is often said that "there is a tide in the affairs of men", and all the indications are that society as a whole is not yet ready to hear this message. It is highly unlikely that in the current climate the public sector can push back against the wave of cheap booze, relaxed licensing laws and a culture which subtly condones drinking.

As with the early years of public awareness campaigns regarding smoking and seatbelt legislation, the public are not yet prepared to hear the 'prevention' message when it comes to alcohol. It is even more of a tricky issue because, unlike smoking, alcohol in modest doses causes minimal harm, and it is also deeply embedded in social activity.... But then, 20 years ago so was smoking......

This leaves us with a two-edged strategy:

1) Do what we can to chip away at public attitudes which support drinking to excess through education of all age groups.

2) In the meantime continue to apply sticking plaster to the symptoms through 'harm minimisation' approaches.

We are good at harm minimisation in Oxfordshire and we should be proud of what our blue-light services have achieved working with Local Authorities, the NHS and other partners. Some of the good work done is showcased in the next section.

### What Progress has been made Against Recommendations in the Previous Four Annual reports?

Last year's recommendation was a clarion call to strengthen our harm minimisation strategy for Oxfordshire. This has been achieved well. A new strategy is in place and it is being actioned by a well-organised strategy group working across many organisations.

Here are 3 priority areas giving examples of good progress:

- 1. Community safety
  - Violent crime rates have continued to fall and our cities and town centres are safer. Latest figures for July – Sept 2011 show a decrease of 23% in the number of violent crimes compared with the same three months last year. This is a total of 169 fewer crimes just in those 3 months. The City had the biggest reduction, with 104 fewer violent crimes than in this period last year. This continues a long term trend for falling crime rates across the County. In addition, offering targeted advice to the most vulnerable people in A&E who are injured because of their drinking people has shown a 70% reduction in repeat attendances. The advice is offered to those who have already attended A&E several times and everyone aged under 18 with alcohol related conditions.
- 2. Health
  - Comprehensive guidelines have been produced for GPs and other practitioners to help with offering advice or referral for help to reduce alcohol related harm. The first step is to use a simple set of questions to get an idea of alcohol intake and then the practitioner can offer help and support accordingly.
- 3. Children and Young People
  - Lesson plans and follow-up activities for the school curriculum are available for teachers so that the issue of alcohol can be raised for discussion with young people. Work is also underway to help young carers whose parents may be misusing alcohol.

#### Recommendations

#### 1. Strategic Priority of this topic

By March 2012 the Oxfordshire Community Safety Partnership and The Oxfordshire Drug and Alcohol Action Team should confirm the Alcohol prevention and harm minimisation remain priorities. Within this framework, the multi-agency approach of the Alcohol Strategy Group must be maintained and continually developed.

#### 2. Strategic Alignment and clarity of who-does what

By March 2012, the Oxfordshire Community Safety Partnership and the Oxfordshire Health and Wellbeing Board should have reached agreement that the Oxfordshire Community Safety Partnership will take a lead role on setting outcome measures for alcohol and achieving progress. This progress should be reported to the Oxfordshire Health and Wellbeing Board via its Health Improvement Board.

#### 3. Prevention and Education

By June 2012 an authoritative 'set' of public messages should be widely used throughout Oxfordshire tailored to different audiences, to help people to understand the personal implications of drinking alcohol. This is intended to help people make their own informed choices. These messages should be planned and promulgated through the Oxfordshire Community Safety Partnership working with Oxfordshire's Public Health Team.

#### 4. Harm Minimisation

By June 2012 work the Oxfordshire Community Safety Partnership should conclude work with the Oxfordshire Clinical Commissioning Group to find the best means to develop the offer of brief advice through primary care and other settings, not just targeting those who are drinking at harmful levels but also using the AUDIT screening tool to help everyone understand their current level of drinking and whether there is reason to be concerned.

#### 5. Moving gradually 'upstream' from harm minimisation towards prevention

By June 2012, the Oxfordshire Community Safety Partnership should ensure that essential reactive services are maintained to minimise alcohol related harm, (for example, through Nightsafe initiatives), **And** continue to move towards prevention in all this work. Specific plans should be drawn up to enhance the preventive element of all harm minimisation programmes. Examples of these approaches are:

- Promoting the work of Street Pastors who provide an important preventive element in keeping the night time economy safe.
- > Finding new ways of reducing under-age sales.
- Enforcing licensing conditions.

#### **Chapter 6 - Fighting Killer Diseases**

Communicable diseases can have a major impact on the health of a population. A communicable disease is one which spreads from person to person through the air, water, food or person to person contact.

Over the last four years, most of the major killer infectious diseases have been in decline across Oxfordshire. However, these diseases remain a threat but their impact can be reduced further by good surveillance and information, early identification and swift action basic cleanliness, hand washing and good food hygiene.

This chapter reports on the most important diseases one by one.

#### 1. Health Care Associated Infections (HCAIs)

Infections caused by superbugs like Methicillin Resistant *Staphylococcus Aureus* (MRSA) and *Clostridium difficile* (*C.diff.*) remain an important cause of sickness and death, both in hospitals and in the community. However numbers of infections **can and have been** reduced through considerable focussed effort in this County.

#### a) Methicillin Resistant Staphylococcus Aureus (MRSA)

MRSA is a bacterium found commonly on the skin. If it gains entry into the blood stream (e.g. through invasive procedures or chronic wounds) it can cause blood poisoning (bacteraemias). It can be difficult to treat in people who are already very unwell so we continue to look for the causes of the infection and to identify measures to further reduce our numbers. The reduction in MRSA bacteraemia continued its downward trend seen since 2002-3. **This is an impressive achievement for healthcare in Oxfordshire**. Success has been due to improved detection, improved cleanliness, improved clinical procedures, focussed management action and strict surveillance.

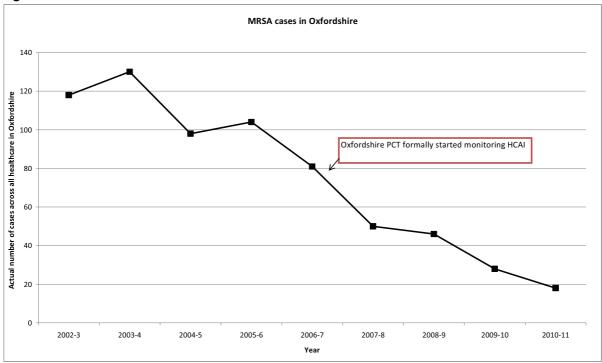


Figure 15 - MRSA cases in Oxfordshire

## b) Clostridium difficile (C.diff)

*Clostridium difficile* is a bacterium that causes mild to severe diarrhoea which is potentially life-threatening especially in the elderly and infirm. This bacterium commonly lives harmlessly in some people's intestines but commonly used broad spectrum antibiotics can disturb the balance of bacteria in the gut which results in the *C.diff* bacteria producing illness.

A focussed approach on the prevention of this infection is resulting in a steady reduction in cases since 2007/08.

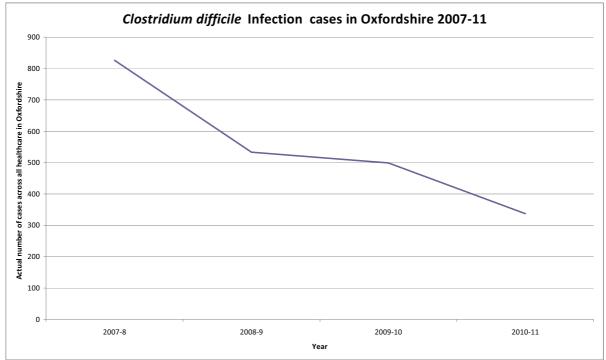


Figure 16 - Clostridium Difficile Infections in Oxfordshire

Work continues in the Oxfordshire health economy to reduce inappropriate antibiotic use, and in healthcare settings improve the speed of isolation of suspected cases and cleanliness of the environment.

## 2. Tuberculosis (TB) in Oxfordshire

TB is a bacterial infection caused by *Mycobacterium tuberculosis* which mainly affects the lungs but which can spread to many other parts of the body including the bones and nervous system. If it is not treated, an active TB infection can be fatal as it damages the lungs to such an extent that the individual cannot breathe.

In Oxfordshire, the number of cases of TB in 2010 was 61 (28 with lung disease and 33 with other TB). The small increase in numbers in 2010 is related to our success in identifying TB in non-UK born population rather than as a threat to the Public Health.

Year	Number of Cases	Rate per 100,000 population
2006	53	8.4
2007	76	12
2008	56	8.8
2009	55	8.6
2010	61	9.5

Over the past 4 years the rates of new cases occurring, and the number of cases, has remained highest in Oxford City and Cherwell District Council. The county average rate for new cases is consistently lower than the UK rate. **This is a good achievement.** 

Local Authority	Cases	Population	Rate per 100,000 population
Cherwell	14	139,200	10.1
Oxford	32	149,300	21.4
South Oxfordshire	4	130,600	3.1
Vale of White Horse	6	118,700	5.1
West Oxfordshire	5	102,500	4.9
UK			13.9

Figure 18 - TB incidence rate by Local Authority, Oxfordshire, 2010

Source: Enhanced TB Surveillance System

Prepared by: Thames Valley Health Protection Unit

The Chief Medical Officer has set local services a target of recording all TB cases and completing successful treatment in 85% of cases. Oxfordshire's successful treatment rates have risen to 94.5% in 2009 (above the Thames Valley average) compared with 84.2% in 2007 and 89.3% in 2008. High completion rates are an important indicator of good control. This year has seen the TB service introduce an even greater degree of accessibility helping improve the response times to TB.

### 3. Other Diseases Preventable by Immunisation

### a) Childhood immunisations

Immunisation is the most cost-effective medical public health intervention. Levels of immunisation for childhood diseases in Oxfordshire continue to improve, with uptake now amongst the highest levels in the country. The work which has been on-going around data collection and record keeping, involving general practice, community and PCT staff, is resulting in more children being fully immunised.

The new Child Health Information System which went 'live' in mid February 2010 is an absolutely essential tool for keeping information accurate and quality high. The small number of children who are not immunised can now be followed up individually and offered immunisation.

#### b) Measles Mumps and Rubella vaccine (MMR)

Uptake of this immunisation has risen by 6% over the last year and Oxfordshire's levels are the best in the Region. The importance of this is underlined by considering measles as an example:

In the absence of vaccination there would be approximately 8,000 cases of measles per year on average in Oxfordshire. Of these, approximately 40 people would suffer convulsions as a complication, 8 encephalitis and an average of 1 person per year would die.

The chart below shows the good success we have had in Oxfordshire overall in immunising our children against measles, mumps, rubella, diphtheria tetanus and polio. We will need to ensure that the downturn in the last guarter's data is reversed.

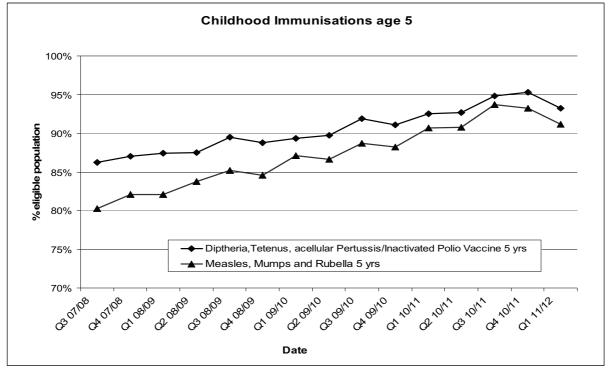


Figure 19 - Childhood Immunisations

### c) Human Papilloma Virus vaccine (HPV): preventing cervical cancer

The problem with human papilloma virus (HPV) is that it may go on to cause cervical cancers. It is so common that at least 50% of sexually active men and women get it at some point in their lives although only a handful of the women affected go on to develop cervical cancer.

There is no treatment for the virus itself but a highly effective vaccine is available that protects against HPV types 16 and 18, the types most which between them cause over 70% of all cervical cancers. HPV vaccination will save the lives of an estimated 400 women each year in the UK with 4 lives saved per year in Oxfordshire.

We are currently immunising the 3<sup>rd</sup> cohort of girls with HPV vaccination – these were students in school year 8 during 2010/11 – the uptake for the whole course of 3 injections is expected to be at least 90% in this age group. The catch up programme, offering HPV to all girls up to the age of 18 years, took place during the academic year 2009/10.

#### This new vaccine is a significant step forward in the prevention of cancer.

## 4. Sexually transmitted infections

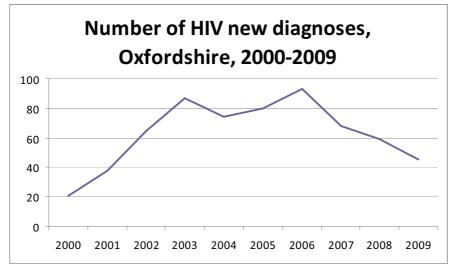
## a) HIV & AIDS

HIV continues to be one of the most important communicable diseases in the UK. It is an infection associated with serious morbidity, high costs of treatment and care, and significant mortality.

It affects men <u>and</u> women, straight <u>and</u> gay, can be acquired in the UK or abroad and the best form of protection is still through 'safer sex' techniques.

In 2009, there were 214 new diagnoses of HIV in Thames Valley which is a 19% reduction from 2008. This is a good result. Of these new diagnoses 45 were new HIV diagnoses in Oxfordshire. The Oxfordshire figures continue to fall. We continue to work in partnership to get the prevention message across.

Figure 20 - Number of new HIV diagnosis reported in Oxfordshire, 2000-2009



### b) Sexual Health

It is important to monitor sexually transmitted diseases carefully to watch for increases in disease, the vast majority of which are preventable through taking basic 'safe sex' precautions. This is an important area to address because if Sexually Transmitted diseases are left undetected and untreated they may result in serious complications such as infertility in later life.

It is heartening to see that all the major sexually transmitted diseases fell during the last year. Chlamydia and genital warts remain the most common although there have been decreases in Chlamydia cases over both 2008 and 2009 from a highpoint in 2007.

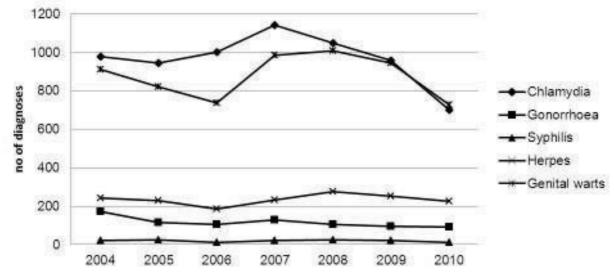


Figure 21 - Diagnosed sexually transmitted infections for Oxfordshire residents 2004-2010

## Is Fighting Killer Diseases Still a Priority for Oxfordshire?

Improved surveillance and good teamwork with the Health Protection Agency mean that all the major killer infectious diseases are in decline.....for now.

#### However, this is a trend that can quickly be reversed and it is imperative that we remain vigilant to the threats posed by new diseases emerging, old diseases developing resistance to treatment and peoples behaviour becoming more risky.

Killer communicable diseases are well managed in Oxfordshire but remain an everpresent threat. Constant vigilance is required and careful management will give us the best chance to keep these infections at bay.

This topic must always remain a top priority in order to protect the public health of Oxfordshire.

# What Progress has been made Against Recommendations in the Previous Four Annual reports?

All the recommendations from the previous DPH annual reports have been met. Services, surveillance and management of diseases have been steadily improving over the last 4 years.

### Recommendations

#### 1. Maintain vigilance and priority during reorganisation

The Director of Public Health and the local Health Protection Agency must work closely during the forthcoming national reorganisation of public health services to maintain surveillance of communicable diseases during 2011/12/13 and take appropriate steps to control these diseases and any new emerging killer diseases.

#### 2. The need to Report on these figures in Public

The Director of Public Health should report on killer infections and infectious diseases in subsequent annual reports.

#### Documents and Sources of Information used to produce this Report

Joint Strategic Needs Assessment versions 1 - 4 Public Health Surveillance dashboard Health Protection Agency Infectious Disease data Oxfordshire Safer Communities Partnerships Alcohol Strategy Group basket of indicators for Oxfordshire The Child Poverty Needs Assessment for Oxfordshire Oxfordshire Children and Young Peoples plan indicators Oxfordshire PCT Performance data GP Consortia Information packs – March 2011 Learned journals Data from Govt Departments Oxfordshire safer communities safer communities partnership performance framework

#### Acknowledgements

This document relies on the time and talent of colleagues whose contribution is acknowledged with grateful thanks.

Angela Baker Mark Booty Alison Burton Sarah Breton Paul Cann Julie Dandridge **Clare Dodwell** David Etheridge Arash Fatemian Shakiba Habibula Anna Hinton **Becky Hitch** Donna Husband John Jackson Paula Jackson Huw Jones Mary Keenan Kate King Amanda Le Conte Jim Leivers Sue Lygo Noel McCarthy

Val Messenger Sonia Mills Keith Mitchell **Catherine Mountford** Ronan O'Connor Jan Paine Stephen Richards Sian Rodway Sue Scane Joanna Simons Paul Smith Val Smith Meera Spillett Gail Stockford **Guy Swindle** Martin Tugwell Matthew Tait Patrick Taylor **Fenella Trevillion** Peter Von Eichstorff Alan Webb Jackie Wilderspin

# Agenda Item 9

Document is Restricted

By virtue of paragraph(s) 3 of Part 1 of Schedule 12A of the Local Government Act 1972.

Document is Restricted

Page 408

By virtue of paragraph(s) 3 of Part 1 of Schedule 12A of the Local Government Act 1972.

**Document is Restricted** 

Division(s): N/A

## CABINET- 20 DECEMBER 2011

# Proposed Partnership Agreement for ICT Services between Oxfordshire and Hampshire

#### Report by Director for environment and Economy

#### Introduction

1. ICT Services in Oxfordshire and Hampshire County Councils have been exploring in good faith the opportunity to enter a collaborative partnership. Initially, this centred on the opportunity presented around SAP collaboration, based on the recently established formal partnership between Hampshire and Dorset County Councils for joint SAP support. Given the very similar technology platforms adopted by the two Authorities and the opportunities this presents, the discussion has broadened and has been underpinned by the terms of a Memorandum of Understanding signed in February 2011. The four areas below have been central to the discussion:

#### **Traded Services**

That means the opportunity to purchase an on-going service from each other.

#### **Joint Procurement**

That means access to existing contracts that we both may have in place. It also means working together to improve the terms of existing contracts where we have a mutual interest or seeking better deals together.

#### **Resource Pooling**

We all need additional technology or other resource from time to time to meet project, support and maintenance needs. In future planning, the ideal would be to seek resource from each other before going to an agency or otherwise.

#### Sharing Expertise

We have complementary areas of technology expertise. Oxfordshire is stronger in some and Hampshire in others. In practice, both Councils have already benefitted from this. Oxfordshire technology leads have provided advice and have visited Hampshire in support and vice versa

### Partnership Proposal

- 2. The proposed Partnership Agreement is based on the Shared Services Agreement for the Joint Discharge of Functions under Section 101(5) Local Government Act 1972.
- 3. The proposal is for a framework agreement that allows the Authorities jointly to pursue collaborative initiatives. The arrangement will begin with a

collaborative approach to SAP support delivery to Oxfordshire, replacing the current Serco support agreement with skills and expertise available from Hampshire. Through time it is anticipated that additional areas of service will be added into the framework for mutual advantage and by agreement of a Joint Partnership Board operated by the two Local Authorities.

4. The modular nature of the framework approach, as underpinned by the Partnership Agreement, ensures that there are clear, cost justified decisions with mitigation of the identified risks, for each separate initiative.

## **Benefits to Oxfordshire**

5. The immediate benefit is to replace the current Serco contract for SAP support with a support arrangement with Hampshire which is considerably more cost effective. This will enable ICT to deliver SAP related savings in the current Medium Term Financial Plan as set out below

	12/13	13/14	14/15
Serco Charges	-201	-404	-404

- 6. The Council will also avoid the significant cost of a procurement exercise to determine a commercial successor to the Serco contract in October 2012.
- 7. The Council will have access to a pool of SAP expertise for additional engagements.
- 8. Further benefits are anticipated as the Partnership develops and addresses other service areas of mutual benefit.

## **Benefits to Hampshire**

- 9. Revenue to Hampshire (c. £162K per annum) will help to protect the existing pool and range of SAP expertise they maintain in-house. This is potentially the largest in-house SAP support operation in the Local Government sector.
- 10. Further benefits are anticipated as the Partnership develops and addresses other service areas of mutual benefit.

## Monitoring & Review

11. The partnership agreement requires a Partnership Board to be established comprising officers from each Council. The Board will meet quarterly. It has the responsibility to discuss and accept new business initiatives within the partnership framework and to ensure the performance levels of all existing service operations within the current framework. For operational consistency and as a guiding principle, existing Service Level Agreements will be used in any extension of service to the partner Council.

## **Duration of the Partnership**

12. Final agreement on the commencement date for the Partnership Agreement should be secured before the end of the 2011. It is proposed, however, that the Partnership Agreement between the two Councils should be active from 1st February 2012 and should run for five years in the first instance. SAP support activities will commence on a date to be agreed and subject to satisfactory agreement the existing supplier. There will be a controlled handover to ensure continuity of SAP support and service levels.

## **Financial and Staff Implications**

- 13. The proposal will enable ICT Business Delivery to achieve its Medium Term Financial Plan savings commitments in respect of SAP Support from 2012/13 onwards, (£201k in 2012/13 and £404k in each of 2013/14 and 20/14/15).
- 14. There is no intention that staffing levels will reduce as a result of the Partnership. Rather, effective use of staffing resource between the two organisations will be facilitated through skills and knowledge sharing and through establishing a degree of resilience that neither organisation can sustain individually. It is also anticipated that through knowledge transfer, OCC staff will increase their capacity and capabilities.

## RECOMMENDATION

#### 15. The Cabinet is RECOMMENDED:

- (a) to agree the establishment of a Joint ICT Partnership between the Oxfordshire County Council and Hampshire County Council ICT Services;
- (b) to agree the first area of partnership collaboration to be the provision of SAP Support to Oxfordshire;
- (c) to agree that the Cabinet portfolio holder for ICT has responsibility for approval of other potential areas of collaboration, that have material or significant impact,
- (d) to delegate responsibility for agreement to the finalised Partnership agreement to the Cabinet Portfolio Holder for ICT

NAME Huw Jones Director for Environment and Economy

Background papers: Contact Officer: Tel: (01865) 816593

Graham Shaw, Service Manager ICT Business Delivery;

December 2011

# Agenda Item 11

# CABINET – 20 DECEMBER 2011

## CORPORATE PLAN PERFORMANCE AND RISK MANAGEMENT REPORT FOR THE SECOND QUARTER 2011

#### Report by the County Council Management Team

#### 1. Introduction

This report headlines the progress the Council has made toward the Corporate Plan priorities for the period between July and September 2011. This report provides an update against all Corporate Plan priorities.

The County Council Management Team continue to monitor progress, in delivering our priorities together with progress toward achieving our Business Strategy priorities. Assurance has been given that necessary corrective actions are in place to improve performance.

#### 2. Key Issues

Using the Corporate Plan as the foundation, the following pictures emerge:

- Progress against 2011/12 targets is on track overall
- All key corporate projects have been identified as performing well and are forecast to deliver on time
- Certain priority areas such as educational attainment are not performing to target, but are being managed and appropriate corrective actions have been agreed.

Priorities for action	How we will measure our success	Q2 progress/performance
Efficient Publ	ic Services	
Deliver the business strategy	Deliver the Business Strategy including £119 million savings by 2015	Around 70% of the 2011/12 savings totalling £54.6m have already been achieved or are forecast to be achieved. In the main, the Strategies are being delivered as planned with the majority of savings for 2012/13 to 2014/15 expected to be achieved.

#### 3. Performance against our Corporate Plan Targets

Priorities for action	How we will measure our success	Q2 progress/performance	
	Complete 14 locality reviews by March 2012	<ul> <li>Support for the locality areas continues and the following has been achieved in Q2:</li> <li>September programme of councillor locality meetings completed including seeking member ownership of area stewardship funds</li> <li>Liaison with partners in priority localities is ongoing</li> <li>12 community led plans supported</li> <li>Programme of asset led locality reviews in place, with focussed work taking place in the Leys in Q2.</li> </ul>	
Provide community leadership	Big Society Framework	The success of the Big Society fund continued throughout Q2- seeing a further £152,656 offered to community groups in the second round of the fund.	
Develop our customer focus	Deliver actions set out in our Customer Service Strategy Deliver actions set out in our Corporate ICT Strategy	Delivery of actions set out in our Customer Service and ICT Business Strategies are on track, as are the proposed savings to the Customer Services Centre.	
Work closely with others to ensure Oxfordshire 2030 objectives are advanced	Agree new medium term partnership priorities and implement 2011/12 targets	Discussion held by Oxfordshire Partnership in the summer agreed that there was continuing support for the broad principles of Oxfordshire 2030, but priorities and approach should be slimmed down to reflect available resourcing.	
World Class Economy			
Develop the Oxfordshire Local Enterprise Partnership	Priorities for the partnership will be developed and implemented during 2011/12	Mission statement now agreed: 'The Oxfordshire Local Enterprise Partnership exists to help create more high value-adding, sustainable jobs in Oxfordshire'. Publication of 'Enterprising Oxfordshire' expected in	

Priorities for action	How we will measure our success	Q2 progress/performance
		Business Plan being updated for 2012; review of Governance underway in response to success with Enterprise Zone and role in allocating funds through Growing Places fund.
Improve skill levels	Reduce the number of 16- 19 year olds not in education, employment or training to 6%	At the end of Q2, 8.3% of young people were NEET. A temporary rise in numbers is typical for this time of year, and we are confident that performance will return to the usual trend next quarter, as it has in previous years. Nevertheless we are taking all necessary actions to contribute to keeping the percentage as low as we possibly can.
	Ensure 35 apprenticeship start at OCC and 15 in our supply chain by April 2012	Further appointments have been made, and we are confident of meeting the target.
Educational Attainment	Achieve top quartile for Key stage 2 – maths and English combined by 2014	Summer 2011 results are 75% achieving level 4 including English and maths, placing Oxfordshire in the 2 <sup>nd</sup> quartile nationally. We recognise that improvement is needed and have developed a strategic plan for education that aims to address performance at all key stages. The plan was released for consultation on 15/11/2011.
	Achieve top quartile performance nationally for 5 GCSEs A*C (inc maths and English) by 2014	GCSE including English and maths result in 2011 was 56.8%, placing Oxfordshire in the third quartile nationally. We recognise that improvement is needed and have developed a strategic plan for education that aims to address performance at all key stages. The plan was released for consultation on 15/11/2011.

Priorities for	How we will measure our	Q2 progress/performance	
action	Success Complete review of schools funding by March 2012	On target to complete review. Proposals have been released to governing bodies for consultation.	
Infrastructure development	Prepare an Infrastructure Plan by April 2012 (subject to agreement by relevant partners), and reflect investment priorities within the county council's Capital Programme and the investment programmes of national agencies	Work on infrastructure framework is being taken forward through Spatial Planning and Infrastructure Partnership and engagement with key agencies.	
	Deliver the Corporate Asset Strategy targets (and implement the priority programmes from 2011/12 onwards)	Opportunities identified through Property led Locality Reviews are being taken forward as part of asset rationalisation programme.	
Tackle transportation priorities	Implement priority programmes as set out in the Local Transport Plan 3	Progress against the annual plan is on track. Additional schemes funded from DfT have been accommodated within the programme to mitigate the damage caused by the severe winter and enable the carriageway network condition to be maintained as forecast.	
	Establish the Area Stewardship Maintenance Fund and its operating framework by July 2011	Meetings for elected members have now been completed for each locality. A total of £1.5 million has been allocated through the Area Stewardship Fund for 2011/12 and 2012/13. Identification and scheduling of local projects is now underway.	
Broadband	Target for increasing access to high speed broadband by 2015 to be confirmed during 2011/12	Oxfordshire Digital Strategy is being developed in discussion with stakeholder representatives; wider engagement on draft is planned for early 2012.	
Healthy and thriving communities			
Supporting and developing the Big Society in	Agree and implement strategic framework by June 2011	Achieved– Oxfordshire's Big Society framework is available on our website.	

Priorities for action	How we will measure our success	Q2 progress/performance
Oxfordshire	Establish Big Society Fund by April 2011	Achieved
Closer to Communities	Build on locality events already held, in conjunction with local Members, in our six priority areas and develop proposals for remaining localities by June 2011.	Whilst we continue to be committed to the Closer to Communities strategy and are focused on delivery in the six priority areas, limited resources means that our approach in other areas is of a lower priority and is not being progressed at this time.
Break the cycle of deprivation	Continue to deliver the Family Intervention Programme and report on outcomes by March 2012	All existing Family Intervention Programme cases have been successfully transferred in to the Early Intervention Service. The City of Oxford and Banbury are being targeted through the work of the Banbury, Littlemore and East Oxford hubs and outcomes being tracked.
Focus on prevention	Agree and implement new 2011/12 targets building on	On track
in social care	Transforming Adult Social Care programme and Children and Young People's Plan Year 2 objectives	Targets for Transforming Adult Social Care have been agreed and are being implemented. These are being monitored by the Local Involvement Network.
		The Children and Young People's Plan is being implemented. The plan has been monitored by the Oxfordshire Children and Young People's Trust but decisions as to future monitoring arrangements have yet to be confirmed given the Trust's replacement by the Children and Young People's Board of the new Health & Wellbeing Board.
	Provide personal budgets for everyone receiving long-term care in their own home to arrange or	Currently 45% of people eligible for personal budgets in the community are receiving them. Progress is being monitored through reports on

Priorities for action	How we will measure our success	Q2 progress/performance
	purchase their own care and support by April 2012	a monthly basis.
		Latest published Department of Health statistics show that the proportion of council adult social care clients on personal budgets in Oxfordshire (29.5%) is higher than the national average (28.9%) and the South East (excluding London) average (24.7%).
		The council is committed to transferring all relevant service users across to personal budgets.
	Significantly reduce the number of people awaiting onward care from a hospital setting to an average of 70 per week or fewer by March 2012	Delayed transfers of care continue to remain significantly above the target (at the week ending 2/10/11 total delays were 164 delays for the week & an average of 133 for the year to date).
		We are currently working closely with key partners to effect changes in performance.
Develop our safeguarding and protection services	Achieve top quartile performance in timeliness of our initial assessments for children compared to statistical and national average each year	The most recent DfE statistical release (provisional) places Oxfordshire within the 2 <sup>nd</sup> quartile for 2010-11. Oxfordshire is above both its statistical neighbours and the national averages with performance figures this current year showing improvement.
		A recent Ofsted assessment of Children's Services identified Oxfordshire County Council as performing well.
	In Q1 it was reported that our focus had shifted from merely increasing the number of alerts, to improving both timely initial responses to adult safeguarding alerts, as well	Performance has improved. Response rates to safeguarding alerts are already above target. Completion times to safeguarding referrals have improved significantly and are forecast to hit the target by the end of the year.

Priorities for	How we will measure our	Q2 progress/performance
action	success as the completion of cases. As a result, our Q2 performance information reports on these new measures of success.	
Respond to demographic change	Implementation of agreed targets and actions by March 2012	On target overall. Two month possible slippage on Bicester extra care housing scheme.
	Deliver local priorities for 2011/12, as agreed through HEARSAY user event in March 2011	On track- priorities monitored through the Local Involvement Network.
	Increase the number of informal carers who are supported by the council with services or information to 18,600 carers (41% of the estimated carers) by April 2012	Due to data protection complications, a new target of 13,200 informal carers by the end of 2011/12 has been set. We estimate that achieving this figure will place us in the top quartile nationwide. We are currently identifying 100 new carers per month– rising to 110 by the end of Q2.
Environment	and Climate Change	
	Energy saving target for the council agreed by March 2012	Budget pressures arising from energy costs identified as part of service and resource planning process: energy strategy to be prepared by late spring 2012.
	Convert 28,000 street lights to part-night lighting by March 2015 (specific in year targets against the programme to be determined)	Reassessment has confirmed that the proposal will not generate the required savings; these will have to be met from elsewhere within the street lighting budget.
	,	Proposed changes to feed-in tariffs will have significant impact on business case for investment in renewable energy: greater emphasis is being given to investment in energy efficiency: to be considered further in

Priorities for action	How we will measure our success	Q2 progress/performance
		preparation of energy strategy.
Waste management	Complete Review of Joint Waste Management Strategy and development of new waste disposal targets by October 2011 (revised in year targets to be confirmed following the review)	Review of Waste Strategy is being undertaken by Oxfordshire Waste Partnership – draft to be considered in January 2012 with consultation in February 2012.
	Have new waste disposal and recycling facilities operational by March 2015	Notice to Proceed issued in November 2011: construction work is to begin this winter: on track to be operational by March 2015.
Protect the Natural Environment	Agree and begin implementing a new Minerals and Waste Framework by March 2012	Consultation concluded at the end of October 2011: on track to have framework agreed by March 2012.
	Begin the implementation of the climate change adaptation action plan by March 2012	On track

#### 4. Risk Management

Risk Registers have been compiled for Quarter 2 2011/12 and officers continue to manage high priority risks, in close consultation with the Audit Working Group with its role around risk management.

## RECOMMENDATION

#### 5. The Cabinet is **RECOMMENDED** to note this report.

Sue Scane – Assistant Chief Executive & Chief Finance Officer

Contact Officer: Alexandra Bailey Corporate Performance and Review Manager

November 2011

# Agenda Item 12

Division(s): N/A

# **CABINET – 20 DECEMBER 2011**

## FORWARD PLAN AND FUTURE BUSINESS

Items identified from the Forward Plan for Forthcoming Decision

**Topic/Decision** 

Portfolio/Ref

## Cabinet, 17 January 2012

• <b>The New Council Plan</b> To sign off the Council Plan 2012/13 in advance of consideration by Council.	Cabinet, 2011/156
Delegated Powers of the Chief Executive - January 2012 To report on a quarterly basis any executive decision taken by the Chief Executive under the specific powers and functions delegated to her under the terms of Part 7.4 of the Council's	Cabinet, 2011/157
<ul> <li>Constitution – Paragraph 1(A)(c)(i). Item not for scrutiny call in.</li> <li>Ridgeway Partnership Merger/Acquisition</li> <li>To approve the progress of the merger/acquisition process to date and agreement to delegate approval of final preferred provider to cabinet member.</li> </ul>	Cabinet, 2011/212
<ul> <li>Amendments Required in Fair Funding Formula for Schools from 1 April 2012</li> <li>To seek approval of the proposed changes to the Fair Funding Formula for Oxfordshire's schools from 1 April 2012.</li> </ul>	Cabinet, 2011/166
<b>Joint Responsibility:</b> Cabinet Members for Children, Education & Families and Schools Improvement.	
<ul> <li>2011/12 Financial Monitoring &amp; Business Strategy Delivery Report - November 2011</li> <li>Monthly financial report on revenue and capital spending against budget allocations, including virements between budget heads.</li> </ul>	Cabinet, 2011/153
<ul> <li>Business Strategy and Service &amp; Resource Planning Report for 2012/13 - 2016/17 - January 2012</li> <li>To provide background and context to the service and resource planning process for 2012/13 – 2016/17.</li> </ul>	Cabinet, 2011/154
<ul> <li>Renewal of Real Time Information (RTI) System Contract</li> <li>To seek approval for RTI contract award, to commence 31 March 2012. Recommendations to be presented to Cabinet following OJEU tender.</li> </ul>	Cabinet, 2011/145
<ul> <li>Rail Strategy for Oxfordshire</li> <li>To seek approval of Strategy for Stakeholder Consultation.</li> </ul>	Cabinet, 2011/206

• **Developer Contributions to Service Infrastructure** Cabinet, To consider a summary of developer contributions secured to 2011/048 County service infrastructure through the planning process for 2010/11 and the amounts negotiated, received and spent throughout the year.

 Oxfordshire Minerals and Waste Plan: Minerals and Cabinet, Waste Core Strategy Proposed Submission 2011/190 Document

To recommend Council to agree the Minerals and Waste Core Strategy Proposed Submission Document for publication for comment and submission to the Secretary of State for examination.

 Oxfordshire Museums Strategy
 Cabinet, To approve the Oxfordshire Museums Strategy as devised by 2011/195
 Oxford University, Oxfordshire County Council, Oxford City
 Council and Cherwell District Council to create a shared vision
 for the future of Oxfordshire's museum collections.

## Cabinet Member for Growth & Infrastructure, 4 January 2012

•	Cabinet Member for Growth &
sider the Minerals and Waste Annual Monitoring Report publication and submission to the Secretary of State.	Infrastructure, 2011/132

## Cabinet Member for Police & Policy Coordination, 17 January 2012

 Big Society Active Communities Grants - November 2011
 To consider applications received before 30 November 2011.
 Coordination, 2011/196

## Cabinet Member for Transport, 5 January 2012

Dial-a-Ride Provision in Oxfordshire
 Cabinet Member
 To report the outcome of the tender process to reach a decision as to who will replace the current dial-a-ride services.
 Yarnton - Rutten Lane Zebra Crossing
 Cabinet Member
 Cossing and seek approval to proceed to detailed design and 2011/189
 Subsequent construction.